

CER Monetization Program

Update on Carbon Markets

September 15, 2010



Agenda

- CER Price Levels
- Regulatory Developments
- CER Monetization Program



CER Price Levels Two Year Daily Prices

CER BlueNext Spot Price

August 2008 to August 2010

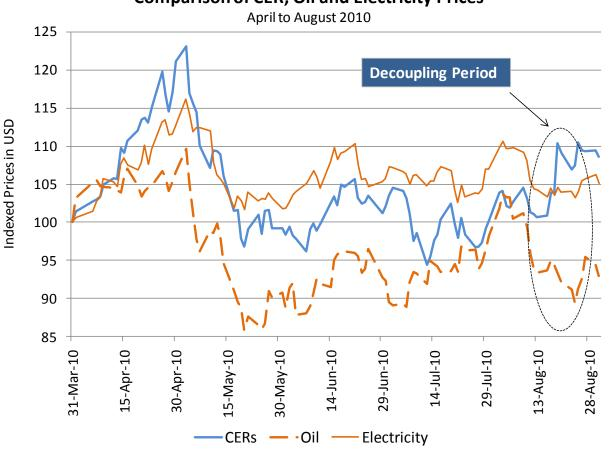


For 18 months, CER prices have remained in a trading range of approximately €11 to €15 per ton.



CER Price Levelsvs. Electricity and Oil Prices

Comparison of CER, Oil and Electricity Prices



For the past several months, CER prices have been driven by external factors, such as electricity and oil prices.

In August, decoupled from external factors due to HFC 23 Issue.

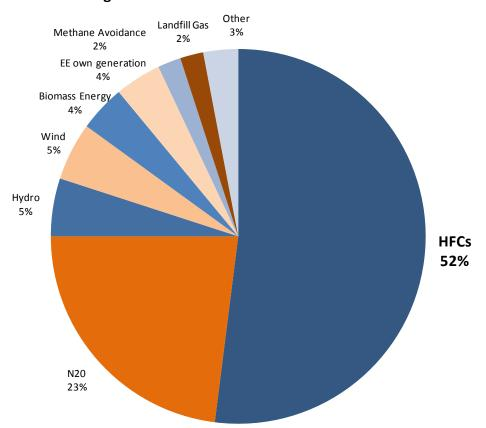
Source: Bloomberg



CER Price Levels

HFC - 23 Issue

CERs Issued - as of August 2010



By-product of HCFC-22 manufacture.

CERs awarded for destruction.

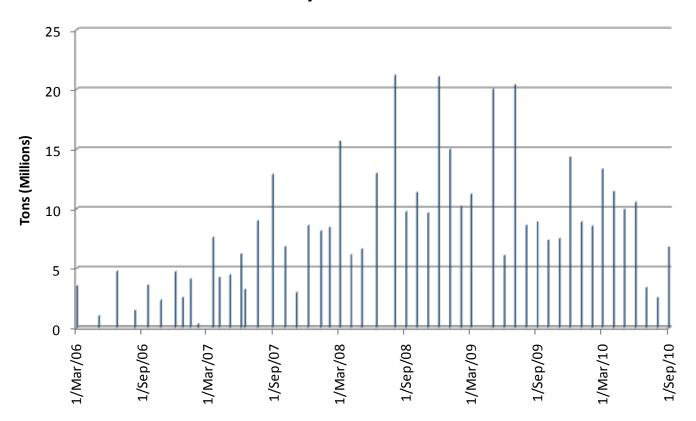
Concern production artificially increased to earn credits.

Since August, 8 projects investigated by CDM – totaling 13.6 million tons.



CER Price Levels CER Supply

Monthly CER Issuance



CER issuance has gradually declined from peak levels of late 2008 to early 2009.

Source: UNEP Risoe



Agenda

- CER Price Levels
- Regulatory Developments
- CER Monetization Program



Regulatory Developments European Union

Plans to present proposal prior to Cancun.

- Raising target from 20% to 30% under 1990 level in Post-2012 period.
 - Fear of "Carbon Leakage"
- Status of industrial gas projects.
 - HFC-23 and others.
- Status of CERs from non-Least Developed Countries.
 - Will depend on international agreement lacking that, bilateral agreements.

Regulatory Developments UN List of LDCs

Africa (33)

Angola Benin

Burkina Faso

Burundi

Central African Republic

Chad Comoros

Democratic Republic of the Congo

Djibouti

Equatorial Guinea

Eritrea Ethiopia Gambia Guinea

Guinea-Bissau

Lesotho Liberia Africa (cont)

Madagascar

Malawi Mali

Mauritania

Mozambique

Niger Rwanda

Sao Tome and Principe

Senegal Sierra Leone

Somalia Sudan Togo

Uganda

United Republic of Tanzania

Zambia

Caribbean (1)

Haiti

Asia (10)

Afghanistan Bangladesh

Bhutan

Cambodia

Lao People's Democratic Republic

Maldives Myanmar Nepal

Timor-Leste

Yemen

Pacific (5)

Kiribati

Samoa

Solomon Islands

Tuvalu

Vanuatu



Regulatory Developments United States

Progress in U.S. stalled.

- Senate Majority Leader said no Cap & Trade Bill this year.
 - > May introduce another energy bill, but will not have US emissions.
 - > Lack of support from Republicans and certain Democrats.
- Environmental Protections Agency Regulation vs. Legislation.
 - First carbon regulation autos must average 35.5 miles per gallon by 2016.
- > Tea Party protested RGGI auction.

Source: RGGI



Agenda

- CER Price Levels
- Regulatory Developments
- CER Monetization Program



CER Monetization Program Sale Record as of September 10, 2010

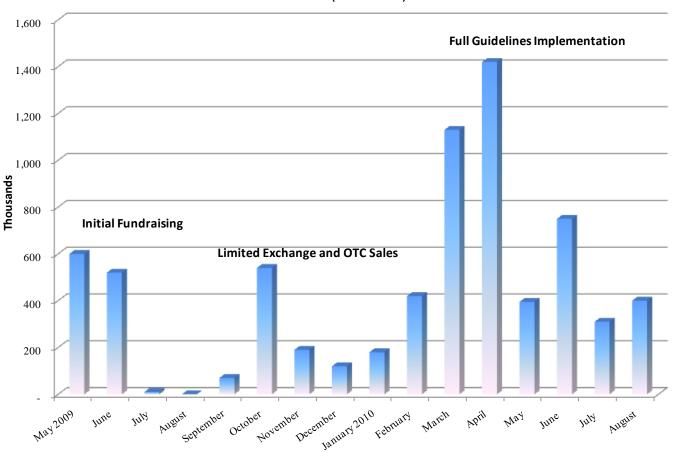
- > 7,355,000 CER Tons Sold
- > €92.5 million raised (\$125 million)
- > 222 transactions on BlueNext Carbon Exchange
- > 10 over-the-counter sales with 7 dealers
 - > Barclays
 - > Merrill Lynch
 - Deutsche Bank
 - Morgan Stanley
 - Orbeo (Soc Gen)
 - Credit Agricole
 - Credit Suisse



CER Monetization Program Monthly Sales

Adaptation Fund CERs Sold

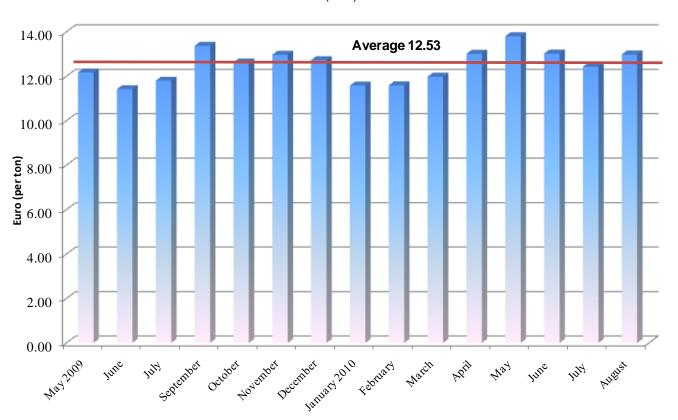
Tons (thousands)





CER Monetization Program Monthly Average Price

Monthly Average Price for CERs Sold (EUR)

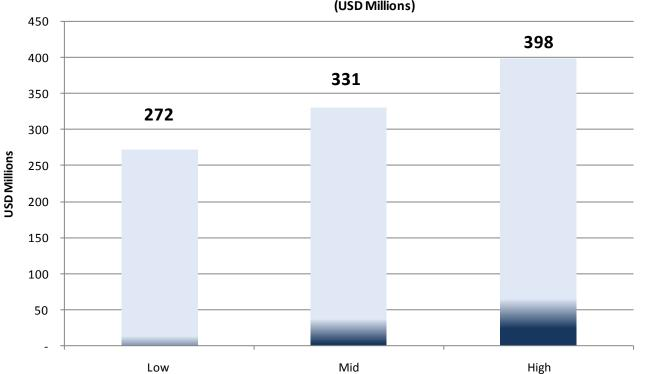




CER Monetization Program

Potential Resources

Potential Resources from Monetization until end-2012* (USD Millions)



Estimate almost unchanged from previous \$330 million.

Positive: UNEP forecast higher – 1.001 billion vs. 975 million tons; higher CER prices.

Negative: weaker euro.

^{*}Excludes donations, interest income and expenses.