ADAPTATION FUND TRUST FUND Update on Status of Resources and CER Monetization Program

September 2011

Prepared by the World Bank as Interim Trustee of the Adaptation Fund





- 1. Status of Resources
- 2. CER Monetization
 - CER Price Levels
 - CER Monetization Program



Status of Resources August 31, 2011 (US\$ millions)

Cumulative Receipts (1)	<u>252.44</u>
 Cash receipts from CER sales proceeds Cash receipts from Donors and Other Sources Investment Income 	165.50 85.82 1.11
Cumulative Disbursements (2)	<u>25.46</u>
 Projects and Programs Administrative Budgets 	12.40 13.06
Funds Held in Trust (3) = (1) – (2)	<u>226.98</u>

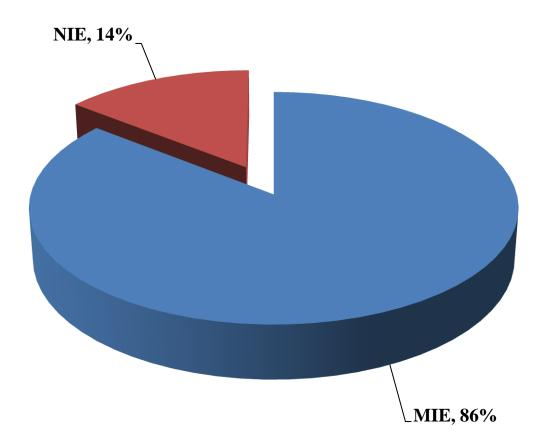
Schedule of Funds Available

August 31, 2011 (US\$ millions)

Funds Held in Trust (3)	<u>226.98</u>
Operational Reserve (4)	<u>3.00</u>
Amounts Committed, Not Disbursed (5)	<u>49.89</u>
Funds Available (6) = $(3) - (4) - (5)$	<u>174.09</u>

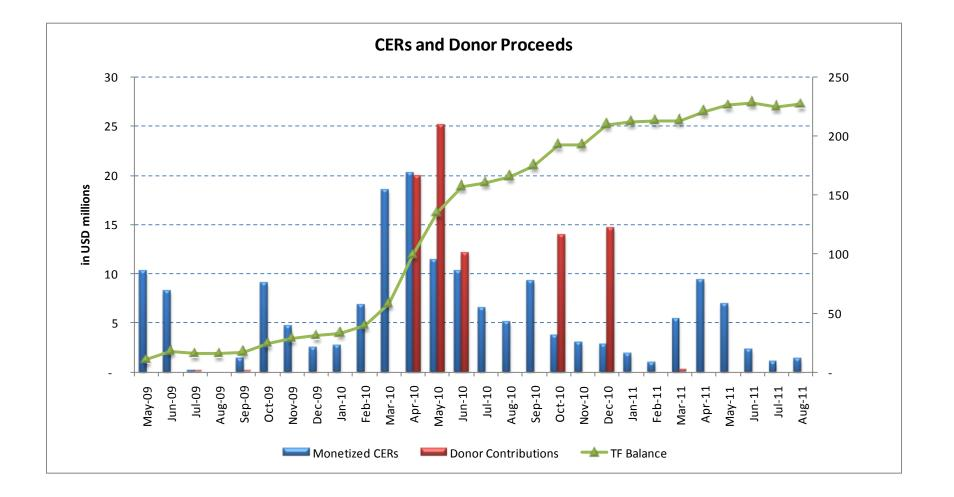


Total Programs/Projects Approved to date by NIE and MIE



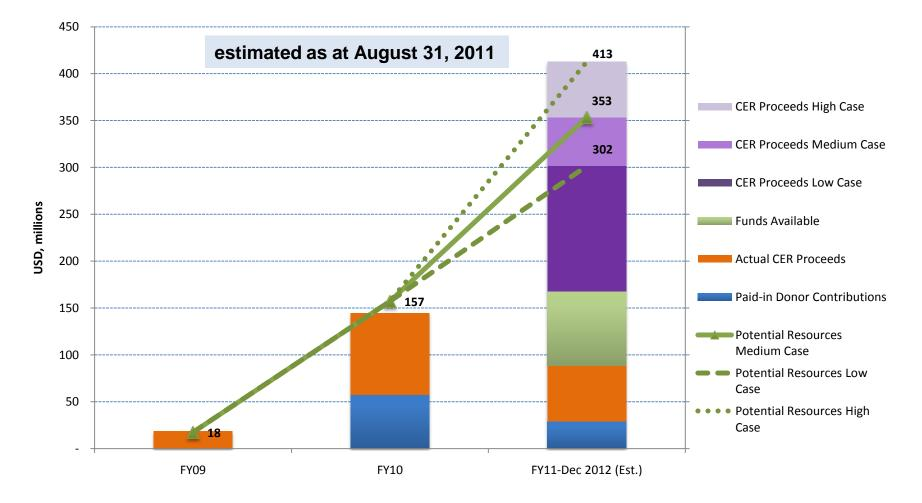


Status of Resources





Potential Resources for the AF to end-2012



Adaptation Fund Trustee



- 2. CER Monetization
 - CER Price Levels



CER Price Levels Long-Term Daily Prices



Euro (perton)

The World Bank

CER Price Levels Internal Factors

European Union Support

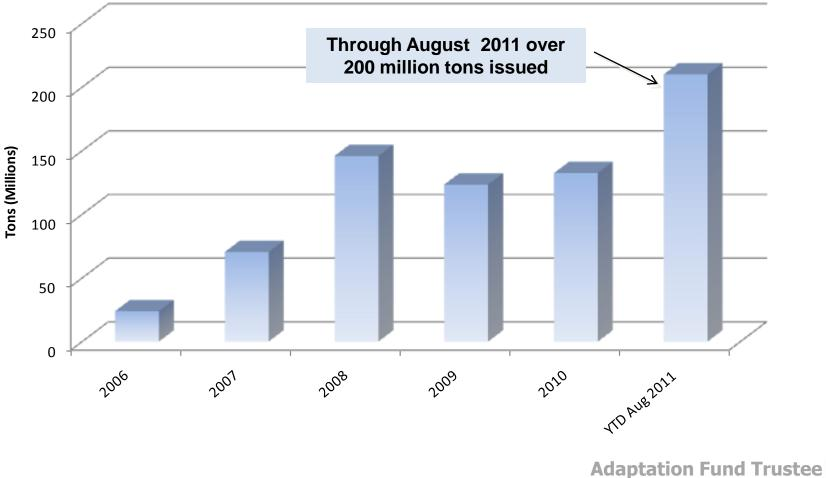
- Energy Efficiency Directive Improve energy efficiency by 20% by 2020
 - Question if EU is still committed to carbon trading

Increased Volume

- European Union Credits from Phase III being auctioned in 2011 - 12
 - > 300 million new entrants reserve
 - 120 million for utilities hedging forward
- New CER volume continues at record pace



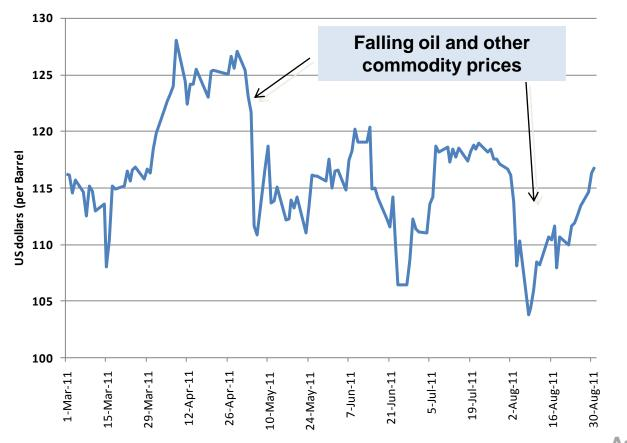
CER Price Levels CER Annual Issuance Levels



The World Bank

CER Price Levels External Factors

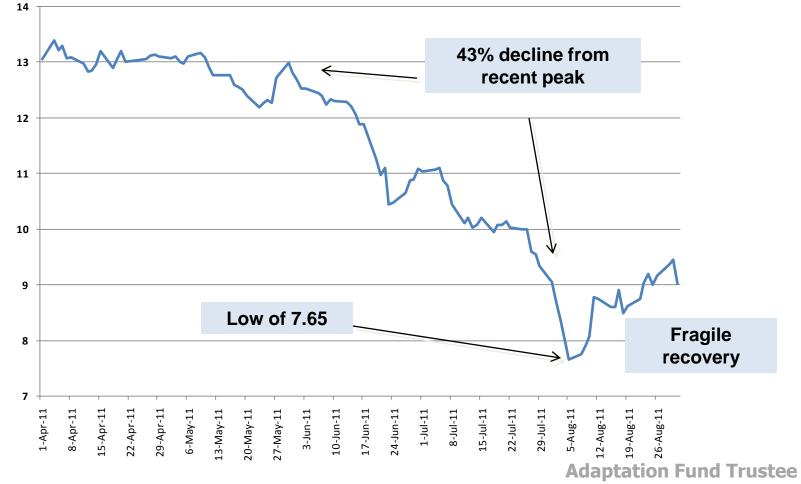
Brent Crude Oil Price



- European debt crisis
- U.S. debt ceiling impasse
- Fear of doubledip world recession



CER Price Levels Short-term Daily Prices



Euro (per ton)

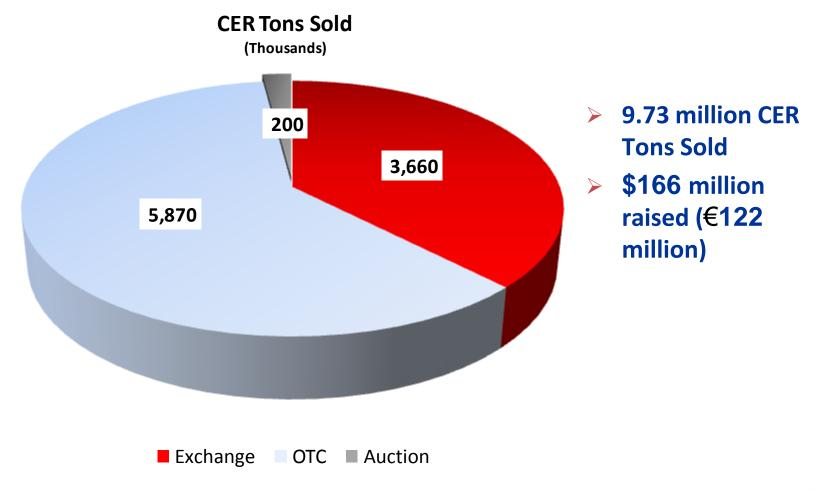
The World Bank



- 2. CER Monetization
 - CER Monetization Program

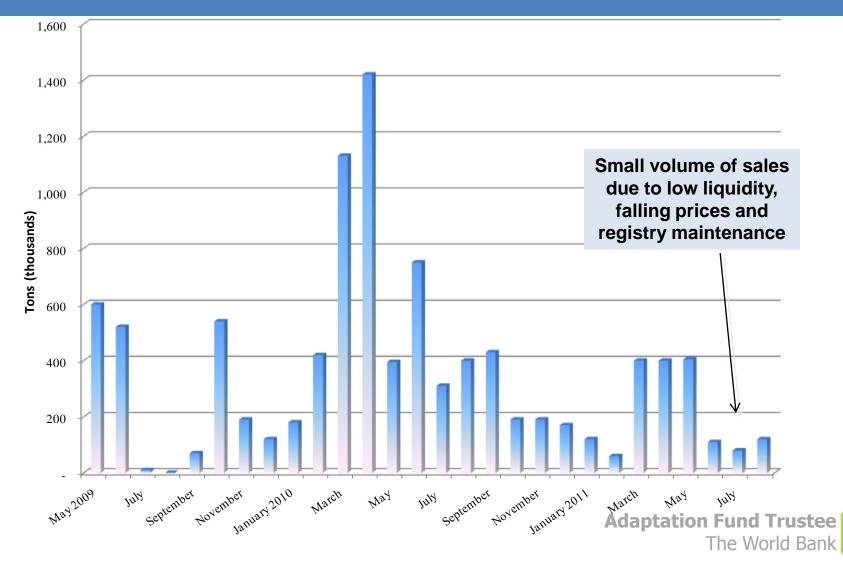


CER Monetization Program Sale Record as of August 31, 2011

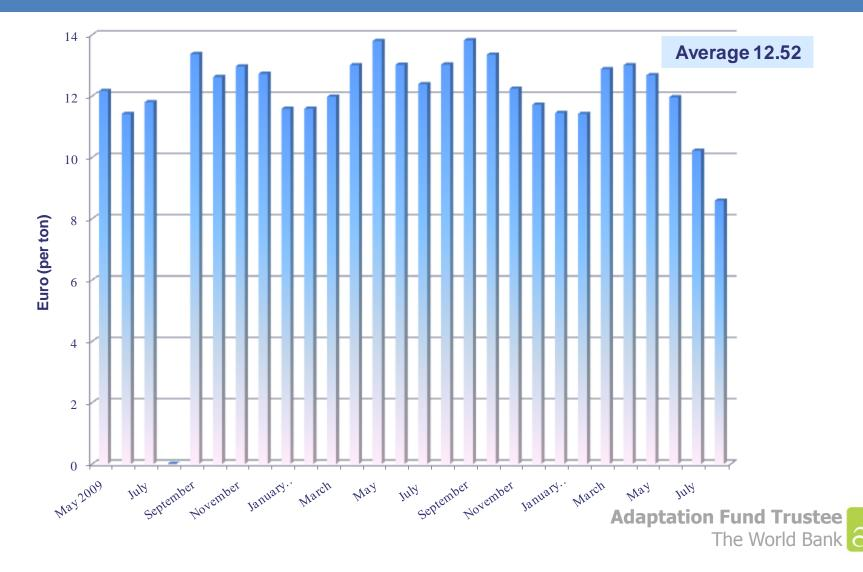




CER Monetization Program Monthly Sales by Tonnage



CER Monetization Program Monthly Average Price



CER Monetization Program Adaptation Fund Inventory

