

# ADAPTATION FUND BOARD SECRETARIAT TECHNICAL REVIEW OF PROJECT/PROGRAMME PROPOSAL

PROJECT/PROGRAMME CATEGORY: Full Proposal

Country/Region: Georgia

Project Title: Dairy Modernization and Market Access: Adaptation Component (DiMMAdapt)

Thematic Focal Area: Agriculture

Implementing Entity: International Fund for Agricultural Development (IFAD)

AF Project ID: GEO/MIE/Agric/2019/1

IE Project ID: Requested Financing from Adaptation Fund (US Dollars): **4,644,794** 

Reviewer and contact person: Cristina Dengel Co-reviewer(s): John D. Sottong, Dirk Lamberts

IE Contact Person:

Review Criteria	Questions	Comments Feb 13 2019	IFAD responses 5 August 2019
Country	1. Is the country party to the Kyoto Protocol?  2. Is the country a developing country particularly vulnerable to the adverse effects of climate change?	Yes. Georgia's historical climate trend has been one of longer dry periods and more intense rainfall leading to increased pasture vulnerability through increased flooding, soil erosion, mudslides and landslides that have adversely impacted the pastoral ecosystem services which the rural poor, including women, youth and the landless poor depend on for their livelihoods. The 3 regions targeted by the project are already subject to change risks in the form of frequent seasonal and yearly droughts, heat waves, rainfall storms and associated land degradation.	

Review Criteria	Questions	Comments Feb 13 2019	IFAD responses 5 August 2019
Criteria	1. Has the designated government authority for the Adaptation Fund endorsed the project/program me?  2. Does the length of the proposal	Yes. Endorsement letter from Designated Authority dated Sep 7, 2018 attached on pg. 49  Yes.	
Project Eligibility	amount to no more than Fifty pages for the project/program me concept, including its annexes; or One hundred pages for the fully-developed project document, and one hundred pages for its annexes?		
	3. Does the project / programme support concrete adaptation actions to assist the country in addressing adaptive capacity to the adverse effects of climate change and build in climate resilience?	Sufficiently addressed (5 February 2019)	

Review	Questions	Comments Feb 13 2019	IFAD responses 5 August 2019
Criteria	4. Does the project / programme provide economic, social and environmental benefits, particularly to vulnerable communities, including gender considerations, while avoiding or mitigating negative impacts, in compliance with the Environmental and Social Policy and Gender Policy of the Fund?	CR2 Insufficiently addressed (5 February 2019)  The revised proposal provides some additional clarification (para 32- 34 on pg. 68 and 69) on avoiding additional emissions related to the program of gradual replacement of dairy cows with better breeds through artificial insemination. Furthermore, it mentions that through the project's ESMP, the response is that all the cows under this project will be tracked under the new Livestock Identification and Traceability System (LITS) which will be monitored through the ESMP and integrated into the combined M&E framework and measures have been added to the Mid-Term Review (MTR) and the completion survey in paragraphs 118 and 120 to include monitoring of cattle numbers through the LITS programme.  In addition to the retirement of old non-commercial farms, the increased productivity of better breeds, the reduction of her sizes, improved milk processing technology, the tracking of the cows through the LITS on GHG reduction is impact of quality feed. To this end the proposal has presented research in para 34 page 69 showing that the provision of year-round quality pastoral land as fodder is a recognized climate-smart means of dairy production.  However, the monitoring of heads of cattle through the LITS, seems to be rather inconsequential since no management response is available. Additional information need to be included on the measures to be put in place put by the IE should the number of cattle rise?	CR1: GHG offsetting and management response should the number of cattle rise.  IFAD appreciates the AF's position that the previously proposed LITS mechanism does not provide sufficient guarantees in the event cattle numbers may increase as a result of the DiMMA project, and consequently this has been removed.  Management measures have been integrated into DiMMA and DiMMAdapt to record and monitor cattle numbers and to offset any rise in GHG emissions. The proposed measures will result in a cattle registry that will be verified and will result in independently calculated GHG emissions and a management system to offset any increases. This has been explained in detail under ESP 11 in the ESMP (annex 3), section IV of the ESMP and under output 1.2.2.  In summary, cattle numbers will be recorded by the Agriculture Projects Management Agency (APMA) that is an arm of the Ministry of Environmental Protection and Agriculture (MEPA) and is responsible for supporting DiMMA Artificial Insemination investments with cheap credit for farmers. The APMA will register and monitor declared pasture herd numbers and will report to the PMU on a quarterly basis.  DiMMA is further supported by the Food and Safety Agency (FSA) which is also under MEPA and is responsible for registering and labelling of livestock. As part of DiMMA the FSA will regularly visit all dairy farms and it will be the role of the FSA to register cattle numbers and function as a verification measure. The FSA will also report to the PMU on a quarterly basis. The PMU will ensure both the numbers reported by the APMA as well as the FSA match.  The project will also apply the lessons learned from the experience of the IFAD/GEF Community-Based Integrated Natural Resources Management Project (CBINReMP) project in Ethiopia that monitored carbon sequestration. Consequently, DiMMAdapt will calculate GHG emissions measure, monitor and model software programme.  PUAs found to have increased cattle numbers will be required to demonstrate offsetting has taken place through

Review	Questions	Comments Feb 13 2019	IFAD responses 5 August 2019
Criteria	4400110110		n 7.5 respenses o 7.4 guet 2016
		According to Georgia's Third National Communication, approximately 40% of Agricultural emissions comes from dairy cattle. While the project document does address the potential of GHG emissions increasing (due to introduction of new cattle breeds), it remains unclear how the justification for avoiding these emissions was determined, the scope of the increase, and what credible measures are in place to avoid such an increase in GHG emissions.  CR1: Please elaborate more on a management response should the	
	5. Is the project / programme cost effective?	heads of cattle rise?  CR3: Sufficiently addressed The revised proposal provides sufficient details on the cost-effectiveness of the project by presenting the business-as-usual versus the AF additionality scenarios, including quantitative indicators (para 77, tables 5 and 6 on pgs. 28-30). Additionally, a table showing the management costs covered by the IFAD loan but serving both DIMMA and the current project is also presented, bringing additional cost-effectiveness to the Adaptation Fund (table 5 on pg. 28-30).	

Review	Questions	Comments Feb 13 2019	IFAD responses 5 August 2019
Criteria	6. Is the project / programme consistent with national or subnational sustainable development strategies, national or subnational development plans, poverty reduction strategies, national communications and adaptation programs of action and other relevant instruments?	Yes. The project is a result of a thorough national assessment of the climate change adaptation needs and recommended course of action, presented in Georgia's 2017 Climate Change National Adaptation Plan (CCNAP). Georgia has also ratified several conventions into national policies and action plans to which the project is aligned in order to build climate change adaptation and resilience into the dairy value chain (e.g. UNFCCC, National Biodiversity Strategy and Action Plan II (NBSAP II) 2014-2020, Agricultural Development Strategy (ADS) 2017-2020).  In addition, the project will respect and adhere to the following national laws and codes of the GoG: Law on Food Safety, Veterinary and Plant Protection (No. 2285 of 17 April 2014), Law on Water (No. 494 25 March 2013), Law on Environmental Impact Permits (No. 5602 01 January 2008), Code of Good Agricultural Practices CGAP (GoG 2007), Law on Agricultural Land Ownership (No. 389 14 June 2000), Forest Code (22 June 1999), and the Law on Environmental Protection (10 December 1996).	

Review Criteria	Questions	Comments Feb 13 2019	IFAD responses 5 August 2019	
	7. Does the project / programme meet the relevant national standards, where applicable, in compliance with the Environmental and Social Policy of the Fund??			
	8. Is there duplication of project / programme with other funding sources?	No		

Review Criteria	Questions	Comments Feb 13 2019	IFAD responses 5 August 2019
	9. Does the project / programme have a learning and knowledge management component to capture and feedback lessons?	CR4: Sufficiently addressed The revised proposal provides details on the knowledge management component through the inclusion of awareness raising leaflets and visual learning materials for pasture management demonstrations, silage production demonstrations and manure composting demonstrations as part of component 1 (table 14, pg. 51). As the implementing modality is through the PMU which in turn is part of MEPA, it helps facilitate transfer of CCA, and Gender knowledge that is generated and disseminated by the project DIMMAdapt to the national implementing entities. Additionally, the M&E officer will also oversee the completion of the impact assessment of DiMMAdapt at the end of the project cycle that inter alia will also collect stories, lessons learned and best practices for upscaling.	

Review Criteria	Questions	Comments Feb 13 2019	IFAD responses 5 August 2019
Onteria	10. Has a consultative process taken place, and has it involved all key stakeholders, and vulnerable groups, including gender considerations in compliance with the Environmental and Social Policy and Gender Policy of the Fund?	CR5: Sufficiently addressed The revised proposal includes a list with women's groups and groups that deal with women affairs which were consulted by IFAD during project design (Annex 2)	
	11. Is the requested financing justified on the basis of full cost of adaptation reasoning?	Yes	
	12. Is the project / program aligned with AF's results framework?	Yes	
	13. Has the sustainability of the project/program me outcomes been taken into account when designing the project?	Yes. Measures to ensure sustainability across the components are mentioned on pages 34-35.	

Review	Questions	Comments Feb 13 2019	IFAD responses 5 August 2019
Criteria			
	14. Does the project / programme provide an overview of environmental and social impacts / risks identified, in compliance with the Environmental and Social Policy and Gender Policy of the Fund?	CR7: Not adequately addressed. Substantively, ESP compliance is not comprehensive.  CAR1: Please demonstrate compliance of the project with the Adaptation Fund ESP and Gender Policy.	IFAD has revised ESP compliance in accordance with the ESP and Gender policy. This has been elaborated under the ESMP in annex 3.
Resource Availability	Is the requested project / programme funding within the cap of the country?	Yes	
	2. Is the Implementing Entity Management Fee at or below 8.5 per cent of the total project/program me budget before the fee?	Yes	
	3. Are the Project/Program me Execution Costs at or below 9.5 per cent of the total project/program me budget (including the	Yes	

Review Criteria	Questions	Comments Feb 13 2019	IFAD responses 5 August 2019
Eligibility of IE	fee)?  4. Is the project/program me submitted through an eligible Implementing Entity that has been accredited by the Board?	Yes. The project is submitted through a multilateral implementing entity accredited by the AF (IFAD)	

Review Criteria	Questions	Comments Feb 13 2019	IFAD responses 5 August 2019
Implementation Arrangements	1. Is there adequate arrangement for project / programme management, in compliance with the Gender Policy of the Fund?	CR8: Partially addressed The revised proposal offered more details on the existence of a gender Focal Point (covered by the IFAD DIMMA project) within the executing entity (MEPA) who will ensure gender aspects are reflected in monitoring and evaluation principles ensuring gender disaggregated data and knowledge is being generated (more information in para 104, page 42). Gender awareness raising will also be included in the learning materials that will be produced and distributed widely as part of the demonstrations and DiMMA stakeholder platforms (included under para 87 page 35 under the Learning and Knowledge Management). The project could elaborate on the ways it would benefit from IFAD's lessons learned exercise on its previous project in Georgia by elaborating further on the improved targeting strategy it plans to adopt with regards to gender equity and women's empowerment.	CR8: The targeting strategy has been revised under section I-A elaborating on the assessment made by IFAD's Independent Office of Evaluation (IOE) and how the recommendations have been integrated into DiMMA and DiMMAdapt.
	2. Are there measures for financial and project/program me risk management?	Yes, mentioned on page 36-37	

Review	Questions	Comments Feb 13 2019	IFAD responses 5 August 2019
Criteria			
	3. Are there measures in place for the management of for environmental and social risks, in line with the Environmental and Social Policy and Gender Policy of the Fund?	The information provided in Annex 3 "DiMMAdapt Environmental and Social Management Plan" does not allow distinction between risks associated with the AF funded activities and others. In addition, the same applies to proposed management and mitigation measures.  The proposal contains USPs. The Environmental and Social Management Plan does not have clear provisions for the identification of the associated ESP risks, nor for the assessment of impacts and management or mitigation of identified risks and impacts.  The SECAP information presented in Annex 4 is per se not relevant to the application. Compliance with the IE ESMF is recommended but compliance with the AF ESP and gender Policy are funding eligibility requirements. The latter is not demonstrated.  CAR2: Please include measures for the management of environmental and social risks in line with AF ESP and Gender Policy.	The Environmental and Social Risk Assessment has been revised in alignment with the AF ESP and Gender Policy and presented in the EMP in Annex 3; it addresses the Environmental and Social Risks, and proposes management measures to address these risks.
	4. Is a budget on the Implementing Entity Management Fee use included?	Yes	
	5. Is an explanation and a breakdown of the execution costs included?	Yes	

Review	Questions	Comments Feb 13 2019	IFAD responses 5 August 2019
Criteria			
	6. Is a detailed budget including budget notes included?	Yes	
	7. Are arrangements for monitoring and evaluation clearly defined, including budgeted M&E plans and sex- disaggregated data, targets and indicators, in compliance with the Gender Policy of the Fund?	Yes	
	8. Does the M&E Framework include a break- down of how implementing entity IE fees will be utilized in the supervision of the M&E function?	Yes	

Review Criteria	Questions	Comments Feb 13 2019	IFAD responses 5 August 2019
Criteria	9. Does the project/program me's results framework align with the AF's results framework? Does it include at least one core outcome indicator from the Fund's results framework?	Yes	
	10. Is a disbursement schedule with time-bound milestones included?	Yes	

## Technical Summary

The objective of the project is to enhance the resilience to climate change of vulnerable dairy producers through the creation of an enabling environment developed through training and capacity building, implementation of a pasture management plan and introduction of climate-smart technology demonstrations and alternative livelihood diversification.

The initial review finds that while the planned activities are described relatively clearly, further details should be considered.

The following comments should be addressed:

CR1: Please clarify how these points are being taken into consideration in the project proposal

- Expanding the positive impacts and results of this project to other areas of the country with potential upscaling of successful interventions to other areas:
- Consider the sustainability of outcomes as well as scalability and replicability aspects.

CR2: Please elaborate more on the justification for avoiding these emissions and the credible measures in place to avoid such emissions.

**CR3**: Please use quantitative or qualitative indicators to measure cost-effectiveness and put the two scenarios (business as usual versus if the project activities are implemented) including their quantitative results in a table for comparison.

CR4: Please include more details on how these lessons will be captured and disseminated

	CR 5: Please elaborate more on consultations with project beneficiaries, particularly women's groups.  CR6: Please complete the table in section II.K of the project application template.  CR7: Please demonstrate that ESP compliance is comprehensive.  CR8: Please clarify in the project document, if there are measures in place for the integration of gender considerations in project/program implementation.
	The final technical review finds that while some clarification requests (CRs) have been addressed sufficiently, additional corrective action requests (CARs) and clarification requests (CRs) are needed, as follows:
	CR1: Please elaborate more on a management response should the heads of cattle rise CAR1: Please demonstrate compliance of the project with the Adaptation Fund ESP and Gender Policy. For more guidance, kindly refer to the Guidance document on compliance attached above. CAR2: Please include measures for the management of environmental and social risks in line with AF ESP and Gender Policy.
Date:	February 13, 2019



## REQUEST FOR PROJECT FUNDING FROM THE ADAPTATION FUND

The annexed form should be completed and transmitted to the Adaptation Fund Board Secretariat by email or fax.

Please type in the responses using the template provided. The instructions attached to the form provide guidance to filling out the template.

Please note that a project/programme must be fully prepared (i.e., fully appraised for feasibility) when the request is submitted. The final project/programme document resulting from the appraisal process should be attached to this request for funding.

Complete documentation should be sent to:

The Adaptation Fund Board Secretariat 1818 H Street NW MSN P4-400 Washington, D.C., 20433 U.S.A

Fax: +1 (202) 522-3240/5

Email: afbsec@adaptation-fund.org



## PROJECT PROPOSAL TO THE ADAPTATION FUND

PROJECT CATEFORY: REGULAR COUNTRY: GEORGIA

TITLE OF PROJECT: Dairy Modernization and Market Access: Adaptation

Component (DiMMAdapt)

TYPE OF IMPLEMENTING MULTILATERAL IMPLEMENTING ENTITY (MIE)

**ENTITY:** 

IMPLEMENTING ENTITY: INTERNATIONAL FUND FOR AGRICULTRUAL

**DEVELOPMENT (IFAD)** 

EXECUTING ENTITY: MINISTRY OF ENVIRONMENTAL PROTECTION AND

USD 4,644,794

AGRICULTURE (MEPA)

**AMOUNT OF FINANCING** 

**REQUESTED:** 

MAIN PARTNER: MINISTRY OF FINANCE (MOF)

## **Table of Contents**

		Currency Equivalents	V
		Weights and Measures	
		Abbreviations and Acronyms	vi
P	ART	I: PROJECT INFORMATION	1
,	A.	Project Background and Context	1
		Geography and Climate	
		Socio-Economic Context	
		Policy, Governance and Institutional Issues	
		Development Context	
		Environmental and Natural Resource Management	
		Climate change  Project Area and Targeting Strategy	
ı	В.	Project Objectives	
	C.	Project Components and Financing	
		II PROJECT JUSTIFICATION	
	Α.	Project Components	
	B.	Project Benefits	
	C.	Cost Effectiveness	
	D.	Strategic Alignment	
	Ε.	Standards	
	F.	Duplication	
	G.	Learning and Knowledge Management	
-	H.	Consultative Process	
	l.	Justification for Funding	
	J.	Project Sustainability	
!	<mark>K.</mark>	Environmental and Social Impact Risks	
ı	L.	Grievance and redress mechanism	
P	ART	III IMPLEMENTATION ARRANGEMENTS	
/	A.	Implementation Arrangements	. 37
I	B.	Financial Risk Management	. 38
(	C.	Environmental and Social Risk Management	. 39
I	D.	Monitoring and Evaluation	. 40
-	E.	Results Framework	. 43
	F.	Alignment with Adaptation Fund	
	G.	Project Budget	
I	H.	Disbursement Schedule	. 49
P	ART	IV: ENDORSEMENT	. 50
,	Anne	x 1 Letter of Endorsement by the Government	. 51
/	Anne	x 2 List of Persons Met	. 52
,	<mark>Anne</mark>	x 3 Environmental and Social Management Plan.	. 57
,	<mark>Anne</mark>	x 4 IFAD/GEF AMMAR Windbreak Summary	. 84
		x 5 EX-ACT Carbon Models	
,	<u>Anne</u>	x 6 List of Climate Change Risk Management Options	. 87
,	<b>Anne</b>	x 7 Gender Sensitive Design Checklist	. 89

List of Figures	
Figure 1 Project Regions	1
Figure 2 Land use in Georgia in 2015.	3
Figure 3 Quantitative chart of the Georgian value chain (quantities in Eql)	4
Figure 4 IPCC data CMIP5 multi-model	g
Figure 5 Number of heavy rainfall events (>50mm/day) in Georgia 1981-2016	10
Figure 6 Snow cover in Georgia for the period 2000-2016.	10
Figure 7 Significant change in annual rainfall 1981-2017 in pastoral areas	11
Figure 8 Diagram of locations visited by IFAD and AF design team	29
Figure 9 IFAD/GEF AMMAR project results leaflet	84
Figure 10 Carbon Scenario 1 no cattle	85
Figure 11 Carbon Scenario 2 1000 cattle	86
Figure 12 Table showing value chain climate risk management options for project sta	<mark>aff.</mark> 87
List of Tables	
Table 1 Distribution of Average Monthly Incomes per Household (GEL)	
Table 2 Climate Change impacts in Georgia	
Table 3 Project Components and Financing	
Table 4 Dates of the following milestones for the proposed project	
Table 5 Table showing cost savings for fixed costs	
Table 6 Table measuring cost-effectiveness through business as usual vs AF addition	-
Table 7 Comparative and synergies table with other projects and partners	
Table 8: Table showing the baseline and alternative project benefits	
Table 9 Main potential risks to programme success and mitigation strategies	
Table 10 Breakdown of M&E fee utilisation.	
Table 11 Results Framework	
Table 12 Project alignment with Adaptation Fund results framework	
Table 13 Detailed project budget per activity	
Table 14 Project disbursement in USD	
Table 15 Adaptation Fund environmental and social checklist	
Table 16 List of Endangered Flora and Fauna	
Table 17 Public health screening	
Table 18 Summary management and reporting plan	
Table 19 Gender-sensitive design and implementation checklist	89

## **Currency Equivalents**

## **Currency Unit**

EUR 1 = USD 1.18 EUR 1 = GEL 3.12

## **Weights and Measures**

1 kilogram = 1000 g 1 000 kg = 2.204 lb. 1 kilometre (km) = 0.62 mile 1 metre = 1.09 yards

1 square metre = 10.76 square feet 1 acre = 0.405 hectare 1 hectare = 2.47 acres

#### **Abbreviations and Acronyms**

ACDA Agricultural Cooperative Development Association

ADS Agricultural Development Strategy

Al Artificial Insemination

AMMAR Agriculture Modernisation, Market Access and Resilience Project

APMA Agriculture Projects Management Agency

APR Annual Project Report
ASP Agency of State Property

CCKP Climate Change Knowledge Portal

CCNAP Climate Change National Adaptation Plan

CMIP5 Coupled Model Intercomparison Project Phase 5
DCFTA Deep and Comprehensive Free Trade Area

DiMMA Dairy Modernisation and Market Access Programme

DRR Disaster Risk-Reduction

ENRM Environmental Natural Resource Management

ERASIG Enhancing Resilience of Agriculture Sector in Georgia

ESIA Environmental and Social Impact Assessment
FAO United Nations Food and Agriculture Organisation

FLSP Farmer-level Service Provider GCM Global Circulation models

GIS Geo-localized Information System

GoG Government of Georgia

IFAD International Fund for Agricultural DevelopmentIPCC Intergovernmental Panel on Climate ChangeIRSWR Internal Renewable Surface Water Resources

KMS Knowledge Management Strategy

LCO Local Coordination Office

LEDS Low Emission Development Strategy

LME Liquid Milk Equivalent
M&E Monitoring and Evaluation

MEPA Ministry of Environmental Protection and Agriculture

MoE Ministry of Energy

MoENRP Ministry of Environmental and Natural Resources Protection

MoESD Ministry of Economy and Sustainable Development

MoA Ministry of Agriculture MoF Ministry of Finance

MOLI Market Opportunities for Livestock Innovators
MRDI Ministry of Regional Development and Infrastructure

MTR Mid-Term Review

NAPA National Adaptation Plan for Agriculture
NAPR National Agency of Public Registry

NBSAP National Biodiversity Strategy and Action Plan

PAF Pasture Adaptation Fund
PEC Project Execution Costs
PIM Project Implementation Manual
PMP Pasture Management Plan
PMU Programme Management Unit

RO Regional Office

**PUA** 

SAD Strategy for Agricultural Development

Pasture User Association

SECAP Social Environmental and Climate Assessment Procedures

SP Service Providers

TNC Third National Communication
TSA Targeted Social Assistance

UHT Ultra-High Temperature Processing

UNCBD United Nations Convention on Biological Diversity

UNDP United Nations Development Programme

UNFCCC United Nations Framework Convention on Climate Change

VC Value Chain

Figure 1 Project Regions

#### Georgia

### Dairy Modernisation and Market Access Programme

Design report



The designations employed and the presentation of the material in this map do not imply the expression of any opinion whatsoever on the part of IFAD concerning the delimitation of the frontiers or boundaries, or the authorities thereof.

of the frontiers or boundaries, or the a

#### **PART I: PROJECT INFORMATION**

#### A. Project Background and Context

#### **Geography and Climate**

- 1. The Republic of Georgia is situated in the South Caucasus region and covers an area of 69,700 square kilometres. It is surrounded by Russia to the North, Azerbaijan to the East, Armenia and Turkey to the South, and the Black Sea to the West. Its complex geology and climate determine the variety of Georgia's landscapes: humid subtropical coastline, lowlands and wetlands, plains, semi-deserts, highlands, and mountains covered by forests and glaciers. Much of the landscape is mountainous, with 54 percent of land at an altitude over 1,000 m above sea level. Nearly 40 percent of land is covered by forests, mainly located in the mountainous areas. Georgia is rich in water resources with more than 26,000 rivers within its borders amounting to 54,768 km in total length. Rivers are supplied by water from glaciers, precipitation and underground sources, and river flow equals 49.8 km³ in Western Georgia and 16.5 km³ in Eastern Georgia. Georgia has 850 lakes, totalling 170 km², most of which are very small. The largest lakes are located in South Georgia's mountainous region. Almost 80 percent of the fresh water is found in the western part of the country.
- 2. Georgia has a diverse climate, with two distinct climatic zones separating the East and West. On the West coast, along the Black Sea, the climate is humid and subtropical, with average annual temperatures of 14°C to 15° C and extremes from -15°C to 45°C. The East is more varied, with a dry subtropical climate in the plains and an alpine climate in the mountain regions. The Greater Caucasus Mountain Range plays an important role in moderating Georgia's climate and protects the nation from the penetration of colder air masses from the north. The Lesser Caucasus Mountains partially protect the region from the influence of dry and hot air masses from the south. The average annual temperature is 11°C to 13°C in the plains, and 2°C to 7°C in the mountains, with a minimum of -25°C and -36°C, respectively. Annual precipitation in Georgia is 400 to 600 mm in the plains, and 800 to 1,200 mm in the mountains. Precipitation in Western Georgia tends to be consistent throughout the year, although it can be particularly heavy during the autumn months. The foothills and mountainous areas experience cool, wet summers and snowy winters, with snow cover often exceeding 2 meters in many regions. Annual precipitation in Eastern Georgia ranges from 400–1,600 mm, and is considerably less than in Western Georgia.
- 3. Georgia is a country rich in biodiversity, most of which can be found in the forests, freshwater habitats, marine and coastal ecosystems and high mountain habitats. The Caucasus is one of the most biologically rich areas on earth. The mountain ranges with the predominant grasslands are very rich in species with many endemic to the region.

#### **Socio-Economic Context**

- 4. Georgia has a population of about 3.7 million, of which 1.7 million live in rural areas (46.2percent). The rate of urbanization is high, (about 55percent in 2000) with 1.5 million people (27 percent of the population) living in the capital, Tbilisi. Georgia has experienced a slow but steady loss of population due primarily to economic outmigration (reducing 0.5 percent annually), and the rural population is decreasing at over twice the rate of the urban population. Regions where high external migration has taken place, such as Racha, are significantly less able to engage in agricultural production. However, as agriculture is increasingly seen as a viable livelihood opportunity, these external migrants could bring back valuable skills, contacts, and capital to invest in the agricultural sector.
- 5. **Youth.** About 40 percent of the population in Georgia are children and young people up to 29 years old and life expectancy is 73 years. The education level in Georgia is high, and as much as 17.5 percent of the population have a post-secondary education. Nearly 30 percent of 15-29 year olds were unemployed in 2014, with significantly more women being out of the labour market than men. Youth unemployment can be explained by low motivation to practice farming, and a desire to have salaried jobs which are mainly offered in larger cities. Nevertheless, a significant group of young people continue to work in agriculture despite facing problems with shortage of knowledge, skills, lack of resources, and limited access to finance.
- 6. **Gender.** Nearly 30 percent of the family holdings were headed by women in 2014 (Agricultural Census, 2014) and about one third of the households in Georgia are led by women, who are more

prone to poverty compared to male-headed households. In general, female remuneration is about 20 percent lower than male (Geostat, 2016) in the agriculture sector. Georgian legislation recognizes equal rights of men and women. A Gender Equality Law adopted in 2010, a Non-discrimination Law adopted in 2014, and the Gender Equality Strategy for 2014-2016 all aim to ensure women's security, equality in the labour market and the strengthening of women's political participation. Livestock is an important sector for women, with high engagement especially in milking, but also processing milk into cheese and other products, and local marketing. Animal care is also important, especially when men are in seasonal or long-term migration. Women especially value dairy cows as they can help ensure family's nutrition and food security.

7. The average number of cattle per household is 1.54 (Geostat, Agricultural Census, 2014). 94 percent of households have less than 10 cattle, and only 103 holdings have more than 100 heads. Many smallholder farmers are older with little understanding of, or interest in, livestock as an attractive business opportunity. Instead, livestock keeping is seen to be a coping strategy for a semi-subsistence lifestyle supplemented by other agricultural and non-agricultural activities. Some of the more enterprising households use livestock as a "cash cow" and diversity into other activities.

#### **Agriculture**

- 8. Since 2010 Georgian agriculture has been reversing its long-term decline, with output increasing by 19 percent from 2010 to 2016. The state budget for agriculture also increased from 1.3 percent to 3.8 percent from 2010 to 2018, suggesting a growing commitment by the GoG to the economic and social importance of the agricultural sector. Today, agriculture in Georgia accounts for 45 percent of rural household income, a further 28 percent coming from social payments and pensions and only 27 percent from salaried work. The structure of the rural economy and demographics suggest that farming is likely to remain the dominant source of employment and income for the majority of rural citizens in the medium term.
- 9. There are approximately 1 million head of cattle in Georgia, about 50 percent of which are producing dairy cows. Average milk yield per cow is low at 1,400 kg per year (6,900 kg per cow per year in the EU 28). Cattle numbers and dairy cow population have been decreasing in recent years (15 percent and 25 percent respectively, from 2004 to 2014). However, milk productivity per cow has increased by 40 percent, with overall milk production increasing by 11 percent from 2006 to 2015. Total demand for dairy products in Georgia is estimated at 680 million liquid milk equivalent (LME)<sup>1</sup>, while local milk production is estimated at 530 million LME and valued at around USD 140 million. The deficit is met by imports of dairy products valued at around USD 50 million in 2016. The biggest share of these imports is represented by skimmed milk powder used in the industrial and medium scale dairy industry.
- 10. Pastures can be divided into summer pastures and communal (lowland) pastures. Summer pastures are used 4 to 5 months a year in high mountainous areas and are of high nutritional value. Summer pastures, under the ownership of the Ministry of Economy, are entirely self-regulated, with informal grazing rights held by villages. They are served by roads/ tracks in disrepair and many are only accessible by foot or horse back. Cattle pens are absent or basic and it is not possible to collect raw milk regularly from most summer pastures. Thus, milking is done in inadequate hygienic conditions, the milk is processed into cheese using inadequate hygienic facilities and stored without refrigeration equipment, which can lead to microbial contamination. Cheese is carried on horseback to the nearest village or road, usually every 10 days. Most of the lowland communal pastures belong de jure to the Ministry of Economy. They are usually overgrazed, resulting in heavy degradation of quality and significant loss of productivity. Lowland communal pastures remain very important for the poorer and subsistence-oriented smallholder farmers, but the cows from more commercially minded farmers use a combination of public and privately-owned pastures, forage crops grown on arable land, and purchased feed.
- 11. Pastures in Georgia are included under agricultural lands. According to the Strategy for Agricultural Development (SAD) in Georgia for 2015-2020, agricultural lands accounts for over 3 million ha and constitute 43.4 percent of the whole territory of Georgia, and includes in addition to arable lands, pastures and meadows. It is estimated that 25 percent of Georgia's total land area is classified as permanent pastureland which represents about 1.7 million ha of Georgia total land area of 6.9 million ha. This confirms the importance of pastures, as they constitute over 50 percent of the total agricultural lands in Georgia. Following Georgia's independence, an important part of the agricultural land was privatized although the official status of agricultural land registration remains unclear. To date, there are no clear delineation of state-owned, municipal and privately-owned land for agricultural land and only 20-30 percent of the agricultural lands are officially registered by the National Agency of

<sup>&</sup>lt;sup>1</sup> Liquid milk equivalent is a measure of the quantity of fluid milk used in a processed dairy product measured on a milkfat basis.

Public Registry (NAPR). In 2010, with the issuance of the Law of State Property, privatization of pasture was de facto stopped; however, some of pasture lands were already acquired by private owners between the independence and the issuance of the Law. The current ownership of pastures is estimated as follows:

Private owners: 15 - 25 percentMunicipalities: 2-5 percent

• APA: 2 percent (out of the 7 percent of the total Protect Areas territory at national level)

Public Property: 70 - 80 percent

12. Currently, conflicting policies are driving the pastures registration process. On one hand, the Agency of State Property (ASP) is conducting a national inventory of all state land, including pastures, in view of strengthening the administration of state property. An inventory was completed and the ASP is coordinating with municipalities and concerned ministries for the registration process of state property. On the other hand, the Ministry of Regional Development and Infrastructure (MRDI) is supporting municipalities to register state property, including pastures in view of strengthening the decentralization process in Georgia. This process is aiming at improving revenues of municipalities and is linked to various on-going legal, institutional and financial support to local development.

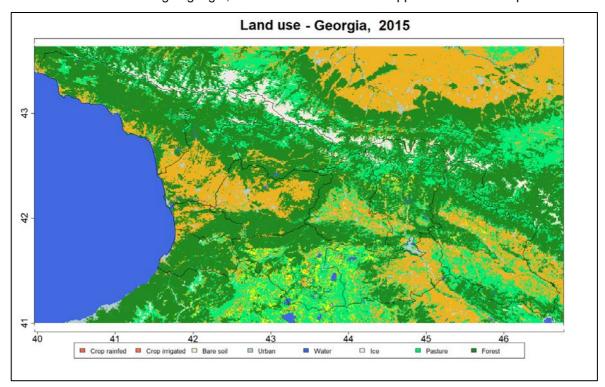


Figure 2 Land use in Georgia in 2015.2

13. Georgia has a very old and strong food culture, with cheese being a central feature. The demand for authentic, natural and organic cheese in Georgia is growing, with many of its unique cheese specialities now being re-discovered. Around 85 percent of local milk production is transformed by the producers into homemade cheese such as imeruli (cheese base), sulguni (soft cooked cheese), and naduri (a type of ricotta). The remaining 15 percent (approx. 75 million LME) is supplied to formal processing units for cheese and other dairy products. About 25 percent of homemade cheese is consumed in the household while the remaining 75 percent (330 million LME) is sold by producers to cheese traders at the farm level, who sell it on rural markets. Medium scale processors are used to produce cheese sold in shops and supermarkets within the region and occasionally in Tbilisi. Industrial processors mainly use milk powder and other imported ingredients for producing liquid milk, fermented milk, liquid ultra-high temperature processing (UHT) milk, yogurt, cheese, and other western-style products.

-

<sup>&</sup>lt;sup>2</sup> Data Source: Sentinel 2 European Spatial Agency

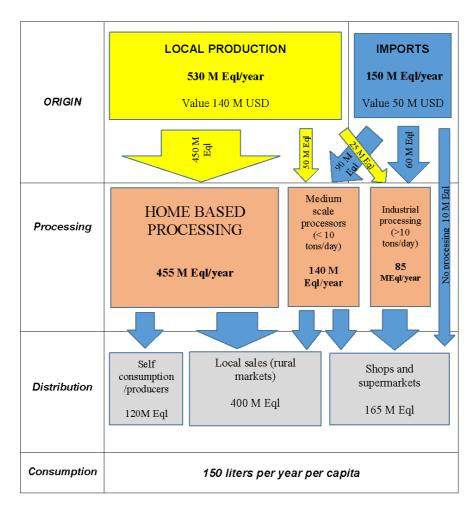


Figure 3 Quantitative chart of the Georgian value chain (quantities in Eql)

14. The dairy value chain (VC) in Georgia is transforming rapidly, due to changes in consumer habits and expectations, and progressive enforcement of new food safety regulations. Georgia and the EU signed an Association Agreement in 2014 (entered into force 2016), which introduces the Deep and Comprehensive Free Trade Area (DCFTA). By 2029, all Georgian SPS (sanitary and phytosanitary) regulations will have to be aligned to those of the EU. At National level, Dairy Georgia has recently been revived but currently mainly represents industrial processors. The National Milk Producers Association representing dairy farmers is not very active. The Ministry of Environmental Protection and Agriculture (MEPA) actively promotes cooperatives through the Agricultural Cooperative Development Association (ACDA), which has special programs targeted at dairy processing and pasture management. ACDA provides capital investment and technical assistance to agricultural cooperatives for equipping them with modern milk collection and processing infrastructure; for purchasing laboratory equipment to control raw milk and necessary equipment for artificial insemination (AI) to improve breeds. At local level, there are no established community development participatory mechanisms that could incorporate the dairy VCs. Much of dairy policy formulation and legislative reform are driven by DCFTA and EU approximation. The government is receptive to the establishment or strengthening of dairy platforms as a means of communicating with all actors in the dairy VC, from smallholders to industrial processors.

#### Policy, Governance and Institutional Issues

- 15. **The Constitution of Georgia** (1995, last amended in 2013) lays down the legal framework that guarantees environmental and social protection, and public access to information with regard to environmental conditions. Along with the national regulations, Georgia is signatory to a number of international conventions related to environmental and social protection.
- 16. The Ministry of Economy and Sustainable Development of Georgia (MoESD) is the competent authority for implementing and enforcing environmental legislation and policy, including the requirements relating to environmental impact assessments (EIAs) since the recent merging of the Ministry of Environmental and Natural Resources Protection (MoENRP), the previous Ministry in charge of environmental aspects, within the MoESD and the Ministry of Environmental Protection and

Agriculture (MEPA). In addition to the MoESD and MEPA, a number of other ministries, departments and agencies are responsible either directly or indirectly for the implementation of environmental and social related legislation and policy, including:

- Ministry of Health, Labour, and Social Affairs of Georgia.
- Ministry of Regional Development and Infrastructure of Georgia.
- Ministry of Environmental Protection and Agriculture of Georgia.
- Ministry of Culture and Monument Protection of Georgia.
- 17. MoESD has an important role in the supporting agricultural and pastoral development as well as pastures through its role in overseeing land management policies in general and the process of privatization of state owned lands as well as their registration in specific. One of the most important goals of the Ministry is to support sustainable development of the country in the field of environment, to elaborate and implement state policy and international commitments within its competence.
- 18. **Ministry of Energy (MoE)** of Georgia implements State Energy Policy for Georgia, participates in the development of strategies and programs that address the priorities in the energy sector, monitors their implementation, and works out appropriate recommendations. The Ministry structure includes the Department for Energy Efficiency and Renewable Energy.
- 19. The Ministry of Environmental Protection and Agriculture's (MEPA) core function is to develop and implement a unified government policy on the development of agricultural sector of Georgia. Along with other issues, the Ministry is in charge of agro-production, agro-processing, land conservation and productivity improvement, crops, livestock, fisheries, agro-engineering and veterinary, as well as promotion of upgrade and accessibility of agricultural technology. Since the merging of the MoENRP with the MEPA, it can play a key role in supervising environmental projects funded by international funds, providing implementation support to enhance impact.
- 20. The Ministry of Regional Development and Infrastructure (MRDI) is in charge of regional development policies in addition to overseeing the development of the infrastructure, including water, roads and others. In terms of agricultural development and pastures management, MRDI provides needed infrastructure to farmers. To date, the municipalities are in charge of issuing pastures lease contracts to shepherds on their pastures; municipalities are also aiming at acquiring state land in order to further improve their revenues. The leasing is made mostly according to cadastral zoning, but occasionally, it can follow local customary grazing habits; this could include managing pastures outside the cadastral areas of the municipality.
- 21. The National Adaptation Plan for Agriculture (NAPA) published in 2017 by the MoENRP intends to reduce the knowledge gap on climate related impacts on agriculture. However, even though the document gives us a broad idea on main crops in Georgia, the document is not complete yet and the recommendations for adaptation measures should be strengthened. However, there is an existing knowledge gap for data gathering, which makes challenging to improve the adaptation analysis. As an example, erosion risk is well known in Georgia but no recent study on this issue was conducted so far to identify the location and the related adaptation activities. In addition, there is a need to enable systematic quality control of the data used in the analysis. Technical training to share experience and best practice with the deployment of these adaptation practices in similar regions. Also, according to the National Adaptation Plan for Agriculture, relevant government institutions have limited systems, capacity and expertise to address challenges related to climate change efficiently as this is quite a new challenge in the country.

#### **Development Context**

- 22. Georgia is classified as a lower middle-income country by the World Bank with GNI per capita of USD 3,810 (2017). There are around 550,000 rural households with an average of 3.3 people per household (GeoStat, 2014). Agriculture accounts for 45 percent of rural household income, a further 28 percent coming from social payments and pensions and only 27 percent from salaried work. Land privatization that followed the fall of the Soviet Union has resulted in fragmented holdings (75 percent households with less than 1 ha of land) and neglect of the agricultural sector until recently, has contributed to the dominance of subsistence farming.
- 23. **Poverty** was estimated at 32 percent in 2016, decreasing from a peak of 46.7 percent in 2010. Poverty is more spread in rural areas, where every second household can be considered poor along the USD2.50/day international poverty line. Although poverty level varies by regions, a more profound

- difference is within the regions themselves, between urban and rural, mountainous, remote and near towns, industrial and service oriented and more agrarian settlements.
- 24. Years of economic crisis and large-scale forced migration of populations from the territories of Abkhazia and former Soviet Ossetia due to military conflicts caused the impoverishment of a large section of the Georgian population. Poverty reduction does not automatically follow economic growth. Since 2010, greater social and political stability, along with the resumption of economic growth, have brought about a significant reduction in poverty. However, not nearly enough. In the Georgia context, poverty is mostly linked to employment status, ownership of productive assets and labour markets. Those who are unable to work (the inactive, elderly or disabled) or do not have work (the unemployed) are much more likely to be chronically poor. Inequality, however, has slightly declined; the estimated Gini coefficient dropped from 41.3 in 2010 to 38.5 in 2016 (World Bank).
- 25. Social transfers were major drivers of poverty reduction until 2013, with growing significance of agricultural products sale and labour wages. The Targeted Social Assistance (TSA) programme was a key vehicle for poverty reduction till 2013, accounting for 50 percent of the decline in the income-based poverty observed between 2006 and 2012, and 80 percent of the decline observed between 2010 and 2012 (World Bank). Rural poverty is only associated with the rural growth and growth in agricultural sector, and was not influenced the urban growth. In addition to social benefits, wages, which have increased 1.8 times, sales of agricultural products, which increased 1.6 times, and income from self-employment, which increased 1.5 times during last five years are becoming the major drivers of poverty reduction.

Table 1 Distribution of Average Monthly Incomes per Household (GEL)<sup>3</sup>

Sources of income	2011	2012	2013	2014	2015	2016
Income, total	605.4	673.8	774.1	861.6	899.8	924.9
Wages	214.3	247.3	297.0	325.5	382.9	391.3
From self-employment	54.7	66.7	72.7	75.8	81.2	80.6
From selling agricultural production	47.1	48.0	50.2	70.5	79.7	75.0
Property income (leasing, interest on deposit etc.)	5.5	4.3	7.5	9.1	9.0	10.0
Pensions, scholarships, assistances	87.0	96.2	124.5	151.1	149.5	158.7
Remittances from abroad	29.0	28.7	34.8	36.0	28.6	29.6
Money received as gift	74.3	91.9	102.7	103.7	85.3	95.8
Non-cash income	93.4	90.8	84.6	89.9	83.6	84.0
Other cash inflows	100.6	114.6	113.2	122.3	122.5	117.3
Property disposal	16.0	21.0	7.9	9.1	8.0	8.0
Borrowing and saving	84.5	93.6	105.2	113.2	114.5	109.3
Cash and non-cash inflows, total	705.9	788.4	887.2	983.9	1022.3	1042.2

- 26. **Food security and nutrition** is an issue mainly due to food affordability. Poor households spend more than 56 percent of income on purchasing food. Yet hunger is not a significant problem in Georgia according to WHO, with prevalence of stunting of 11.3 percent<sup>4</sup>, wasting at 1.6 percent and underweight at 1.2 percent for children less than five years. Overall, food consumption is sufficient in calories with average dietary supply adequacy at 116 percent (2014-2016), and an average protein intake of 75 g/day. However, food consumption is characterized by low to medium nutritional diversity causing worrisome levels of the obesity among non-pregnant women (42 percent) and children (20 percent).
- 27. Infrastructure. The inadequacy or lack of basic and productive infrastructure, particularly irrigation, limited off-farm opportunities, critical gaps in VCs, availability of inputs and services, reduced human and social capital, and rural-urban migration especially of youth, has hindered the development of the agricultural sector. The land privatization has resulted in smallholdings (approximately 75 percent of households ended up with less than 1ha of land). Land fragmentation, and neglect of the agricultural sector by the GoG until recently, has led to the development of subsistence farming and overall decline in agriculture as a profitable business.

<sup>&</sup>lt;sup>3</sup> Source: Geostat, 2017. Change rate: 3.12 GEL/EUR on the 01.01.2018

<sup>&</sup>lt;sup>4</sup> Global 22.2% according to WHO, 2017

#### **Environmental and Natural Resource Management**

- 28. Georgia is a mountainous country with rich biodiversity and varying climate and precipitation. Almost the entire infrastructure, industrial and agricultural lands are located in the lowlands. About half of the area is farmland, constituted mostly of hay land and pastures due to the mountainous structure. Arable land often requires land reclamation measures. The key environmental problems (not in order of priority and described further below) in Georgia include pollution to air and water, land degradation, forest degradation and loss of biodiversity, affecting the provision of ecosystem services negatively.
- 29. **Pollution.** The country can be divided into two main river basin groups: The Black Sea Basin, in the west of the country. The internal renewable surface water resources (IRSWR) generated in this basin are estimated at 42.5 km³/year. Although water is abundant in Georgia, it is unevenly distributed geographically. Almost 80 percent of the fresh water is found in the western part of the country, while a majority of industrial facilities, irrigated land, and population is situated in the eastern part. This can cause diluting problems, which in combination with failing infrastructure for water supply, sewage, and wastewater treatment can pollute watercourses and affect human health. Many of the rivers, especially Mtkvari and Rioni, are heavily polluted, affecting water quality nationally as well as in downstream countries. Coliform bacteria levels in reservoirs and water supply systems have reached dangerous levels in many areas. The quality of drinking water often does not comply with human health and safety standards. The major sources of water pollution are domestic, industrial and agricultural activity, including inadequate waste management practices. Compounding this, the Black Sea is heavily polluted by uncontrolled sewage, agricultural runoff, oil spills and dumping of wastes. The entire ecosystem of the Black Sea has begun to collapse, and the wetlands (including Ramsar sites) are heavily affected.
- 30. Georgia is among the countries having very diverse soil types within a small area, stipulated by vertical zonality consisting of five climatic zones. Soil erosion, desertification (mainly in east Georgia) and salinization (most common in east Georgia) are growing problems. Water and wind erosion, environmentally degrading agricultural practices and other anthropogenic (e.g. uncontrolled logging growing lately according to Geostat, 2016) and natural processes has led to an almost 35 percent degradation of farmland. Given the scarcity of arable land, soil erosion remains one of the greatest problems, unfortunately no study has been led on the subject yet. There is no systematic monitoring of industrial pollution of soils. There is however, an increase in the use of chemical substances (fertilizers, pesticides, herbicides, etc.) which may affect soil quality. Bad waste management practices, including insanitary landfills (official and illegal dumping sites) cause constant pollution of soil, water and air.
- 31. **Forests**, which cover almost 40 percent of the country, are mainly located in mountainous areas and large parts are severely degraded, currently the average density of the forest has reached a critical threshold in 52 percent of the forest area. The intensive deforestation since the late 1990s is unprecedented in the history of Georgia. Unsustainable forestry practices are affecting the diversity, quality and productivity of the forests. Deforestation is mainly due to an almost complete halt to timber import from Russia. Besides, a sharp reduction of fuel import has been compensated by illegal logging by the population. Degraded forests have drastically decreased protective functions (protection of soils, storage of waters, regulation of waters, sanitary-hygienic functions, etc.) and self-recovery ability. Landslides and avalanches are becoming more frequent. Deforestation exerts a negative influence on the entire ecological state in Georgia.
- 32. **Biodiversity.** Because of its high landscape diversity and low latitude, Georgia is home to about 5,601 species of animals, including 648 species of vertebrates (more than 1 percent of the species found worldwide) and many of these species are endemics. The Caucasus is one of the most biologically rich areas on earth and is ranked among the planet's 25 most diverse and endangered hotspots by Conservation International. The bulk of biodiversity is found in the forests, freshwater habitats, marine and coastal ecosystems and high mountain habitats; these are also where the threats are the greatest.
- 33. **The mountain ranges** with the predominant grasslands are very rich in species with many endemic to the region. Overgrazing is the primary cause of degradation followed by Climate Change, unfortunately the legal and institutional framework on pasture management is weak in the country. The pastoral lands are regulated informally by groups of farmers with an implicit and cultural understanding of the resources. Projects already worked on pasture management in Georgia but were only limited to protected areas for example the United Nations Development Programme (UNDP) in cooperation with the Ministry of Environment and Natural Resources Protection). Examples in the region can be found in Kyrgyzstan and Tajikistan were IFAD is leading projects on pastoral

- lands. Knowledge and learnings from those projects will be valuable to develop DiMMA pasture management activities at implementation for Pasture user associations and pasture management plans, hereby reducing the vulnerability of pastures and the related dairy production systems to the effects of climate change.
- 34. Even with farm modernisation, the current dependence of the smallholders on mountainous summer pastures and communal (lowland) pastures for animal nutrition is likely to continue to be driven by the cost and niche quality advantages associated with pasture-based production systems. Current pasture usage and management practices have a negative impact on animal productivity, and exposes some of the pastures to overgrazing, land degradation hereby increasing their vulnerability to the effects of climate change.

#### Climate change

- 35. The Intergovernmental Panel on Climate Change (IPCC) reports that at regional level in West Asia, upward temperature trends have been notable and robust in recent decades. Also, a weak but non-significant downward trend in mean precipitation was observed in recent decades, although with an increase in intense weather events. A recent study from the National Adaptation Plan for Agriculture (NAPA) in Georgia observed changes in climate and therefore in agro-climatic zones. The change of agro-climatic zones against the background of the temperature increases and changes in precipitation patterns is one of the highest risks caused by climate change for the agriculture sector. Following the report, the total overall temperatures have increased in most part of the country. According to the 1991-2015 data, precipitation in the vegetation period decreased only slightly.
- 36. The analysis of the last decade's climatic patterns (1960-2016) completed by IFAD in 2017 in support of the design missions, confirms that the climate in Georgia has already changed and that the main trends foreseen by the IPCC and the NAPA are becoming evident. Trends in extremes in maximum and minimum temperatures for most of the regions in the country, have been increasing since 1960, resulting in warmer maximum temperatures in summer and colder minimum temperatures in winter.
- 37. A significant decrease in annual rainfall since 1981 is observed for several of the municipalities in Georgia but not at regional level with the exception of the Shida Kartli region. Georgia has several micro climates and the trends for annual precipitation can vary from one municipality to another within the same region (i.e. a significant increase in Martvili and a significant decrease in Tskhakaia within the Samagrelo and Zemo Svaneti regions). Significant decreases in annual rainfall have been noted at local levels in most of the municipalities, and in Imereti particularly during the summer and in the north of the Kakheti region throughout the whole year. Those municipalities have experienced the smallest amount of annual rainfall since 1981 three years in a row (2014 2016).
- 38. A shift in intra-annual monthly rainfall is observed in 3 regions of the programme except in Samtskhe-Javakheti with an increase in concentration of monthly rainfall in early autumn and late winter and a decrease in summer (a negative trend of around 1mm/year for August). Rainfall events are not equally distributed during the summer season and assessments show trends of longer dry periods and bigger rainfall events hereby increasing erosion and provoking mudflows and landslides.
- 39. Climate change forecasts for Georgia are derived from 35 available global circulation models (GCMs) used by the IPCC 5th Assessment Report. The Climate Change Knowledge Portal (CCKP) of the World Bank presents the IPCC data Coupled Model Intercomparison Project Phase 5 (CMIP5) multimodel in the figure below.
- 40. Future climatic ensemble models under the scenario RCP8.5 predict higher temperatures in the whole country and less rainfall especially during summer months, with higher probability of drought in those areas with higher maximum number of consecutive dry days. The third communication to the United Nations Framework Convention on Climate Change (UNFCCC) (2014) similarly predicts higher temperatures by 2070-2100 for the whole territory. The study also predicts an increasing trend for annual rainfall in the mountainous area until 2050, followed by a decrease except for some areas (Batumi, Pskhu and Mta Sabueti). Significant decrease of precipitation is expected by 2100 on whole territory of Georgia, mostly in Samegrelo, Kvemo Kartli and Kakheti (22 percent).

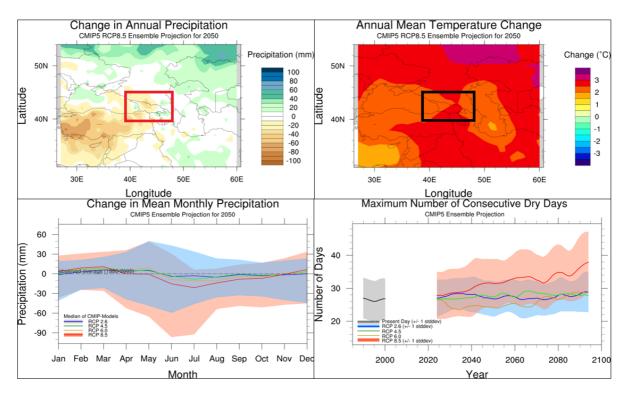


Figure 4 IPCC data CMIP5 multi-model<sup>5</sup>

#### IFAD Study on Climate Change Impact on Agriculture.

- 41. IFAD led a study that focused on the possible impacts of climate variability and change over the past years on agriculture in Georgia. An analysis of the daily rainfall events shows a significant increase in heavy rainfall days (>50mm/day) during summer season for the period 1981-2016 in the 3 regions of the project (see figure 1). The West part of the country, closer to the Black Sea, is more often affected by those events and this difference is getting even more marked geographically with time. Racha-Lechkhumi and Kvemo (lower) Svaneti region situated next to the project area shows the same trends and was part of the study for verification purposes.
- 42. The study of trends in snow cover for the period 2000-2016 was also conducted by IFAD based on satellite imagery from Landsat, NASA (see figure 6). Results show as expected that the percentage of the territory covered by snow is higher during December-January-February-March. In the region situated in the north of the country (Samergelo and Zemo (upper) Svaneti) the study shows a negative trend for January to March since 1981 meaning a decrease in snow cover area over time during the snowy months of the year. Over time, more and more hectares of so called "summer pastures" are no longer snow covered.
- 43. Also, the significant variability in total annual rainfall since 1981 has been coupled with pasture land use areas to identify the most vulnerable pastoral lands in Georgia. Three of the regions within the programme area are negatively affected by significant decreases in total annual rainfall and the situation may worsen if the trend is maintained over the coming decades.
- 44. From the data presented in figures 4 to 7 a number of conclusions can be drawn: (i) That despite the uncertainty of annual rainfall patterns at regional level, significant trends can be observed at local level. Rains are more concentrated and heavier during the summer, increasing the torrential regime and therefore the risk of flooding, soil erosion, and reduced infiltration of water in the soils as well as an overall decreased availability of water in during the warm season; (ii) The precipitation decrease in summer months for 3 regions in the programme area and increased evaporation caused by higher temperatures could have negative impact on water availability leading to longer drought events in the future; (iii) The reduction of snow cover during winter, over time may not only affect soil protection and decrease the water uptake by soil, it may also disturb the equilibrium in pasture plant species, having a negative impact on plant appetence and nutrition value for cattle. A changing climate however also presents opportunities, and earlier access to summer pastures could help shepherds improve

<sup>5</sup> Change in annual precipitation (upper left), annual mean Temperature (upper right) and in Mean Monthly Precipitation (lower left) for 2050 compared to 1996-2005 baseline; Maximum Number of Consecutive Dry days (lower right) in Georgia (IPCC-CCKP).

resource management by reducing grazing pressures on lowland pastoral areas and also reduce local overuse of pasture by the communities.

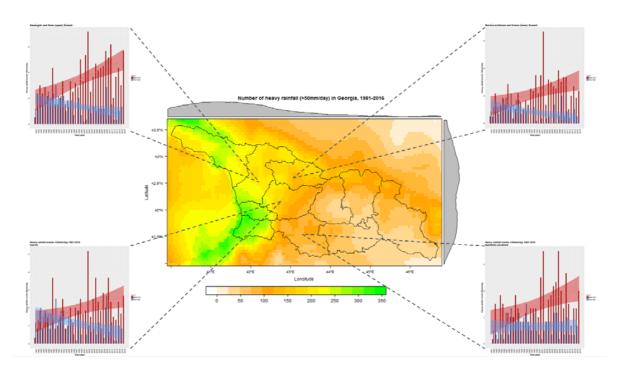


Figure 5 Number of heavy rainfall events (>50mm/day) in Georgia 1981-2016.6

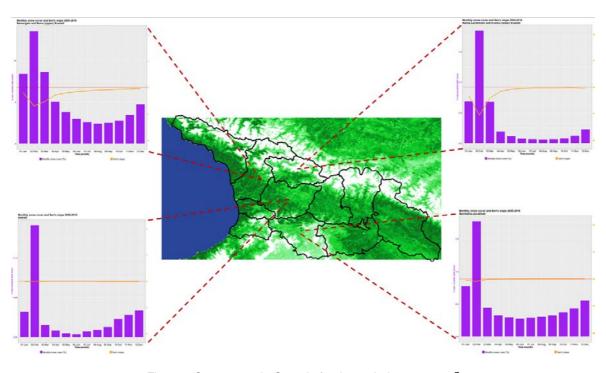


Figure 6 Snow cover in Georgia for the period 2000-2016.<sup>7</sup>

 $<sup>^6</sup>$  Analysis completed by IFAD. Data source: CHIRPS/Climate Hazards Group-USGS  $^7$  Analysis completed by IFAD. Data source: Landsat, NASA.

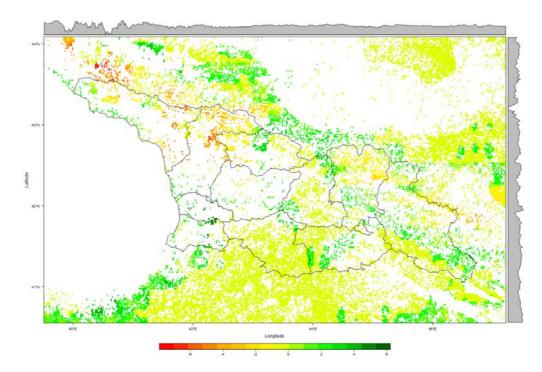


Figure 7 Significant change in annual rainfall 1981-2017 in pastoral areas.<sup>8</sup>

45. According to the Initial National Communication Report to the UNFCCC published in 2014 and the NAPA published in 2017, the climate of Georgia is affected by global climate changes and variability. The clearest indicators include:

Table 2 Climate Change impacts in Georgia

Resource Impact			
Water resources	As a result of observations on cattle watering in hot days of summer in Kakheti and Kvemo Kartli it was found that with the increase of temperature (30–38C) water supply for animals in June- September decreases every day. In ponds originated from rainwater (which is often a single source of watering) water is gradually decreasing or is generally dried out. The remaining ponds are often subject to pollution due to animal high pressure.		
Agriculture and Livestock  Current climate change has already influenced cattle breeding. Torrenti has also intensified causing increased soil erosion from the slopes, against the background of intense grazing, is accompanied by harsh recof productivity of mowing and grazing lands.			
	Heat waves, which are projected to increase in frequency and severity, could directly threaten livestock, reducing weight gain and sometimes causing fatal stress. Heat stress affects animals both directly and indirectly; it can increase an animal's vulnerability to disease, reduce fertility, and reduce milk production in dairy animals.		
	Drought in 2014 has significantly damaged grain crops in some municipalities of Kakheti (East Georgia) and has serious negative impact on agricultural production in general. According to the data of Dedoplistskaro meteorological station, aggregate precipitation in the wheat vegetation period was the lowest value in 1961-2015 period. The drought was further aggravated by increased temperatures.		
Vegetation and Biodiversity	Change in temperature creates the displacement of natural boundaries at sensitive areas of eastern Georgia (forest ecosystems), the loss of resilience of flora and fauna to invasive species, the loss of natural ecosystems "corridors" for migration of rare and endemic species, the increased cases of forest fires (Summer 2017), the degradation of landscape diversity, and the loss of biodiversity in general. Those effects have a direct negative impact on livelihood.		

<sup>8</sup> Study performed by IFAD. Data source: CHIRPS/Climate Hazards Group-USGS - Sentinel 2 European Spatial Agency

11

46. According to the National Adaptation Plan for Agriculture, relevant government institutions have limited systems, capacity and expertise to address challenges related to climate change efficiently as this is a relatively new challenge for the country. Capacity development, institutional strengthening and investment are the pillars of the projects led by IFAD and the Adaptation Fund and will ensure the building of capacity of both institutions and beneficiaries. The GoG has already identified priority measures to reduce the climate change adaptation deficit in rural areas by ensuring capacity building in the following domains: i) of technical offices of rural municipalities and villages to ensure climate resilience of infrastructures and services; and ii) of smallholders, associations and institutions in the field of natural resource management, sustainable livestock management systems including pasture management and other key topics.

#### **Project Area and Targeting Strategy**

#### Programme area

The programme will start to be implemented in the three contiguous regions of Imereti, Samegrelo-Zemo Svaneti and Samtskhe-Javakheti. There are 1,315 rural settlements in these regions with almost 600 thousand people, and 116 thousand holdings with livestock. Thus, the Programme will cover 36 percent of all rural settlements and more than half of a country's total rural population. While these regions are not the poorest in country, poverty levels are still high, especially in remote and mountainous communities where climate vulnerability is an issue. The 3 regions covered by the project are already, and will be even more severely subject to, climate change risks in the form of frequent seasonal and yearly droughts, heat waves, rainfall storms and associated land degradation (see Annex I9). During implementation and by the Mid Term Review stage it will be decided on whether to expand the Project Area to other regions.

- 47. The region of Samtskhe-Javakheti is the most developed of the three regions of the project. Situated in the south west of the country, the region is mainly constituted of high plateaus with most of the land (80 percent) considered as high mountain (above 1500m) and with an average altitude of 1865 meters above sea level. The dairy market in this region was particularly improved during the last decade, supported by the government and private investments and the unemployment rate is the lowest of the three regions (5.9 percent in 2017) even though there is a large variation of poverty level within the region. The region is divided in the following municipalities: Adigeni, Akhaltsikhe, Borjomi, Aspindza, Akhalkalaki, Ninotsminda.
- 48. **The Imereti region** is situated in the west part of the country, in the mountainous chain between the Greater and the Lesser Caucasus mountains. The region is composed of high mountains in the east and lower plains in the east. The Imereti region is the most populated of the three project regions, with 507 thousands of people but is also the region with the highest unemployment rate, around 14 percent in 2017. The potential of development is quite high with great demand in dairy products at national and international level and the highest number of cattle heads in the country with the Samegrelo Zveno-Svaneti region. The region is divided in the following municipalities: Khoni, Tskaltubo, Samtredia, Tkibuli, Kutaisi, Terjola, Chiatura, Sachkere, Zestafoni, Vani, Baghdati, Kharagauli.
- 49. The Samegrelo Zveno-Svaneti region has both high mountains in the Greater Caucasus and low plains facing the Black sea. With more than 50 percent of its territory with high slopes (above 10 degrees) and more heavy rainfall events in summer over the past 40 years, this region is subject to an increase in erosion. The high number of cattle heads could worsen the situation if adequate pasture management is not established rapidly. The region is divided into the following municipalities: Mestia, Tsalenjikha, Chkorotsku, Martvili, Zugdidi, Senaki, Khobi, Poti, Abasha.

#### **Targeting Strategy**

50. Lessons learned. In 2018 IFAD's Independent Office of Evaluation (IOE) conducted a Country Strategy and Programme Evaluation 10, wherein it concluded that in Georgia IFAD historically had a weak poverty and gender strategy. Its strategy to target the poorer segments of the rural population and in particular farming households headed by women was found to be not refined. Without a clear targeting strategy, trickle-down effects to poorer households and women were assumed rather than

<sup>&</sup>lt;sup>9</sup> Of SECAP in Annex 6

<sup>10</sup> https://www.ifad.org/en/web/ioe/evaluation/asset/40823566

ensured, and there were no specific strategies to monitor whether, or ensure that, the enterprises receiving financial support would then generate significant employment benefits for poor women. The assessment concluded that the actual benefits accrued through indirect targeting were significantly below expectations as none of the closed projects the assessment had reviewed, used gender-specific targeting strategies. This trend however was reversed in 2014 with Agriculture Modernization, Market Access and Resilience (AMMAR) project. This project was the first of all the five IFAD-funded projects to proactively target women; a target of 30 per cent minimum representation of women across AMMAR activities was set and gender targeting has been mainstreamed throughout the project.

- 51. **Target groups.** DiMMAdapt is fully integrated into DiMMA's targeting strategy which builds on the lessons learned of past IFAD projects. DiMMAdapt will promote the inclusion of target households, women and youth. The project will target i) smallholder livestock farmers with 1-20 herd of cattle, and will be the focus of most training and technical assistance activities for smallholder farmers +PUAs; and ii) smallholder farmers that will not comply to EU regulation on dairy products and are willing to diversify their activities. Overall, the total number of the DiMMA direct beneficiaries will be at least 6,000 smallholder farmers (approximately 16,500 people in 5,000 households).
- 52. **Geographic targeting:** The project will target the climate-vulnerable pastures as identified in the Georgia Climate Change Study and led by IFAD through the preceding AMMAR project. As pressures from overgrazing are considerable factors in pasture degradation, the project areas will comprise 50% of the national cattle population and where almost 99 percent of cattle owners are smallholders with less than 20 heads of cattle. The identified regions have relatively large climate vulnerable mountainous areas where the households are identified as being dependent on degraded pastures.
- 53. **Targeting of women:** The project will promoting women into decision-making positions in the PUAs and also promoting their voice and representation in determining pasture user rights. Women's inclusion will be set at a quota of at least 30 percent of women headed households and women managed businesses which reflects the 30 percent of woman-headed family holdings (Agricultural Census, 2014). The project hereby aims to increase women's incomes and enhance their decision-making and empowerment. The quota will be mainstreamed throughout the activities for: (i) the adoption of alternative livelihood activities by youth; and (ii) PUA members in PUAs selected for grant financing for improving pastures.
- 54. Targeting of youth: Direct targeting for securing youth involvement will be set at 50% youth memberships of PUAs eligible for grant financing for pasture improvement, and 100% for Field-Level Service Providers (FLSP). In order to facilitate the entry of youth in the value chains, inclusion of youth in training and capacity building initiatives will be given priority. Youth engagement will be a major agenda at the stakeholder platform level where value chain actors will develop measures to increase youth participation. Such measures can include collaboration with technical educational institutions for exposure of students nearing graduation to the project supported enterprises and demonstrations and placement of young graduates in the different enterprises engaged with the project.

#### **B. Project Objectives**

- 55. **Goal:** The overall goal of the project is to reduce the vulnerability of the dairy value chain to the deleterious impacts of climate change.
- 56. **Objective:** The project objective is to enhance the resilience to climate change of vulnerable dairy producers.
- 57. The project will achieve the stated goal and objective through three outcomes:
  - Outcome 1.1 An enabling environment developed through training and capacity building.
  - Outcome 1.2 Pasture Management Plans Implemented
  - Outcome 2.1 Climate-smart technology demonstrations and alternative livelihood diversification.

## C. Project Components and Financing

Table 3 Project Components and Financing

Project/Programme Components	Expected Outcomes	Expected Outputs	Amount (USD)
1. Climate-proofing pastoral ecosystem services (water management, pasture regeneration, and disaster risk reduction).	ecosystem (water ment, pasture ation, and enabling environment developed through training and		1,691,047
	Outcome 1.2. Pasture Management Plans Implemented	Output 1.2.1: Climate resilient and ecosystem-based adaptive pastoral investments implemented.	1,103,064
		Output 1.2.2: A management mechanism is in place to screen and offset any potential cattle number increases from DiMMA	40,000
2. Supporting the climate resilience of market vulnerable smallholders.	Outcome 2.1 Climate-smart technology demonstrations and livelihood diversification.	Output 2.1.1 Climate-smart technologies and alternative livelihood measures promoted. Output 2.1.2 Alternative, complementary, noncompetitive, non-extractive livelihood jobs created.	1,128,080
Total			
Project/Programme Execution Cost (9.1%)			358,727
Total Project Cost			4,280,918
Project Cycle Management Fee Charged by the Implementing Entity (8.5%)			
Amount of Financing Requested			

Table 4 Dates of the following milestones for the proposed project

Milestones	Expected Dates
Start of Project/Programme Implementation	2020
Mid-term Review	2022
Project/Programme Closing	2024
Terminal Evaluation	2024

## PART II PROJECT JUSTIFICATION

## A. Project Components

- 58. The project is structured around two components:
  - <u>Component 1:</u> Climate-proofing pastoral ecosystem services (water management, regeneration, and disaster risk reduction).
  - Component 2: Supporting the climate resilience of market vulnerable smallholders.

Each component is explained in more detail below:

# <u>Component 1:</u> Climate-proofing pastoral ecosystem services (water management, pasture regeneration, and disaster risk reduction) USD 2,834,111

59. The historical climate trend has been one of longer dry periods and more intense rainfall leading to increased pasture vulnerability through increased flooding, soil erosion, mudslides and landslides that have adversely impacted the pastoral ecosystem services which the rural poor, including women, youth and the landless poor depend on for their livelihoods. In the future, the agriculture sector is expected to have to further adapt to increasing temperatures and changing rainfall patterns that will increase the prevalence of periods of drought and intense rainfall. This component aims to upscale in part the successful IFAD AMMAR project with GEF co-financing<sup>11</sup> that successfully planted 40,000 trees for a length of 26 km x 20 meters wide. This project has protected around 1330 ha of land from erosion. DiMMAdapt will build on this success to support the design and development of climate resilient pastoral ecosystem services to reduce the negative impacts from climate change and climate variability on agricultural and rural livelihood development. In order to support the shift towards a climate resilient economy in agriculture in the targeted areas, the project will focus on the following outputs and activities:

## Outcome 1.1: An enabling environment developed through training and capacity building.

# Output 1.1.1: Climate resilient and DRR solutions for pasture rehabilitation and increased productivity promoted.

- 60. This output aims to build capacity and increase the level of awareness about climate change. Existing groups of pasture users will be identified and the development of formal PUAs will be promoted through the DiMMA project. The Adaptation Fund will support the climate proofing of the DiMMA investments through demonstrations targeted at the Pasture User Associations (PUAs) but also smallholder and progressive farmers on collective pasture management approaches and methodologies for improving grassland productivity and on introducing modern, innovative, climate resilient and cost-effective milk production technologies. Through contracting Service Providers (SP), the project will train the PUAs to design, develop and implement community-based Pasture Management Plans (PMP's) that will integrate Climate Change adaptation resilience and disaster risk-reduction (DRR) measures into the broader DiMMA project.
- 61. The activities under this output are:
  - Pasture management and adaptation demonstrations. Climate resilient and DRR technologies and knowledge dissemination through exchange visits and demonstrations in 16 sites with over 1,200 field days for 6,000 farmers. Technological areas will include improved fodder varieties, improved fodder production and conservation techniques for year-round production (silage making, for higher nutritional content, better nutrient preservation, more palatability to livestock); manure composting; and climate resilient collective pasture management techniques including but not limited to the planting of trees as windbreaks against wind erosion; the restoration of degraded pastures; water management measures; measures to mitigate against the increased prevalence of torrential rain; and the restoration of riverine vegetation. As part of the demonstrations and under the supervision of the DiMMA M&E Officer responsible for implementation of the Knowledge Management Strategy (KMS), the project will oversee the production of awareness raising leaflets and visual learning material. These will be

.

<sup>&</sup>lt;sup>11</sup> a summary of which is presented in Annex 4

widely disseminated during the demonstration sessions as well as at DiMMA stakeholder platforms.

- ii. **Design Pasture Management Plans (PMPs).** Train and provide technical backstopping to the 76 PUAs as well as smallholder and progressive farmers in the designing of the climate resilient PMPs. Areas will include: the designing of community-based pasture assessment maps, including GIS mapping; vulnerability assessments; annual pasture usage plans; pasture improvement plans; forage production and conservation as a means to build climate resilience; water management measures for pasture resilience; the restoration of degraded pastures; and restoration of riverine vegetation. The PMP's will include, but not be limited to: generating threat analyses, designing an adaptation strategy with related adaptation activities, a management plan, fees and revenue generation, and proposals for Pasture Adaptation Fund (PAF) grants. Youth and other vulnerable groups have representation or voice in decision making on allocation of pasture use rights.
- iii. **Support a member-elected volunteer.** <sup>12</sup> Each PUA will appoint one member-elected volunteer who will coordinate with the DiMMA service provider and support the implementation of the PUAs. The volunteers will receive a small cash incentive to cover transport and communications expenses. The project will promote the idea of women representing the PUA in at least 30% of the PUAs.
- iv. **A baseline study** carried out in the first year of project implementation to establish future monitoring and impact assessment benchmarks

## **Outcome 1.2: Pasture Management Plans Implemented**

# Output 1.2.1: Climate resilient and ecosystem-based adaptive pastoral investments implemented.

- 62. This output focuses on the implementation of the PMPs that will have been designed by the PUAs with technical support from the SPs. The implementation of the activities that will climate-proof the environmental services provided by the pastures, will be made possible through the setting up of a PAF, that in turn will be financed by the Adaptation Fund and channelled by the Agriculture Projects Management Agency (APMA) in line with the design determined by the PMPs. The exact amount of each grant will be linked to the PUA membership, pasture area, level of poverty, livestock number, and institutional capacity of PUA and evaluated against agreed upon indicators. The climate-smart investments will inter alia create considerable carbon sinks as demonstrated in the ExAct carbon balance analysis presented in annex 5. Furthermore, they are also expected to build resilience to climate variability into the agricultural productivity of a total of 50 lowland and 26 highland collectively-managed pastoral ecosystems with an estimated total surface area of 9,500 ha managed by 76 PUAs benefiting an expected 3,800 households.
- 63. The activities eligible under this output are:
  - Planting of windbreaks to prevent wind erosion. The project will upscale an IFAD/GEF pilot summarised in Annex 4 that has successfully planted more than 40,000 tall, indigenous treespecie seedlings for a length of 26 km x 20 meters wide of windbreaks providing protecting 1330 ha of land from wind erosion.
  - ii. **The restoration** of degraded pastures including forests through: rotation / fencing; improved vegetative cover and fodder yield through the interspersing of fodder with highly diverse native plant species such as grasses, leguminous plants and small bushes that are highly tolerant to extended summer droughts.
  - iii. **Water conservation** measures such as measures to retain water in soil; drainage; water spring restoration; and protection and shade through reforestation in water points. These activities will favour pasture resilience through increased water retention and regulation, improving water availability and decreasing evapotranspiration, thereby mitigating the threat of drought.
  - iv. **Torrential rain management.** Measures to mitigate against the increased prevalence of torrential rain leading to soil erosion, mudslides and floods. These activities will include the plantation of bushes and trees, that will protect against soil erosion and function as barriers against storms and high winds, while also serving as a possible source of by-products such as fruit, berries, fodder and wood.

\_

<sup>&</sup>lt;sup>12</sup> Volunteers are also referred to as facilitators.

- v. **Restoration of riverine vegetation** for better regulation of water; barriers against floods; improving water quality, and functioning as a source of fodder.
- vi. Fodder production: fodder varieties for improved, year-round, quality fodder availability.
- vii. **Silage production:** fodder conservation techniques for higher nutritional content, better nutrient preservation, greater palatability to livestock.

## Output 1.2.2 Offsetting DiMMA GHGs from risk of cattle number increases.

- 64. In order to mitigate the minor risk that as an indirect result of improved pastoral resources, access to Artificial Insemination and improved access to processing and market infrastructure, cattle numbers may inadvertently increase and contribute to GHG increases. This output (and explained in more detail in ESP 11 in the ESMP annex 3) details the management measures that have been integrated both in DiMMAdapt as well as DiMMA to directly mitigate this risk and guarantee that the project will constitute a carbon sink and will not result in GHG increases.
- 65. Cattle registry. DiMMA and DiMMAdapt have integrated a project-level cattle registry system into the activities related to cattle replacement through Artificial Insemination (AI) and pasture improvements grants. Grants under DiMMA will be administered by the Agriculture Projects Management Agency (APMA). The APMA is an arm of the Ministry of Environmental Protection and Agriculture (MEPA) that supports investments in agricultural projects with cheap credit programmes for agricultural loans in partnership with 13 commercial banks. Under DiMMA agricultural sector projects approved by these banks at the nominal interest rate of 13-15% are eligible for 11% government subsidy through APMA, thus reducing the net interest rate for the borrower to 2-3%. The APMA will monitor cattle numbers through the pasture improvement grants; it will also manage the Dairy Value Chain Development Facility (DVCF) of the programme that will meet 60 to 80 percent of the investment costs for a number of dairy activities under DiMMA, including AI. Smallholders who want to apply for the AI programme will therefore benefit from 2-3 percent interest rates and in return they will need to declare the number of cows they own. The APMA will monitor pasture herd numbers and will record any eventual increases and report to the PMU on a quarterly basis. PUAs found to have increased cattle numbers will be required to demonstrate offsetting has taken place through the PMP equivalent to the level of GHG emitted. The continuation of the grant cycle will be dependent on this evidence.
- 66. DiMMA is further supported by the Food and Safety Agency (FSA) which is also under MEPA and is responsible for registering and labelling of livestock. It will be the role of the FSA to register as well as carry out verifications of the declared cattle numbers. The FSA will also report to the PMU on a quarterly basis. The PMU will be able to ensure both the numbers reported by the APMA as well as the FSA correlate. It will be the responsibility of the DiMMAdapt Climate Change Specialist to report any cattle increases both in the biannual progress reports as well as in the annual Project Performance and Reporting (PPR) to the Adaptation Fund together with the proposed management response.
- 67. **GHG offsetting.** DiMMAdapt will develop GIS pasture mapping as detailed under output 1.1.1 and this will be enhanced with the acquisition of satellite images of the project areas, once defined through community-based consultation processes. DiMMAdapt will contract the Colorado State University, or a similarly experienced organisation who will once a year report the level of GHG sequestration as a result of the pasture rehabilitation programme but also the net GHG emissions as a result of any cattle increases (if any). Until the PMPs have been developed, it is not yet known precisely how many ha of grasslands will be rehabilitated or how many trees planted as windbreaks or as measures against erosion in highly degraded pasture lands, neither will it be known how many other leguminous plants will be planted to stabilise erosion gullies etc.
- 68. **Monitoring and reporting.** The climate change focal point will work in close collaboration with the DiMMA M&E officer to ensure that the M&E framework correctly records the data received both from the cattle numbers but also the net GHG emission calculations conducted by the specialist institution. The regular reporting both biannually for the progress reports, as well as annually in the PPR to the AF will report on the net GHG levels and in the unlikely event that cattle numbers and their respective net GHG emissions may increase, the planned course of action to be taken as part of the PMP designed by the PUA to offset them.

## 69. Component 2: Supporting the climate resilience of market vulnerable smallholders USD 1.128.080.

70. The project applies a resilience model that aims to build the capacity of households to face climate related shocks and stressors as well as promote technology transfers for climate change adaptation. In addition to helping restore, climate-proof and improve the productivity of the pastures, this component will target women and youth-headed households and the landless poor to reduce pressures on the ecological services and thereby improve agricultural productivity. This will be achieved through pilots promoting complementary, non-competitive and non-extractive forms of livelihoods that are not directly dependent on these eco-services. This component will also promote energy-saving and climate-smart pilots that will build climate change adaptation into the DiMMA project through mechanisation hereby improving the quality of the dairy produce.

## Outcome 2.1: Climate smart technology demonstrations and livelihood diversification.

## Output 2.1.1 Climate-smart technologies and alternative livelihood measures promoted.

71. Climate-smart infrastructure is an essential innovation that will introduce new energy and money saving technologies that will contribute to building climate adaptation into the dairy value chain. The project will target 3900 vulnerable market dairy producers with on-farm demonstrations. Precooling of fresh warm milk saves considerably on energy usage particularly when this is achieved through water at least 15°C lower than that of the milk. Pre-cooling milk requires additional equipment inter alia pumps, tanks, pipes and fittings, but also crucially heat exchangers. For the best results in milk precooling, milk can be instantly cooled to 4°C with ice and this energy demand will be met with renewable solar energy.

## 72. The activities eligible under this output are:

i. **Energy-saving, climate-smart pilots.** Demand-driven, on-farm demonstrations will be held on topics such as climate-smart energy-saving milk pre-cooling heat exchanger technology, and solar power for reducing energy consumption in processing units.

## Output 2.1.2 Alternative, complementary, non-competitive, non-extractive livelihood jobs created.

73. As part of the climate resilience model adopted by the project, demand driven, complementary, non-competitive and non-extractive forms of income will be promoted as a pillar in the strategy to reduce stressors on pasture eco-services, they also provide safety net diversification in case of a climate event. Each project region faces different challenges from an increasingly variable climate, the activities will therefore be assessed for their suitability given the climate modelling predictions for each region. The promotion of beekeeping, mushroom cultivation, greenhouses and orchards will increase the food security of these most vulnerable communities and build the economic-base of the target groups as a means of building climate resilience into the dairy value chain.

### 74. The activities eligible under this output are:

- i. **Beekeeping.** 250 market vulnerable farmers will be trained and supported with grants for beekeeping equipment. The project initially will support demonstrations that will be held in 10 locations with pilots of 16 beehives each including equipment such as smokers and smoking suits. Promoting beekeeping as a means of climate change adaptation will have multiple benefits as it improves income through added value processing as beeswax to make candles, soap etc.; it also provides improved pollination and traditional medicinal benefits.<sup>13</sup>
- **ii. Mushroom cultivation** will be promoted as part of the package of complementary, non-competitive climate change adaptation income diversification jobs. Mushroom cultivation can directly improve livelihoods through the generation of fast yielding economic, nutritional and medicinal contributions.<sup>14</sup>
- iii. **Greenhouses and orchards.** Closed water system greenhouses and orchards promoted in regions will provide for improved food security, sustainable water usage, job creation and function as a climate change safety net.

\_

<sup>&</sup>lt;sup>13</sup> FAO, 2011. Diversification booklet 1: Beekeeping and sustainable livelihoods (second edition). ISSN 1810-0775

<sup>&</sup>lt;sup>14</sup> FAO, 2009. Diversification booklet 7: Making money by growing mushrooms.

## **B. Project Benefits**

#### **Social Benefits**

- 75. The Adaptation Fund project will generate social benefits by building resilience to climate vulnerability into the promotion of investments and activities aimed at enhancing and/or creating linkages between targeted vulnerable households, SPs and dairy aggregators along the dairy value chain. Georgia is a lower middle-income country suffering from persistently high poverty, high levels of rural poverty, and youth- and gender-disaggregated unemployment with a significant proportion of youth working in agriculture. The added impact of climate change on the sector means that smallholders and many youths are being pushed out of the dairy value chain. Within this context the project will target 3,900 market-vulnerable dairy producers, or 12,870 people (average household is 3.3 GEOSTAT), and it will also help 1900 households through establishing 76 PUAs for the rehabilitation and climate resilience of the pastures. To ensure youth inclusion the project will set targets of 50 percent participation as PUA members, and 100 percent as SPs, in providing climate-smart mechanisation. The added value of youth inclusion beyond economic empowerment is the increased ease with which younger people adopt new technologies.
- 76. The project will further target the landless rural poor. 36 percent of poor households report no land ownership, and 50 percent of landless are extremely poor. Poor households in general do not hold cattle, and only 16.5 percent of those living below the poverty line own cattle, with no more than three heads. The project will support 620 non-commercial rural households with 250 pilot complementary, non-competitive, non-extractive livelihood projects to relieve pasture overgrazing. In doing so, it will prioritise women and youth to encourage and nurture new micro-enterprises to develop new additional sources of income and become producers of alternative commodities with growth potential or SPs for the wider community.
- 77. The gender-sensitive approach adopted by the project in targeting 30 percent women that is reflective of the 30 percent of woman-headed family holdings (Agricultural Census, 2014). Women are a vulnerable group that crosscut all types of beneficiaries. They play an important role in livestock rearing at the household or farm level, although mostly as labour; women are present among commercially-oriented farms in Georgia, as well as among SPs and as small-scale producers, especially in supporting premium quality cheese production. As with youth, women experience difficulties due to patriarchal attitudes, with limited access to decision-making at the family- and community-level, and limited resources and assets to increase and improve production.

#### **Economic Benefits**

78. The project targets the vulnerable youth and women as well as the landless rural poor with enterprising activities aimed at climate-resilient economic regeneration and sustainable environmental management. Economic benefits will mostly be generated by making the livelihoods of local communities more resilient to climate change, by improving the productivity and climate resilience of the pastures, and by creating economic opportunities through resilient eco-businesses. In doing so the project will target 3900 market-vulnerable dairy producers; it will create 30 percent of jobs for youth and 30 percent for women, support 3800 jobs for the 76 PUA's, create 250 youth jobs in alternative livelihood activities, and 1900 will benefit from the improved pasture productivity.

## **Environmental Benefits**

- 79. IFAD is committed to enhancing environmental sustainability and climate resilience in small-scale agriculture, promoting the sustainable natural resource and economic base for rural people that makes them more resilient to climate change and environmental degradation. Climate adaptive and environmental benefits are built into the DiMMA project through Adaptation Fund support mitigating the identified adverse environmental and climate risks and helping beneficiaries adapt to the adverse impacts of a changing climate. The activities of the DiMMAdapt project are a product of the screening by IFAD of DiMMA through its Social Environmental and Climate Assessment Procedures (SECAP).
- 80. The SECAP assessment was carried out during the IFAD design missions by the Adaptation Fund team, that analysed and identified the environmental problems and risks posed by climate change. Based on the SECAP and other assessments undertaken during the preparation of the concept note and design of DiMMA the programme's climate risk was rated as moderate due to the exposure of Georgia's agricultural sector to historical and predicted variabilities in temperature and rainfall. It identified the risks and challenges from changing rainfall patterns causing historical trends such as the increased prevalence of droughts and flooding, landslides, reduced soil permeability and resulting topsoil erosion.

- 81. The objective of DiMMAdapt is to ensure that the challenges identified in the SECAP are fully addressed and integrated into the IFAD DiMMA project. This will be achieved through interventions that both improve the environmental and climate resilience and resulting productivity of the pastures. It will also support the economic base of the rural poor and vulnerable target groups, helping them find alternative sources of income that reduce the pressures on the ecosystem services provided by the pastures, making them more resilient to the climate shocks. Through promoting the rehabilitation of 9,500ha of degraded pastures, the project will also contribute significantly to the sequestration of carbon. As shown in annex 5, it is estimated that the DiMMAdapt project will offset 521,685 tCO<sub>2</sub>eq throughout the project cycle. As a measure of comparison, a hypothetical worst-case scenario increase of 1,000 cows would contribute 5,927 tCO<sub>2</sub>eq during the project cycle. <sup>15</sup>
- 82. Sustainable community-based environmental natural resource management (ENRM) measures to reduce risks related to climate change, will be one of the main benefits of the project. It will achieve this through raising the environmental awareness of the communities directly dependent on the pasture eco-services through field demonstrations and capacity building by SPs. The long-term environmental benefits will be ensured by demonstrating the importance of sustainable ENRM, but also the training of the PUA's to design PMPs. The environmental benefits of the sustainably managed pasture land will be ensured through the resulting pasture assessment maps; vulnerability assessments; annual pasture use plans; and pasture improvement plans. They will result in the restoration of 9,500ha of degraded pastures through fencing, improved vegetative cover, improved fodder management and introduction of resilient plant species, including highly resilient and diverse native plant species tolerant to drought; water management measures for both water conservation and restoration of water points, but also the DRR of flooding events through increased vegetative cover and better river management against flooding.
- 83. The second main environmental benefit will be two-fold. The project will focus both on strengthening the economic base of the rural poor to build resilience against climate shocks by reducing their dependency on the pasture eco-services through alternative incomes; and promote energy efficient mechanisation of the dairy value chain through milk pre-cooler heat exchangers and solar power technologies.

## C. Cost Effectiveness

84. The Adaptation Fund project will be a blended project, fully integrated into the IFAD supported "Dairy Modernisation and Market Access Programme (DiMMA)" it will benefit from sharing resources and structures. This partnership will boost the cost-effectiveness of both interventions, particularly as there will be a common management structure and a linked M&E framework. Other benefits expected are improved coordination and communication, the application of common procurement and supervision procedures (reducing costs); also, the implementation of complementary project interventions in the project districts. In financial terms the IFAD loan for DiMMA will cover a total of around USD 1,160,000 in management costs as shown in the table below. These management actions will serve both DiMMA and DiMMAdapt.

Table 5 Table showing cost savings for fixed costs

Costs	Unit	Quantity	Cost per unit USD	Standalone fixed costs USD
PMU salaries				
Project manager	Person / month	12 x 4 years	2,950	141,600
Finance manager	Person / month	12 x 4 years	2,832	135,936
Accountant	Person / month	12 x 4 years	2,124	101,952
Procurement specialist	Person / month	12 x 4 years	2,006	96,288
M&E specialist	Person / month	12 x 4 years	2,006	96,288
KM and gender specialist	Person / month	12 x 4 years	2,006	96,288
Infrastructure engineer	Person / month	12 x 4 years	2,006	96,288
Sub-Total				764,640

<sup>&</sup>lt;sup>15</sup> For a more in-depth analysis please refer to principle 11 under ESMP, annex 3

20

Costs	I linit   ()liantity   '	Standalone fixed costs USD		
Operating costs – Office				
PMU office rent and annual utilities	Month	12 x 4 years	5,900	283,200
Regional office rent and annual utilities	Month	12 x 4 years	767	36,816
LCOs rent and annual utilities	Month	12 x 4 years	590	28,320
Sub-Total				348,336
Operating costs – Transport				
Transportation costs for coordinators & facilitators	Vehicle / yr	5 x 4 years	1,000	20,000
Fuel allowances PMU	Litres	7,000 x 4 years	1	28,000
Sub-Total				48,000
Total				1,160,976

- 85. The DiMMA project uses blended finance allowing it access different sources of funding in the form of private investments, concessional loans to the GoG, GoG co-financing and the Adaptation Fund grant. The private investments will focus on areas including equipment and productive commercial facilities and animal health; and the loans and co-financing will support value chain organisation, facilitating and incentivising private investment, supporting extension services and infrastructure. The cost-effectiveness of the partnership with DiMMA means that the Adaptation Fund will benefit from the blended finance and that the grants can be targeted where it is needed, namely in facilitating adaptive innovation, targeting activities that countries would be reluctant to take out loans for such as support the collective management of pastures.
- 86. As shown in table 6 below, the cost-effectiveness of the Adaptation Fund project is present throughout all the project's components and activities. It aims to create an enabling environment for a long-term sustainable approach to climate change adaptation for the pasture resources in the Imereti, Samegrelo-Zemo Svaneti and Samtskhe-Javakheti regions upon which the dairy value chain depend. It will achieve this in component one through outreach activities, demonstrations and by providing the beneficiaries with the required tools through capacity building and making use of the network of 76 PUAs set up by the IFAD DiMMA project, it will also cost-effectively make use of community volunteers for coordination with the SPs, adding to the sense of beneficiary ownership. The beneficiaries will learn how to map and monitor the pastures as well as design and implement PMPs.
- 87. The project will build on this cost-effective approach to implement sustainable low-cost no-regret measures to manage the natural resources and build climate resilience into the dairy value chain, hereby increasing productivity for long-lasting results. In component one the project will also upscale and develop further the previous AMMAR project that has planted 40,000 trees for 26 km x 20 meter of windbreaks to prevent soil erosion. In Dimmark will adopt the most efficient and cost-effective, nature-based approach through the planting of trees, fodder and general vegetative cover for pasture restoration and water management improvement, thereby increasing water retention and decreasing evaporation. The project will increase yields through the planting of climate tolerant and highly diverse plant species; manage floods with riverine vegetation to strengthen flood defences; and plant trees as windbreaks to prevent soil erosion, but also to prevent mudslides and floods. Further cost-effective measures to adapt are livestock shelters for the increased frequency and intensity of heatwaves; and fences for shade and wind breaks.

.

<sup>&</sup>lt;sup>16</sup> Refer to Annex 4 for a summary of AMMAR achievements

88. Ensuring local ownership is a sustainable and cost-effective approach. The project will achieve this by developing an economic-based model to conservation and climate change adaptation in component two. By empowering the target groups through economic incentives for conservation and by educating them on the positive role that a sustainable natural resource management approach can have on improving resilience and long-term productivity, the project will ensure that those who depend on the pasture ecosystem services will, out of necessity, also become its stewards. This approach is cost-effective due to the high potential for a return on investment through job creation and it will be further strengthened as the pressures on the eco-services and its climate resilience capacity are relieved as beneficiaries diversify into alternative forms of income such as beekeeping, mushroom production, greenhouses and orchards. The project will also be piloting the introduction of climate-smart technologies. The introduction of milk pre-cooling heat exchangers and solar energy will improve the quality of the dairy products while reducing production costs but also the carbon footprint of producers. The potential for replication among the community is high which helps make this a cost-effective activity.

Table 6 Table measuring cost-effectiveness through business as usual vs AF additionality

#### **Business as Usual**

### **Adaptation fund Additionality**

Component 1: Climate-proofing pastoral ecosystem services (water management, pasture regeneration, and disaster risk reduction).

Vulnerability of pastures: The historical climate trend has been one of longer dry periods and more intense rainfall leading to increased pasture vulnerability through increased flooding, soil erosion, mudslides and landslides that have adversely impacted the pastoral ecosystem services which the rural poor, including women, youth and the landless poor depend on for their livelihoods. Current pasture usage and management practices have a negative impact on animal productivity. It also exposes the pastures to overgrazing, land degradation and increases their vulnerability to effects of climate change.

Low productivity of dairy animals. Under a business as usual scenario, in the absence of AF additionality funding dairy cows would continue to remain of low productivity. This is caused by factors such as inadequate feeding of dairy animals which it is shown in paragraph 33, increases their GHG emissions; reduces the fertility of dairy cows; and reduces the genetic potential of animals. This is compounded by bad management of reproduction and short lactation period.

**GHG increases.** Possible increases in cattle numbers from DiMMA project.

- Awareness will be raised for 6,000 farmers in technological areas including improved fodder varieties, improved fodder production and conservation techniques for year-round production (silage making, for higher nutritional content, better nutrient preservation, more palatability to livestock); manure composting; the restoration of degraded pastures; water management measures; measures to mitigate against the increased prevalence of torrential rain; and the restoration of riverine vegetation.
- The project will train and provide technical backstopping to the 76 PUAs as well as smallholder and progressive farmers in the designing of the climate resilient PMPs. Areas will include:
  - Designing of community-based pasture assessment maps;
  - Vulnerability assessments; annual pasture usage plans; pasture improvement plans; forage production and conservation as a means to build climate resilience;
  - Water management measures for pasture resilience;
  - Restoration of degraded pastures;
  - Restoration of riverine vegetation.
- A baseline study will be carried out in the first year of project implementation to establish future monitoring and impact assessment benchmarks.
- 9,500 ha of pastoral land will be rehabilitated and managed benefitting 3,800 households and sequestering 521,685 tonnes of CO<sub>2</sub> equivalent GHGs (tCO<sub>2</sub>eq)<sup>17</sup>. The Adaptation Fund will support the restoration of degraded pastures; the management of torrential rain; restoration of riverine vegetation; fodder and silage production.

22

<sup>&</sup>lt;sup>17</sup> Please refer to principle 11, section K and annex 5 for more detailed analysis.

Business as Usual	Adaptation fund Additionality		
	- DiMMA cattle numbers will be monitored and		
	management plan offsetting any inadvertent increases that would contribute to the GHG		
	increases that would contribute to the GHG		
	<mark>increases.</mark>		

### Component 2: Supporting the climate resilience of market vulnerable smallholders.

Milk Processing. Most of the local milk (around 600M litres) is currently transformed by the farmers themselves. A very limited percentage of the locally produced milk (75 M ltrs) is processed in formal processing units with industrial processors mostly using milk powder while medium scale processors focus on cheese production that requires local milk. Without Adaptation Fund support DiMMA will promote the development of processing units without the additionality of reducing GHG through the promotion of innovative renewable energy solutions.

Income diversification. Several macro trends, of which the most important are climate change and EU approximation, will inevitably push a number of smallholders out of - and may prevent youth from choosing or finding employment in - the dairy value chain. Adaptation Fund additionality provides for alternatives to the dairy sector for the climate vulnerable and addresses the need for a more diversified and resilient rural economy, reducing the risk of income loss at household and community levels, while also encouraging climate vulnerable smallholders to opt out of the dairy sector.

- Adaptation Fund will support awareness raising pilots for 3900 vulnerable market dairy producers for innovative energy and money saving technologies that will reduce the GHG impact of the dairy value chain. The energy demand from instantly cooling fresh milk to 4°C will be met from renewable energy sources.
- 250 market vulnerable farmers will be trained and supported with grants for beekeeping equipment. The project initially will support demonstrations that will be held in 10 locations with pilots of 16 beehives each including equipment such as smokers and smoking suits.
- The Adaptation fund will support job creation and diversification away from the dairy sector for the smallholders through promoting mushroom cultivation and Greenhouses and orchards. The exact number will be determined on an on-demand basis and budget restrictions.

## D. Strategic Alignment

- 89. Georgia is a signatory to several international conventions, including the UNFCCC, the Kyoto Protocol, and the United Nations Convention on Biological Diversity (UNCBD). These conventions have been ratified into national policies and action plans to which the project is aligned in order to build climate change adaptation and resilience into the dairy value chain and natural resources management, as described here below.
  - **UNFCCC.** In alignment with the recommendations made in Georgia's Third National Communication (TNC) to the UNFCCC, the project will:
    - Reduce the risk caused by climate change such as mudflows by engaging the local population in the implementation of preventative measures to reduce the risk of mudflows.
    - Raise the awareness of the local population and local government on their role in effective implementation of measures against mudflows.
    - Support DRR through developing the monitoring capacity of local populations.
    - Promote the development of farmer's associations.
    - Facilitate of all kinds of windbreaks.
    - Introduce measures to assess and combat drought and reduced precipitation.
    - Provide riverbank protection measures for reducing flood and flash flood risks;
    - Promote the vegetative reclamation of abandoned and eroded lands;
    - Develop a portfolio of activities to reduce risks for the development of animal husbandry in conditions of global warming (pasture management, improved animal feed).

- National Biodiversity Strategy and Action Plan II (NBSAP II) 2014-2020. The NBSAP II follows on from the original that was a product of the 10th Meeting of the Parties to the Biodiversity Convention. The NBSAP II defines a six-year action plan in the sphere of biodiversity protection and reasonable use of biological resources. The project is aligned through promoting stabilised ecological systems, natural habitats, species, endemic/native varieties and breeds, through the implementation of in-situ and ex-situ conservation activities; raising public awareness on the value of the country's natural heritage and the importance of its preservation for future generations; promote sustainable practices applied in agriculture, that minimise the impact on biodiversity, maintaining the wildlife of farmlands and the rich agrobiodiversity of the country, whilst contributing to the welfare of local communities.
- National Gender Action Plan (NGAP) 2018-2020. The NGAP follows on from the 2016-2017 action plan and the relevant goal to the project is to increase participation of women at decision making level. The project will be aligned through the promotion of at least 30 percent women participation throughout all activities and in decision making processes. Young women will be further encouraged together with their male counterparts by setting the youth gender ceiling at 40 compared to their male counterparts. This has been done to ensure a greater level field as women are faced with more family responsibilities that keep them out of the labour market. The patriarchal biased system also discriminates against women whereby they are paid less on average.
- Climate resilient poverty alleviation. The project is aligned with the GoG programme operated by the ACDA, and the APMA, to alleviate poverty and boost production. The ACDA and APMA collectively operate grants aimed at inter alia beekeeping and dairy production through Agricultural Cooperatives, offering matching grants for purchasing dairy production equipment with special programs targeted at dairy processing and pasture management. Also, Enterprise Georgia facilitates private sector development, offering financial and technical assistance to SMEs. It facilitates access to finance by bank loan interest rate subsidies and partial collateral guarantee of new investments. The Adaptation Fund will support the promotion of climate change adaptation and reduce stressors on pasture ecoservices in line with national programmes for poverty alleviation and productivity improvement ensuring long-term sustainability.
- Agricultural Development Strategy (ADS) 2017-2020. The Ministry of Environmental Protection and Agriculture (MEPA) through the ADS aims to improve food security by monitoring the food security situation in-country and providing support to subsistence farmers to reduce their risk; by supporting further commercialization of the agriculture sector and facilitating increase of income from farm wages; by raising the level of food self-sufficiency in Georgia. DiMMAdapt is in alignment with the 20 basic recommendations developed by MEPA on food security and nutrition, and the Food Security Bill, submitted to Parliament in July 2017 and that further reinforces the Government's commitment towards these issues.

#### E. Standards

- 90. As an integral part of the IFAD DiMMA project, the Adaptation Fund financed component is the result of IFAD's Social and Environmental and Climate Assessment Procedures (SECAP) screening process. Moreover, all IFAD supported projects are appraised before approval. During appraisal, appropriate experts and stakeholders ensure that the project has been designed with a clear focus on agreed results. The appraisal is conducted through the formal meeting of the Quality Evaluation Committee established by IFAD. The committee members are independent in that they should not have participated in the formulation of the project and should have no vested interest in the approval of the project. Appraisal is based on a detailed quality programming checklist which ensures, amongst other issues, that necessary safeguards have been addressed and incorporated into the project design. The project also adheres to the Social and Environmental Policy of the Adaptation Fund.
- 91. The project will not need to comply with any national technical standards such as for environmental assessment, building codes, etc. It will furthermore respect and adhere to the national laws and codes of the GoG, in particular the project will comply with the following GoG laws and codes:
  - Law on Food Safety, Veterinary and Plant Protection (No. 2285 of 17 April 2014). The purpose of this law is to protect human life and health, consumer interests, animal health and welfare, and plant health as well as to define the unified principles of state regulation and to form an effective system of state control in the fields of food/feed safety, veterinary and plant protection. The project will ensure alignment with this law in component one through the

promotion of fodder diversification and improved conservation methods that will ensure better livestock health through improved animal nutrition and general animal health.

- **Gender Law** (No. 2394 2 May 2014). This Law ensures that there is no discrimination in any aspect of life, creating the proper conditions for the realisation of equal rights, freedoms and opportunities for men and women and prevent and eliminate any discrimination. The project will be aligned with this law through its gender targeting strategy that will set a minimum 30 percent target of women participation. The definition of youth will also be set at 40 for women and 35 for men so as to create a more level field for women who often have to opt out of economic activities due to their responsibilities for childcare.
- Law on Water (No. 494 25 March 2013). The legislation intends to protect water bodies and ensure the rational use of water resources considering the interests of present and future generations and the principles of sustainable development. Through the promotion of nature conservation as forms of DRR component one aims to retain water in soil; improve drainage; promote water spring restoration; and shade through reforestation in water points.
- Law on Environmental Impact Permits (No. 5602 01 January 2008). This law regulates any organised activity or action which poses a threat to human health or life.
- Code of Good Agricultural Practices CGAP (GoG 2007). The code contains legal obligations, recommendations and practical advice envisaged for individual growers and farmers, large agricultural companies, agriculture service and extension employees and for everyone who is involved in agricultural production and preservation of the rural environment. Through partnership with IFAD and its experience of successful project implementation in Georgia, DiMMAdapt will ensure adherence to the CGAP.
- Law on Agricultural Land Ownership (No. 389 14 June 2000). The law provides a legal framework for farming organised on rational land use, and improve agrarian structures, to avoid the fragmentation and inappropriate use of land.
- Forest Code (22 June 1999). The Forest Code of Georgia establishes legal grounds for conducting tending, protection, restoration, and use of the Georgian Forest Fund and its resources. It conserves and protects unique natural and cultural environment and its specific components flora and fauna inclusive, biodiversity, landscape, cultural and natural monuments located in forests, and the endangered plant species; regulating harmonized interrelations between these components. The project will ensure adherence to the forest code through the design and development of the PMP's that will promote the conservation and regeneration of natural landscapes used as pastures, including forests.
- Law on Environmental Protection (10 December 1996). The law ensures the protection of the environment and rational use of nature by the state, as well as to provide an environment harmless for human health, in accordance with ecological and economic interests of society, taking into consideration the interests of current and succeeding generations. Environmental protection is the main objective of the DiMMAdapt project, this will be achieved in multiple approaches including through awareness raising demonstrations, training, the development of PMPs to ensure pasture and fodder conservation, increased productivity but also DRR with reduced flooding, mudslides and general land degradation.

## F. Duplication

92. Following in-country consultations the project design missions verified that there is no risk of duplication with other projects or programmes. The AF project is a result of a thorough national assessment of the climate change adaptation needs and recommended course of action, that have been presented in the Climate Change National Adaptation Plan (CCNAP). The CCNAP was a product of the IFAD / GEF project Enhancing Resilience of Agriculture Sector in Georgia (ERASIG) that built climate change resilience into IFAD's preceding project: the Agriculture Modernisation, Market Access and Resilience Project (AMMAR). The needs assessment process from these IFAD and GEF projects and the detailed analysis of the synergies and potential overlaps with other projects, as displayed in the table below, shows that the majority of the projects and initiatives have either already been completed or do not overlap geographically with the project area of intervention. Drawing lessons learned from thematically relevant projects in different regions to the DiMMA / DiMMAdapt, is challenging as the climate modelling predicts that each region in Georgia will be impacted differently by climate change.

Table 7 Comparative and synergies table with other projects and partners.

Other Projects / Partners	Summary	Geographic overlap with proposed project area of intervention	Synergies with the proposed project.
IFAD / GEF-SCCF (USD 5.3m) "Enhance Resilience of Agriculture Sector in Georgia (ERASIG)". 2015 - 2018	The project aims to enhance the adaptive capacity of farmers to climate risks through resilient agricultural systems.	National project with regional overlap in all regions: Imereti, Samegrelo- Zemo Svaneti and Samtskhe- Javakheti	Improving water availability and smallholders' income through investments in climate-resilient systems and technologies. Although no overlap in the type of technologies.
IFAD / GEF / MoA / Ministry of Environment and Natural Resources Protection. Climate Change National Adaptation Plan (CCNAP) for Georgia's Agricultural sector. 2017	A knowledge product of the IFAD/GEF ERASIG project providing climate change impact analysis and recommendations for the Pasture ecosystem services, the livestock farming sector and other agricultural products.	Positive overlap with all regions: Imereti, Samegrelo- Zemo Svaneti and Samtskhe- Javakheti	The activities of DiMMAdapt are based on the recommendations by the CCNAP on building climate resilience into Georgia's pastoral ecosystems and livestock farming sectors.
EU-funded and implemented by UNDP (USD 1.4m) "Sustainable management of pastures in Georgia programme" 2013 - 2016	Restoration of 4000ha of degraded pastures. Pilot farms established to demonstrate sustainable pasture management. Establishment of veterinary service for 30,000 sheep.	No regional overlap	
SDC funded (CHF 5m) programme "Market Opportunities for Livestock Innovators (MOLI) 2011-2018	Reduction of rural poverty by using a Making Markets Work for the Poor (M4P) approach in livestock, milk and meat sectors.	No regional overlap	The programme worked with veterinarians, artificial insemination providers, feedstuffs, fodder, seeds, fertilizer and other supporting functions in the market system, and milk processors.
EU-funded and implemented by World Vision (USD 0.8m) "Economic development for IDPs in Georgia" 2010-2012	10 demonstration plots established for beekeeping, soil farming and animal husbandry.  10 demonstration plots for food processing facilities.	No regional overlap	The use of demonstration activities to promote beekeeping and food processing facilities.
DANIDA-SDC (CHF 11m) "Rural Economic Development in southern Caucasus" (RED) 2012-2017	Strengthen the Potato and Dairy Value chains through the introduction of modern technologies, business practices, marketing tools, public awareness/promotion and internationally-recognized quality standards in order to enhance the financial viability of the potato and dairy/livestock sectors, increase incomes	Samtskhe- Javakheti	The project introduced modern dairy technologies to contribute to economic development.

Other Projects / Partners	Summary	Geographic overlap with proposed project area of intervention	Synergies with the proposed project.
EU (EUR 102 million) "European Neighborhood Programme for Agriculture and Rural Development" (ENPARD) 2013- 2020	Main goal is to reduce rural poverty. Programme assistance is provided to the government and also to NGOs working directly with communities on the ground.	Country-wide programme	Poverty reduction.
EBRD Implemented by UN Food and Agriculture Organisation - FAO (USD 5m) "Improving food safety in Georgia's dairy sector" 2016-2017.	The central component of the programme is training and knowledge transfer to farmers in the dairy sector including encouragement of investments to the sector.	No regional overlap	Training and knowledge transfer to farmers in the dairy sector and encouraging investment.
GoG Agricultural Cooperatives Development Agency (ACDA)	Supports cooperatives through inter alia grants and subsidies for improving and increasing milk and dairy production, streamlining milk collection and processing, upgrade quality of milk and dairy products, cattle breed improvement. Provides capital investment and technical assistance to agricultural cooperatives for equipping them with modern milk collection and processing infrastructure; for purchasing laboratory equipment to control raw milk and necessary equipment for artificial insemination to improve breeds.	Country-wide	Supporting farmers with technological upgrades for improved milk collection, processing, technical assistance and artificial insemination for improved breeds.

## G. Learning and Knowledge Management

- 93. Learning and knowledge management are integrated throughout the project from its inception. The project is based on a knowledge product of the IFAD/GEF ERASIG project: The Climate Change National Adaptation Plan. The CCNAP analysed and produced recommendations on the impact of climate change inter alia on both pastures and on livestock farming. The sustainability of AF investment rests on capacity building provided by the SPs in training PUAs in pasture assessment and mapping and management, forage production and conservation. As a result of this learning, the project will generate knowledge through the designing of community-based pasture assessment maps, vulnerability assessments, annual pasture use plans, pasture improvement plans and ultimately the Pasture Management Plans. The project will also actively engage in outreach activities through demonstrations that will increase awareness, these will be in: (i) fodder production; (ii) fodder conservation techniques; (iii) manure management; (iv) energy-saving, climate-smart pilots; and (v) collective pasture management. The outreach staff will comprise 30 percent women to ensure that the women's perspective is adequately upheld and promoted and that women beneficiaries do not feel excluded
- 94. DiMMAdapt will benefit from the cost-effectiveness of being fully integrated with DiMMA and the knowledge management component thereof, that will be managed by the M&E officer as part of the DiMMA KMS. The KMS for DiMMA will be further defined in IFAD's Project Implementation Manual (PIM), but will include the knowledge material generated from DiMMAdapt. These will include the CCA and gender awareness raising leaflets and visual learning material that will be produced as part of the demonstrations under component 1. They will be distributed widely among the participants as well as at DiMMA stakeholder platforms comprising representatives of all types of cluster

- stakeholders including beneficiary farmers, processors and service providers who meet the eligibility criteria of the DiMMA programme, in particular young people and women. Additionally, the M&E officer will also oversee the completion of the impact assessment at the end of the project cycle that inter alia will also collect stories, lessons learned and best practices for future upscaling.
- 95. The results, lessons learned and best practices generated from DiMMAdapt will have an enhanced impact as they will contribute directly to the DiMMA national dairy policy dialogue forum through the Ministry of Agriculture (MoA). This will bring together representatives of Government, producers, Georgian Farmers' Association; national level service providers; processors, research institutions; NGOs and donors and the costs of which will be supported by DiMMA. The forum will promote an innovative nationwide dialogue for better regulation of pastures and rangeland ecosystems but also crucially, for the development of a Climate Change Adaptation strategy for the livestock sector if accepted by the government, policy topics will include climate change adaptation/mitigation, gender awareness raising, disaster risk reduction and environmental sustainability.

## **H. Consultative Process**

- 96. The design of the DiMMAdapt and DiMMA projects happened over the course of two design missions, the first one in October 2017<sup>18</sup> and the second in March 2018. The eleven-strong team of IFAD specialists and consultants met with stakeholders at national, international and beneficiary levels. These included representatives from the Department of External Relations, Ministry of Environmental Protection and Agriculture (MEPA), Ministry of Finance (MoF), and Ministry of Regional Development, municipalities and local government.
- 97. The project design team had a gender specialist that implemented a gender and youth sensitive consultative approach and the design team's schedule (including a gender specialist) was arranged around communities' needs at times of day they suggested. The project proposal was developed through a gender and youth sensitive participatory approach and the field survey focus groups assisted the development of interventions and the activities were designed based on local community concerns.
- 98. The team met and discussed with inter alia a broad selection of women groups (presented in Annex 2), international donors and development partners: the European Bank for Reconstruction and Development (EBRD), the Swiss Agency for Development and Cooperation (SDC), the Swedish International Development Cooperation Agency (SIDA), the French Embassy, the Food and Agriculture Organization (FAO), the United Nations Development Programme (UNDP), Mercy Corps, the Cooperative for Assistance and Relief Everywhere (CARE), the EKS-HEPER and Oxfam. While in field in rural Georgia, the team visited and met with large and medium/small-scale dairy processors, commercial banks and microfinance institutions, service providers, farmer cooperatives/producer associations and smallholder farmers (see figure 8 below for the locations visited in the 3 regions of the project).
- 99. During the course of the field visits' interviews, many smallholder farmers mentioned that they face difficulties in accessing credits resources either because they consider them to be very expensive (28 percent interest rate for micro finance loan), they lack appropriate collateral, or they have difficulty with submitting all required documentation. Women and young people face specific challenge accessing loans, since banks' collateral requirements are high and due to the patriarchal traditions, especially in rural areas, mostly male heads of households are holders of property, and permission would be required to pledge these assets as collateral, which is often not possible to obtain. These concerns have been integrated into the DiMMA design of which the AF funded pasture grants will be part of.
- 100. Free, Prior and Informed Consent (FPIC) <sup>19</sup> and do no harm principles. The consultative process during design and implementation has and will follow the FPIC and do no harm principles. Adherence to the FPIC principle needs to be assured before supporting any development intervention that might affect the land access and use rights of communities, IFAD will ensure that their free, prior and informed consent has been solicited through inclusive consultations based on full disclosure of the intent and scope of the activities planned and their implications.
- 101. The project will also adhere to the "do-no-harm principle" at all times. A broad range of development interventions, particularly those concerned with agricultural intensification, such as irrigation or technology-based agricultural production, and those focused on afforestation or rangeland

.

<sup>&</sup>lt;sup>18</sup> List of persons met available in Annex 2

<sup>&</sup>lt;sup>19</sup> Adapted from UN Permanent Forum on Indigenous Issues (UNPFII), 2005, Report on the International Workshop on Methodologies Regarding Free, Prior and Informed Consent and Indigenous People

management, effectively add value to land. Under such circumstances, there may be the risk that the rural poor, especially women, may lose out to more powerful groups. The project must be designed and implemented in such a way that it 'does no harm' to the land tenure interests of the rural poor, especially those of women, other vulnerable groups. Careful measures will always be considered to avoid elite capture or forced displacement of people, and to address conflicting claims.

Figure 8 Diagram of locations visited by IFAD and AF design team.



## I. Justification for Funding

102. This project functions as additional climate adaptation financing to build resilience to climate change variability into the IFAD baseline dairy value chain investment. It aims to promote a shift away from the baseline scenario characterised by an over-dependency of the dairy value chain on pasture ecoservices that are in turn being degraded both by direct anthropogenic pressures as well as those from an increasingly variable climate. The table below outlines the baseline and the alternative adaptation scenario, the Adaptation Fund will help materialise.

Table 8: Table showing the baseline and alternative project benefits.

#### **Baseline scenario**

Increased periods of drought. Significant decreases of overall annual rainfall have already been observed at local level in most of the municipalities. Since 1981 there has also been a marked decrease in snow cover during winter snowy months. Climate models predict higher temperatures in the whole country and less rainfall especially during summer months, with higher probability of drought in those areas with higher maximum number of consecutive dry days.

Observations on cattle watering in hot summer days found that with temperature increases (30–38C), animal water supply in June-September decreased. Rainwater ponds (which are often the only source of watering) are gradually decreasing or are generally drying out. The remaining ponds are also often polluted due to a high concentration of animals.

In conditions of water scarcity, milking productivity decreases by 22.5 percent. Under normal conditions milking produces 3.2 litre per day, while in periods of reduced water this is reduced to 2.5 litre/day. A general decrease in rainfall also causes the drying out of grassed and resulting pasture degradation.

# Alternative Adaptation Benefits of Adaptation Fund Project.

The project will equip the PUAs with the knowledge and technical capacity to sustainably assess, monitor and manage the pastures through the designing and implementation of the Pasture Management Plans.

Through the PMPs the project intends to adapt to the changing climate and mitigate against any adverse impact of reduced precipitation and increased temperatures. These will include the construction of shade points to provide relief for the livestock as will the, improved drainage for soil water retention.

The project will also pilot new resilient fodder plant species, including highly resilient and diverse native plant species tolerant to drought, fodder conservation, and silage techniques that will increase the productivity of the pastures.

The project will also address the threat that climate change poses to milk production, through the promotion of climate-smart technology pilots. The milk pre-cooling heat exchanger pilots will increase the quality of the milk produce offsetting reductions in production, but also come with environmental cost-effective and sustainable benefits. The energy requirements will be met through renewable solar power which will reduce the carbon footprint.

### **Baseline scenario**

## Alternative Adaptation Benefits of Adaptation Fund Project.

Increase of torrential rain and flooding. Research shows a significant increase in heavy rainfall events (>50mm/day) during summer season for the period 1981-2016 in the 4 regions of the programme.

The impact on the steep slopes of the Alpine pastures, means that the area is affected significantly by topsoil erosion and denudation causing decreased meadow/pasture productivity.

Through the design and implementation of the PMPs, the project will promote a DRR approach to reduce soil erosion, the risk of flooding and mudslides. This will be achieved through cost-effective and no regret nature based measures. The PUAs will be equipped with the tools to assess, monitor and implement PMPs that will include the planting of bushes and trees to protect against soil erosion and function as barriers against storms and high winds, they also serve as a possible source of byproducts such as fruit, berries, fodder and wood. River flood waters will be managed through the restoration of riverine vegetation as barriers against floods, to reinforce river banks and function as sources of fodder.

Climate change impact on livestock. Changing climatic conditions will affect the high-productive breed of livestock, rather than indigenous species. The high productive species will be more susceptible to permanent nonspecific factors of resistance such as: the protective ability of the skin mucous membranes; the protective ability of normal microflora; phagocytosis and barrier function of a lymphatic system; humoral factors (lysozyme, complement, normal antibodies and others); Physiological factors (temperature, changing processes, and metabolism).

The DiMMA project will strengthen the adaptive capacity of the livestock to the increasingly variable climate. This will happen by supporting a programme of AI and crossbreeding of rustic breeds of cows resilient to climate shocks. The breeds being introduced are better suited to the local climate and suffer fewer complications from increasingly hotter climate and will increase the productivity of the pastures. The implementation of the DiMMAdapt ESMP will ensure that awareness is raised about the impact additional livestock have on GHG emissions and climate change.

**Pressures on pastures.** Sub-Alpine fields have been subject to increased grazing due to increases in population, putting added pressure on soils already degraded because of overgrazing and increased topsoil erosion.

The high mountain pastures are also under significant overgrazing stress. They are overloaded with cattle and goats causing added erosion and degradation of grass cover. Elementary plot-substitutive grazing regimes are not being followed and there are no pasture assessment and management mechanisms in place.

The project will address the overgrazing pressures by supporting the training of PUA's in pasture assessment and management. These will contribute to the comprehensive PMPs being implemented by the DiMMA project and will include areas such as vulnerability assessment, livestock inventory, pasture assessment map, annual pasture use plan and map, pasture improvement plan and infrastructure improvement plan.

The project will promote initiatives to manage the pressure stressors weighing on the pastures. It will achieve this through dual approach of piloting economic incentives to encourage the market-vulnerable smallholders not to depend on the pasture eco-services. The pilots will include beekeeping, mushroom growing, greenhouses, and orchards. By introducing fodder conservation and diversification pilots, the project will also improve the productivity of the pastures, thereby reducing the overgrazing pressures.

A significant by-product of the expected outcomes of the project in the rehabilitation of 9,500ha of degraded pastures is the sequestration of carbon. As detailed in principle 11 of section K and in annex 5, the AF funds will contribute to the sequestration of 521,685 tonnes of CO<sub>2</sub> equivalent GHGs (tCO<sub>2</sub>eq) during the project cycle. As a measure of impact, even a worst-case scenario increase of 1,000 cattle would only contribute 5,927 tCO<sub>2</sub>eq. While increases in cattle is not the objective, the pasture rehabilitation provides robust mitigation against any unintended increases in cattle numbers as a result of DiMMA.

## J. Project Sustainability

- 103. The project is based on, and is driven by, sustainability principles that are promoted throughout the project activities. The project's sustainability rests on beneficiary empowerment through: awareness raising; capacity building; economic incentives and job creation; cost-effective and environmentally friendly and long-lasting solutions to help restore, improve and/or protect the pasture eco-services; pilot projects for climate-smart technologies; and promote alternative forms of non-extractive income generating activities to build climate resilience to a climate event. The project long-term sustainability is ensured through the alignment of its activities to national programmes offering grants, subsidies, facilitated bank loan interest rates, collateral guarantees aimed at the activities promoted in the DiMMAdapt project.
- 104. Component one is rooted in the community through supporting the SPs to train beneficiaries and provide technical backup on how to design and implement the community-based Pasture Management Plans, including on how to develop pasture assessment maps; vulnerability assessments; annual pasture use plans; pasture improvement plans; forage production and conservation plans. The 76 PUA's will be given the tools and increased awareness on the importance of sustainable pasture ENRM towards building resilience to an increasingly variable climate and that this will provide a sustainable productivity improvement. The activities to be implemented by the PUAs will be based on cost-effective and sustainable no-regret nature based solutions through the planting of trees, bushes, fodder diversification and conservation, fences and general vegetative cover. These will provide sustainable solutions towards pasture restoration, water and fluvial management, to mitigate against increases in the number and temperature of hot days, increase in periods of drought, flooding, soil erosion and mudslides.
- 105. Component two focuses on developing a sustainable economic-based model to conservation and climate change adaptation. This will be achieved through creating jobs for the market-vulnerable smallholders that that don't depend on the pasture eco-services thereby relieving pressure on the pasture eco-services such as beekeeping, mushroom farming, and greenhouses and orchards. The project will also pilot climate-smart milk precooling heat exchangers, that will improve milk production and quality and is more environmentally-friendly than traditional methods. Solar power will also be introduced, all of which is both environmentally sustainable but also sustainable in the long-run as the likelihood of future adoption by producers is high.
- 106. The project exit strategy will be ensured through the sustainability of the project as farmers learn of the benefits of sustainable pasture management by seeing the impact in improved productivity through pasture rehabilitation and sustainable management. Equally as the market driven approach allows farmers to function independently, they will out of self-interest, provide essential self-reinforcing and lasting results. Policy actions emerging of the policy dialogue taking place through the DiMMA project will further strengthen sustainability.

## K. Environmental and Social Impact Risks

- 107. Much of the DiMMAdapt project has been based on the thorough national climate change adaptation assessment that resulted from the previous IFAD Agriculture Modernisation, Market Access and Resilience Project (AMMAR). As such, the project is fully aligned with the climate change needs and priorities of Georgia. Furthermore, the project has also benefitted from two environmental and social screening reviews. Firstly, the IFAD Social Environment and Climate Assessment Procedures (SECAP) ensured that the DiMMA project meets IFAD's environmental and social considerations by building environmental and social safeguards into the larger project through DiMMAdapt. Secondly, the DiMMAdapt project has also been screened against the fifteen Adaptation Fund Environmental and Social Principles (ESP) as well as an Environmental and Social Management Plan (ESMP) having been designed and fully integrated into the project.
- 108. The environmental and social screening overview presented in the table below shows that there are low to negligible risks related to the DiMMAdapt project. It recognises that there could be some risks related to increases in cattle numbers, but these have been addressed and integrated into the IFAD DiMMA project activities ensuring DiMMA and DiMMAdapt will not cause increases in GHG emissions. The risk assessment and management plan are detailed in section III ESP 11 and section IV of the ESMP in annex 3. The project has been categorised as a category B project as some minor risks have been identified and mitigation measures proposed. The assessment was also not able to determine the risks for ESPs 9,10 and 14 as the project sites have as yet not been defined. Section III and IV of the ESMP outline the management plan in place to ensure the risks are correctly identified and appropriate mitigation measures put in place.

ESP	Potential Impacts and Risks	Mitigation Efforts	Screening and ESMP
ESP 1	Compliance with the law positive impact: The project complies with all national relevant laws, regulations and technical standards. In the absence of national standards, the project will apply internationally recognized standards.		Not needed
ESP 2	Access and equity positive impact: The project design supports equal access to training and services, taking especially into account marginalised and vulnerable groups, namely women and youth.	<ul> <li>Project planning and designing is done in consultation and agreement with vulnerable groups.</li> <li>The project will ensure the selection process will be conducted without discrimination nor favouritism. It will focus on targeting the most vulnerable categories in society with quotas ensuring women participation across all activities as well as youth participation. The project will also directly target those climate vulnerable regions that are identified as being inhabited only by rural poor smallholder farmers.</li> </ul>	Not needed
ESP 3	Marginalised and vulnerable groups positive impact: The project specifically targets marginalised and vulnerable groups with an integrated gender and youth approach, who will benefit from climate-resilient investments.	<ul> <li>The project will set quotas of 30 percent for women participation as well as define young women as being up to 40 years old compared to 35 for men. This is designed to enhance female participation by creating a more level field as women are burdened with family responsibilities and consequently miss out from valuable years of work experience.</li> <li>Youth participation will be ensured through 50 percent participation in the PUAs and 100 percent in FLSPs.</li> <li>DiMMAdapt will ensure that it includes marginalised groups, such as IDPs and ethnic minorities addressing their specific needs and using appropriate outreach approaches, such as elaboration of programme materials in other languages, organizing information delivery to these groups. There will be specific efforts made in undertaking effective outreach efforts to increase awareness</li> </ul>	Not needed

ESP	Potential Impacts and Risks	Mitigation Efforts	Screening and ESMP
ESD 4	Lluman rights nocitive impact	and disseminate information among these groups on Programme's benefits and opportunities.  The policy and legislation development supported by DiMMA will ensure that all have fair and equitable access, as well as protected rights to these natural resources; that IDPs, ethnic minorities, women, youth and other vulnerable groups have representation or voice in decision making on allocation of pasture use rights.	Not needed
ESP 4	Human rights positive impact: The project is designed to respect and adhere to the requirements of all relevant conventions on human rights. IFAD is committed to support borrowers in achieving good international practices by supporting the realization of United Nations principles expressed in the Universal Declaration of Human Rights and the toolkits for mainstreaming employment and decent work.	<ul> <li>The project is designed to respect and adhere to the requirements of all relevant conventions on human rights.</li> <li>Any human rights violations will be reported by AF staff.</li> </ul>	Not needed
ESP 5	Gender equality and women's empowerment positive impact: The project will have specific gender targets and budget allocations, service providers with 30 percent women staff to ensure outreach to women and integrate gender aspects in all reports. The project will have an approach to encourage the inclusion of women and specific targets have been identified for them. The identification of assets, skills training and enterprise development would be designed to address opportunities of relevance for women.	<ul> <li>At least 30 percent of beneficiaries will be women. Women will also be considered young until 40 years of age (35 for men) to create a more level field in the labour market and compensate for family responsibilities and discrimination.</li> <li>The social inclusion strategy of DiMMAdapt aims to empower vulnerable women, youth and men smallholder farmers by expanding their economic opportunities, access to climate resilient technologies and technical knowledge in agriculture to better adapt to the challenges of climate change, and through the IFAD project, also to access youth and gender targeted credit.</li> <li>Implementers will be sensitised to the strategic interests and needs of smallholder farmers, women and youth; direct targeting through quotas to ensure participation in project—related</li> </ul>	Not needed

ESP	Potential Impacts and Risks	Mitigation Efforts	Screening and ESMP
ESP 6	Core labour rights positive impact: Relevant national labour laws guided by the ILO labour standards will be followed throughout project implementation. Employment creation enabling marginalized and vulnerable groups including unemployed youth and women to raise their income.	activities for women, youth and smallholders; appropriate mobilization and operational measures to address specific constraints faced by women, youth and poorer smallholder farmers; geographical targeting through selection criteria which prioritize youth, women and small-holder farmers and entrepreneurs from climate vulnerable and poorer areas of Moldova.  - Activities under project will create employment enabling marginalized and vulnerable groups including unemployed youth and women to raise their income.  - The relevant national labour laws guided by the ILO labour standards will be followed throughout project implementation.  - Positive discrimination in favour of women will be used to provide fair and equal opportunity to women who seek employment as labour and gain from wages earned.  - The project will not engage child labour in any of its activities. The prohibition of child labour will be part of the agreement with the beneficiaries and will be a nonnegotiable provision of the agreement.	Not needed
ESP 7	Indigenous peoples: Not applicable		
ESP 8	Involuntary resettlement: Not applicable The project does not involve any involuntary resettlement.		

ESP	Potential Impacts and Risks	Mitigation Efforts	Screening and ESMP
ESP 9	Protection of natural habitats positive impact: At project design the project is not able to determine the project areas and conduct a full risk assessment.	- Project activities are designed to not negatively affect any natural habitats. For each affected critical natural habitat in the project areas (if any), the PMU will provide an analysis on the nature and the extent of the impact including direct, indirect, cumulative, or secondary impacts; the severity or significance of the impact; and a demonstration that the impact is consistent with management plans.	Through the ESMP the project will identify if any protected natural habitat areas will be included in the project zones. In the unlikely event that this may be the case, the project will describe the location of the critical habitat in relation to the project and if absolutely necessary explain why it cannot be avoided, as well as its characteristics and critical value.
ESP 10	Conservation of biodiversity positive impact: At project design the project is not able to determine the project areas and conduct a full risk assessment.	- The PMU will identify and exclude protected areas as detailed in Principle 9 and will furthermore only utilise ingenious species, hereby mitigating any risk of species invasion.	Through the ESMP the project will identify if any protected natural habitat areas will be included in the project zones. In the unlikely event that this may be the case, the project will describe the location of the critical habitat in relation to the project and if absolutely necessary explain why it cannot be avoided, as well as its characteristics and critical value.
ESP 11	Climate change positive impact.  DiMMAdapt will not have any negative impact on climate change. There may however be a risk associated with DiMMA that cattle numbers could inadvertently increase as a result of the Al programme and improved access to marketing facilities and improved pastures. These could contribute to increases in GHG emissions. However, monitoring and response measures are in place should this be observed, and the sink effect of pasture restoration largely offsets this risk.	- While DiMMAdapt will not contribute to the activity related to artificial insemination, there is a small risk of inadvertent increases in cattle numbers by DiMMA. DiMMAdapt has developed a EMSP (in output 1.2.2 and ESP11 in annex 3) to monitor and report on any changes in GHG emissions and take corrective action should they be seen to increase.	The APMA will monitor pasture herd numbers and will record any eventual increases and report to the PMU on a quarterly basis.  The FSA will verify and report to the PMU on a quarterly basis  The climate change focal point will work in close collaboration with the DiMMA M&E officer to ensure that the M&E framework correctly records the data received both from the cattle numbers and liaises with GHG research institute  GHG balances will be calculated  The project will report both biannually for the progress reports, as well as annually in the PPR to the AF.  It will report on: overall cattle numbers and annual increase; and the net GHG levels and in the unlikely event that cattle numbers and their respective net GHG

ESP	Potential Impacts and Risks	Mitigation Efforts	Screening and ESMP
			emissions may increase; the planned course of action to be taken as part of the PMP designed by the PUA to offset GHG increases.
ESP 12	Pollution prevention and resource efficiency positive impact: The project will not add to pollution problems. It inter alia promotes the minimisation of fertiliser use and also manure composting to minimise waste.	- The project will act as a considerable carbon sink and it will furthermore promote improved pastures as a source of further reducing GHG emissions per cow.	
ESP 13	Public heath positive impact: DiMMAdapt will have a positive contribution to public health as healthier, more resilient pasture ecosystems have positive impacts on health, by supporting livelihoods and local economies, improved diets, food security and reduced vulnerability to climate shocks.	No risk to public health resulted from the screening for determinants of public health in the EMSP in annex 4. It covered: income and social status; education; physical environment; social support networks; health services; land use; unsustainable farming; and water.	Not needed
ESP 14	Physical and cultural heritage positive impact:  - At project design the project is not able to determine the project areas and conduct a full risk assessment.	The project will ensure whether there will be any national cultural heritage sites in the project areas and propose measures to avoid any alteration, damage, or removal of physical cultural resources, cultural sites, and sites with unique natural values.	Through the ESMP the project will identify if any national or cultural heritage will be included in the project zones. In the unlikely event that this may be the case, the project will describe the location of the of the heritage in relation to the project and if absolutely necessary explain why it cannot be avoided and what measures are being taken to minimize negative impact.
ESP 15	Lands and soil conservation positive impact: The project will promote soil conservation and the avoidance of degradation of pasture lands.	No negative impacts on lands and soil conservation have been associated with the project.	

## L. Grievance and redress mechanism

- 110. The proposed project will utilize the existing IFAD's grievance mechanism to allow those affected to raise concerns that the proposed project is not complying with its social and environmental policies or commitments. The consultative process with the community and beneficiaries aims to ensure prevention of grievances that might arise from the project activities. However, if there are any grievances, the below redressal mechanism is proposed:
  - i. Grievance redressal mechanism would be shared with the community during the project inception workshop and subsequent meetings with the beneficiaries
  - ii. As part of the grievance redressal mechanism, the contact details of the project partners Cluster Coordinator/ Project Manager would be made available to stakeholders including project beneficiaries and the community. Contact numbers would be displayed at common or predominant places along—with the project details. This is expected to promote social auditing of project implementation. The grievance mechanism will be available to the entire project

intervention areas. However, the functionality of the mechanism rests with the beneficiaries considering that the project including the grievance mechanism is envisaged to be a bottom up approach.

- 111. Eligibility criteria to file a complaint for alleged non-compliance with IFAD's Social and Environmental Policies and mandatory aspects of its SECAP IFAD will consider only complaints meeting the following criteria:
  - i. The complainants claim that IFAD has failed to apply its social and environmental policies and/or the mandatory provisions set out in SECAP.
  - ii. The complainants claim that they have been or will be adversely affected by IFAD's failure to apply these policies.
  - iii. Complaints must be put forward by at least two people who are both nationals of the country concerned and/or living in the project area.
  - iv. Complaints from foreign locations or anonymous complaints will not be taken into account.
  - v. Complaints must concern projects/programmes currently under design or implementation. Complaints concerning closed projects, or those that are more than 95 per cent disbursed, will not be considered.
- 112. Grievances are aimed to be addressed at the field level by the project team which will be the first level of redressal mechanism. If the grievance is not resolved at the field level, it will be escalated to the PMU and then to IFAD who will be responsible for addressing grievances related to violation of any of the provisions of Environmental and Social Policy of the Adaptation Fund. All grievances received and action taken on them will be put up before the PMU and Steering Committee meetings and will also be included in the progress reports to the NIE for reporting and monitoring purposes.
- 113. In all cases, if the complainants disagree with IFAD's response, they may submit a request to SECAPcomplaints@ifad.org and request that an impartial review be carried out by the Office of the Vice-President. The Office of the Vice-President will decide on the steps to be taken to examine such complaints, including, if necessary, contracting external experts to review the matter. The complainants will be informed of the results of the review. IFAD will include in its Annual Report a list of received complaints and a summary of actions taken to address them.

## PART III IMPLEMENTATION ARRANGEMENTS

## A. Implementation Arrangements

- 114. The implementation of the project will build on IFAD's existing project coordination and management structure that is currently implementing five projects for a total value of USD 119.1 million. The Adaptation Fund project aims to build climate resilience into the IFAD's USD 59 million Dairy Modernisation and Market Access Programme and is fully integrated into the DiMMA project management structure. The MEPA will be the lead executing agency through the Programme Management Unit (PMU) established in the MEPA Department of External Relations which manages IFAD and World Bank funded projects. The Ministry of Finance (MoF) will act as the official Representative of Georgia as the Borrower/Recipient in this capacity the MoF will be responsible for: (i) providing inter-agency coordination when required; (ii) fulfilling the government fiduciary oversight and management responsibilities; and (iii) providing sufficient counterpart contribution in a timely manner to finance the Programme activities (where agreed).
- 115. The programme structure. The project will commence implementation in the second year vis-à-vis DiMMA's schedule. It will comprise the PMU in Tbilisi that will be responsible for day-to-day management and implementation of programme activities, covering overall management / supervision, fiduciary aspects, procurement, monitoring and evaluation. The Regional Office (RO) located in Kutasi will operate from rented premises and be responsible for technical backstopping, implementation support and supervision of the activities of the Local Coordination Offices (LCOs) in each region. It will also supervise the activities of the SPs and ensure the technical adequacy of the inputs provided by the Service Providers. LCOs will be based in each of the three regions and will support the implementation of DiMMA / Adaptation Fund project activities at the local level. The LCOs will work closely with municipal staff, both administrative and technical, in step with Georgia's unfolding decentralisation process it will especially emphasise the downward accountability of public

- service providers, and of private service providers contracted by the programme. Wherever possible, the LCO will be housed in the municipality or other government premises. Where required they will operate from rented premises and will be resourced by DiMMA.
- 116. The SPs hired by the project will be vetted as competent individuals, consultancy firms, NGOs, government organisations and commercial Dairy enterprises. They will provide technical services such as training capacity building and implementation support such as conducting Training of Trainers (ToTs) for field facilitators and train PUAs in developing and implementing PMPs. The volunteers / field facilitators will be a pool of young graduates hired in each of the regions to facilitate programme implementation and they will be capacitated through training by the SPs. While the CBSPs will mainly concentrate their inputs on the processors and service providers the field facilitators will concentrate on the training capacity building and implementation support to the market vulnerable dairy producers. As and when required, the programme will hire the field facilitators from the pool of professionals trained for this purpose based on their past performance and availability.
- 117. IFAD will supervise the project directly and the IFAD PMU will provide continuous back support and guidance. A baseline study will be carried out in the first year of project implementation to establish future monitoring and impact assessment benchmarks. A Mid-Term review will be carried out jointly with the government to evaluate project progress, identify areas for further improvement and revise project approach, activities and budgets on the basis of MTR findings.
- 118. **Gender.** DiMMAdapt will be overseen by the Project Management Unit (PMU) gender focal point. The Ministry of Environmental Protection and Agriculture (MEPA) is the lead executing agency through the PMU. The gender focal point at the PMU will ensure that gender aspects are reflected in monitoring and evaluation principles that will ensure gender disaggregated data and knowledge will be produced. It expected that the PMU focal point would dedicate approximately 50 percent of her/his workload to tackle gender-related management aspects in programme implementation. Moreover, a gender perspective will be systematically mainstreamed at individual and organisational levels into PMU management from the start via quantitative and qualitative participatory monitoring and evaluation, ad hoc studies, and workshops. As per AF gender policy, during implementation the gender focal point will ensure project compliance with the gender policy guidelines. The assessment will include but not be limited to the questions under Implementation, Performance Monitoring and Evaluation.<sup>20</sup>

## **B.** Financial Risk Management

119. Good governance is one of Georgia's strongest points, since the country has taken a number of critical steps toward improving its anti-corruption policies in recent years. On the Transparency International 2016 Corruption Perception Index Georgia ranks as number 44 out of 176 countries, which is considered to be among the best in post-Soviet countries (Baltic States excluded). IFAD's experience and the assessment made during formulation is that in general management terms, the satisfactory performance of the existing Programme Management Unit (that will implement the Adaptation Fund project and DiMMA) in managing ongoing IFAD projects provides a solid foundation for overall programme management that will help mitigate various risks. Notwithstanding, during the course of programme implementation several risk factors are anticipated. The main potential risks to programme success and mitigation strategies are summarized in the table below.

Table 9 Main potential risks to programme success and mitigation strategies

Risk	Initial risk assessment (H = high, M = moderate, L = low)	Proposed mitigation measure	Final risk assessment
Low interest and capacity of smallholder dairy producers to adopt new climate smart approaches and technologies.	М	The programme will pay attention to technical and environmental capacity building and training as a key factor in the upgrading process. It will carry out demonstrations and raise general environmental and climate change awareness and train farmers on the economic and environmental benefits for the adoption of systems and	L

<sup>&</sup>lt;sup>20</sup> https://www.adaptation-fund.org/wp-content/uploads/2017/03/GenderGuidance-Document.pdf

		new technologies.	
The current policy and regulatory environment for pasture does not encourage the sustainable management of collective pasture, leading to degradation of this resource.	M	The programme will pilot small community—driven pasture management initiatives at local or municipality level, as a practical contribution to the policy discussion on pasture management. The national dairy platform in the DiMMA project will address national policy issues including those related to pasture and will advance the national agenda on pasture policy.	L
Climatic shock: the main effect of climate change on weather patterns is the increased occurrence of extreme weather events: droughts and flooding in particular. These weather shock can have a direct impact on animals but also contribute to the emergence of diseases	M	The programme will introduce climate smart infrastructure and will ensure that climate adaptation measures are implemented. It will in particular ensure that breeds used in crossbreeding strategies are resilient to climate shocks (utilization of rustic breeds); Promotion of fodder conservation and of use of concentrate feeds will contribute to improving resilience; to drought; Surveillance of emerging diseases will be addressed as mentioned above.	M
Insufficient capacities to appropriately manage the day-to-day implementation of the project	М	The PMU has administrative and financial management autonomy and will assumes the fiduciary management functions of the project.  IFAD will participate as an observer in all stages of the recruitment process.  The staff of the PMU will be linked to the project by renewable annual contracts based on a performance evaluation.	L

## C. Environmental and Social Risk Management

- 120. IFAD-funded projects and programmes are designed in a participatory manner, taking into account the concerns of all stakeholders. IFAD requires that projects are carried out in compliance with its policies, standards and safeguards. Moreover, IFAD's Strategic Framework calls for ensuring that projects and programmes promote the sustainable use of natural resources, build resilience to climate change and are based upon ownership by rural women and men themselves in order to achieve sustainability. The project design was assessed through the social, environmental and climate assessment procedures (SECAP) of IFAD, which are fully aligned with the AF Environmental and Social as well a Gender Policies, as shown in the ESMP section II-ii. Following the IFAD SECAP screening and the ESP screening in annex 3 (ESMP), the project has been categorised as a category B (also refer to section II K).
- 121. The risk screening conducted in the ESMP in annex 3 identifies that DiMMAdapt will not have any adverse environmental and social impacts, although some screening will need to be carried out by the PMU on ESP 9,10 and 14. The expected impact of the project on the environment will be positive

given its promotion of sustainable community-based environmental natural resource management (ENRM) measures to reduce risks related to climate change. It will achieve this through raising the environmental awareness of the communities directly dependent on the pasture eco-services through field demonstrations and capacity building by SPs; it will demonstrate the importance of sustainable ENRM, but also the training of the PUA's to design PMPs to sustainably manage pasture land will through pasture assessment maps, vulnerability assessments, annual pasture use plans and pasture improvement plans. The project will restore 9,500ha of degraded pastures through fencing, improved vegetative cover, improved fodder management and introduction of resilient plant species, including highly resilient and diverse native plant species tolerant to drought; water management measures for both water conservation and restoration of water points, but also the DRR of flooding events through increased vegetative cover and better river management against flooding.

122. As a result of the increased pastures and the Artificial Insemination programme in DiMMA, a risk to potential GHG increases has been identified. The ESP 11 in the ESMP in annex 3 as well as section III of the ESMP, section II – K and output 1.2.2, detail the management plan in place to ensure the project will not result in a net increase in GHG emissions. It is estimated in the EMSP and annex 5, that degraded pasture rehabilitation will contribute to the sequestration of 521,685 tonnes of CO<sub>2</sub> equivalent GHGs (tCO<sub>2</sub>eq) during the project cycle. Through the FAO ExAct too in annex 5 two scenarios are presented where the worst-case scenario that DiMMA might inadvertently increase cattle numbers by 1000 and contribute 5,927 tCO<sub>2</sub>eq in GHGs, would be mitigated 88 times over.

## D. Monitoring and Evaluation

- 123. **Project Monitoring and Evaluation (M&E)** will be under the oversight of the PMU, and led by the M&E officer who will work closely with the implementing partners. The M&E system should: (i) produce, organize and disseminate the information needed for the strategic management of the Project, (ii) document the results and lessons learned for internal use and for public dissemination on the achievements and (iii) respond to the information needs of Adaptation Fund, IFAD and the Government on the activities, immediate outcomes and impact of the Project. A monitoring and evaluation manual that will describe a simple and effective system for collecting, processing, analysing and disseminating data will be prepared in the first year of the Project.
- 124. A computerized database will be developed that will enable the generation of dashboards used in IFAD projects. The system will be regularly fed from data collected in the field by the implementing partners and the various studies carried out as part of the projects' implementation. The monitoring and evaluation system will be coupled with a geo-localized information system (GIS) that will allow mapping and spatio-temporal analyses. Trainings will be organized to strengthen the capacities of the various stakeholders involved in the monitoring and evaluation system.
- 125. Day to day monitoring of implementation progress will be the responsibility of the project team, based on the project's Annual Work Plan and its indicators. During the first months of the project, the project team will complete and fine-tune baseline data for each indicator, and will define and fine-tune performance. Specific targets for the first year of implementation, progress indicators, and their means of verification will be developed at the Inception Workshop (below).
- 126. **Project Inception Workshop.** A DiMMA/Adaptation Fund inception workshop will be conducted within two months of project start up with the full project team, relevant government counterparts and IFAD. The inception workshop is crucial to building ownership for the project results and to plan the first-year annual work plan. A fundamental objective of the Inception Workshop will be to present the modalities of project implementation and execution, and assist the project team to understand and take ownership of the project's goals and objectives.
- 127. A Project Inception Report will be prepared immediately following the Inception Workshop. It will include: (i) a detailed First Year/Annual Work Plan divided in quarterly time-frames detailing the activities and progress indicators that will guide implementation during the first year of the project; (ii) the detailed project budget for the first full year of implementation, prepared on the basis of the Annual Work Plan; (iii) a detailed narrative on the institutional roles, responsibilities, coordinating actions and feedback mechanisms of project related partners; (iv) a section on progress to date on project establishment and start-up activities and an update of any changed external conditions that may affect project implementation.
- 128. **Baseline study.** A baseline study will be conducted within the first year to collect data and serve as the basis for the assessment of how efficiently the activity has been implemented and results achieved. The study will include the target group and a control group which will be essential to determine the attribution of results to programme activities.

- 129. **Quarterly Progress Reports** will also be prepared by project implementing partners in the field, and submitted to the PMU to ensure continuous monitoring of project activities and identify challenges to adopt necessary corrective measures in due time.
- 130. **Technical reports** such as a best practices and lessons learned report will also be completed, as determined during the project inception report.
- 131. Annual Project Report (APR). The project team will prepare an APR to reflect progress achieved in meeting the project's Annual Work Plan and assess performance of the project in contributing to intended outcomes through outputs and partnership work. The format of the APR will be flexible but should include the following issues: (i) an analysis of project performance over the reporting period, including outputs produced and, where possible, information on the status of the outcome; (ii) the constraints experienced in the progress towards results and the reasons for these; (iii) the three (at most) major constraints to achievement of results; (iv) AWP and other expenditure reports; (v) lessons learned; (vi) clear recommendations for future orientation in addressing key problems in lack of progress. The project will also submit a PPR each year to chart progress, using the Adaptation Fund template. The PPR includes among others, information related to financial data, procurement, risk assessment, rating, project indicators, lessons learned. In addition, it includes the results tracker that needs to be filled. This will be done i) at inception where baseline-related information will be submitted, as well as planned targets at project/programme completion; ii) At mid-term; and iii) project/programme completion when the final PPR will serve as a project completion report; but also include the final evaluation report and final audited financial statements.
- 132. **Annual Stakeholder Evaluation Workshops.** As part of DiMMA annual stakeholder evaluation workshops will be held that also will benefit the AF project. This will start from year 2 of the programme and will be convened by the LCOs. The achievements and the challenges facing programme implementation will be discussed and corrective steps and responsibilities suggested.
- 133. **Supervision** will be by IFAD (under its direct Supervision framework and guidelines), with a Supervision mission mobilized at least once per year. Additional implementation support from IFAD on specific identified issues will be mobilized if considered necessary by GoG and IFAD or recommended by the Supervision mission. The composition of the Supervision missions would be based on an annual supervision plan. The supervision plan would highlight, in addition to the routine supervision tasks (fiduciary, compliance and programme implementation), the main thematic or performance areas that require strengthening and would imply deployment of additional inputs for capacity building, in-depth analytical studies or review of existing policies.
- 134. **Mid-term Review (MTR).** The MTR will be carried out in year 3. It will assess operational aspects such as programme management and implementation of activities as well as the extent to which the objectives are being fulfilled and corrective actions needed for the programme to achieve impact. Depending on the achievements the programme and the resources available, the possibility of scaling up the activities to other regions will also be considered in consultation with the government.
- 135. **A Final Evaluation** will be conducted three months before project closure which will include the programme completion survey (below).
- 136. **Programme completion survey** (impact evaluation): Will include the same set of questionnaires included at baseline to allow for comparison against baseline results. In addition, a panel of households will be interviewed to provide a thorough analysis of programme impact. Moreover, analysis will be done by type of beneficiary, region and gender of household head. As part of the evaluation, stories, lessons learned and best practices will be collected for upscaling and dissemination. The impact survey will also review and report on the data from the LIST programme to report on final cow numbers.

Table 10 Breakdown of M&E fee utilisation.

IE Fees Breakdown of M&E Supervision	Responsibility	Timeframe	Budget (USD)
Inception Workshop Report	PMU	After Workshop	Budgeted by DiMMA
Baseline Study	PMU	First Year (2020)	Budgeted by DiMMA
Supervision Visits	IFAD, PMU, Government	Biannual	Budgeted by DiMMA
Annual Work Plans and Budget	PMU	Annual	0 (as completed by

			PMU)
Semi-Annual Progress Report	PMU	Semi-annual	0 (as completed by PMU)
Mid-Term review	IFAD, External consultants	2022	23,000
Annual Project Report	PMU	Annual	0 (as completed by PMU)
Final Evaluation	IFAD, External consultants	2024	23,000
Total	46,000		

## E. Results Framework

Table 11 Results Framework

Project Objective(s)	Project Objective Indicators	Baseline	Target	Means of Verification	Assumptions
Overall objective: Enhancing the resilience to Climate Change of vulnerable dairy producers.	Number of hectares of pasture rehabilitated, restored or protected.		9,500 ha of pastures rehabilitated, restored or protected. 6,000 farmers (1,800 women, 4,200 men and 3,000 youth) are to receive awareness raising demonstrations.	<ul> <li>Project M &amp; E reports</li> <li>Progress reports</li> <li>Mid-term and final project evaluations</li> </ul>	<ul> <li>Good participation and involvement of local communities.</li> <li>Good survival rate of planted vegetation.</li> <li>The interest of young people remains high</li> </ul>
	Number of households benefitting from climate resilient improvements.		3,900 households (12,870 people) will benefit from climate resilient improvements.		throughout project implementation.
Component 1: Climate	-proofing pastoral ecosys	stem services (water ma	nagement, pasture regen	neration, and disaster ris	k reduction)
Outcome 1.1 An enabli	ng environment develope	ed through training and	capacity building.		
Output 1.1.1: Climate resilient and DRR solutions for pasture rehabilitation and increased productivity promoted.	Number farmers receiving pasture management, silage and fodder conservation demonstrations.		6,000 farmers (1,800 women, 4,200 men and 3,000 youth) are to receive awareness raising demonstrations.	Project M & E reports Progress reports Mid-term and final	Good participation and involvement of local communities.
	Number of PUA's receiving training		76 PUA's to receive capacity building in pasture management.	project evaluations	
Outcome 1.2. Pasture I	Management Plans Imple	mented.			
Output 1.2.1: Climate resilient and ecosystem-based	Number of hectares of pasture land rehabilitated, improved		9,500ha of pasture land will be rehabilitated, improved or protected.	Project M & E reports	Good participation and involvement of

Project Objective(s)	Project Objective Indicators	Baseline	Target	Means of Verification	Assumptions
adaptive pastoral	or protected.			Progress reports	local communities.
investments implemented.	Number of households benefitting from pasture rehabilitation.		3,900 households will benefit from Climate resilient and ecosystem-based adaptive pastoral investments	Mid-term and final project evaluations.	<ul> <li>Good survival rate of planted vegetation.</li> </ul>
Output 1.2.2 GHG from DiMMA cattle increases offset	tCO₂eq resulting from DiMMA cattle numbers		A maximum of 0 tCO <sub>2</sub> eq will result from the DiMMA cattle numbers.	<ul> <li>Project M &amp; E reports</li> <li>GHG calculation reports</li> <li>Progress reports</li> <li>Mid-term and final project evaluations.</li> </ul>	
Component 2: Support	ing the climate resilience	of market vulnerable sr	mallholders		
Outcome 2.1 Climate s	mart technology demons	trations and livelihood o	diversification.		
Output 2.1.1 Climate-smart technologies and alternative livelihood measures promoted.	Number of farmers exposed to climate smart technology demonstrations in milk-precooling, AI and crossbreeding and solar power.		3,800 market vulnerable farmers to receive climate-smart demonstrations.	<ul> <li>Project M &amp; E reports</li> <li>Progress reports</li> <li>Mid-term and final project evaluations</li> </ul>	<ul> <li>The interest of young people remains high throughout project implementation</li> <li>Good participation and involvement of</li> </ul>
Output 2.1.2 Alternative, complementary, non- competitive, non- extractive livelihood jobs created.	Number of households benefitting from alternative non- extractive industry activities.		250 jobs (75 women, 175 men and 125 youth) will be created for the market vulnerable beneficiaries.		local communities.

## F. Alignment with Adaptation Fund

137. The table below demonstrates how the project aligns with the Results Framework of the Adaptation Fund.

Table 12 Project alignment with Adaptation Fund results framework.

Project Outcomes	Project Outcome Indicators	Adaptation Fund Outcomes	Fund Outcome Indicators	Grant Amount (USD)
Outcome 1.1  An enabling environment developed through training and capacity building.	Number of field days when farmers from the community will gather on the demonstrate site.	Outcome 3: Strengthened awareness and ownership of adaptation and climate risk reduction processes at local level	3.1. Percentage of targeted population aware of predicted adverse impacts of climate change, and of appropriate responses.  3.2. Modification in behaviour of targeted population.	
Outcome 1.2 Pasture Management Plans Implemented	Percentage of farmers with increased productivity from improved pastures.	Outcome 2: Strengthened institutional capacity to reduce risks associated with climate- induced socioeconomic and environmental losses	2.2. Number of people with reduced risk to extreme weather events	3,922,191
		Outcome 5: Increased ecosystem resilience in response to climate change and variability- induced stress.	5. Ecosystem services and natural assets maintained or improved under climate change and variability-induced stress.	
Outcome 2.1 Climate smart technology demonstrations and livelihood diversification.		Outcome 6: Diversified and strengthened livelihoods and sources of income for vulnerable people in targeted areas.	<b>6.1</b> Percentage of households and communities having more secure (increased) access to livelihood assets.	

Project Objective(s)	Project Output Indicators	Adaptation Fund Outputs	AF Output Indicators	Grant Amount (USD)
	te-proofing pastoral esaster risk reduction)		(water management	t, pasture
Output 1.1.1: Climate resilient and DRR solutions for pasture rehabilitation and increased productivity promoted.	Number farmers receiving pasture management, silage and fodder conservation demonstrations.  Number of PUA's receiving training.  Number of service providers supported to provide training and technical backstopping to the PUA's.	Output 3: Targeted population groups participating in adaptation and risk reduction awareness activities.	3.1.1 No. and type of risk reduction actions or strategies introduced at local level.	1,691,047
Output 1.2.1: Climate resilient and ecosystem-based adaptive pastoral investments implemented.	Number of hectares of pasture land rehabilitated, improved or protected.	Output 2.2: Targeted population groups covered by adequate risk reduction system.	2.2.1. Percentage of population covered by adequate risk-reduction systems. 2.2.2. No. of people affected by climate variability	
	Number of households benefitting from pasture rehabilitation.	Output 5: Vulnerable physical, natural, and social assets strengthened in response to climate change impacts, including variability.	5.1. No. and type of natural resource assets created, maintained or improved to withstand conditions resulting from climate variability and change (by type of assets).	1,103,064
	orting the climate res		Inerable smallholde	rs
Output 2.1.1 Climate-smart technologies and alternative livelihood measures promoted.	Number of farmers exposed to climate smart technology demonstrations in milk-precooling, Al and crossbreeding and solar power.	Output 3: Targeted population groups participating in adaptation and risk reduction awareness activities	3.1.1 No. and type of risk reduction actions or strategies introduced at local level.	774,080

Project Objective(s)	Project Output Indicators	Adaptation Fund Outputs	AF Output Indicators	Grant Amount (USD)
Output 2.1.2 Alternative, complementary, non- competitive, non- extractive livelihood jobs created.	Number of households benefitting from alternative non- extractive industry activities.	Output 6: Targeted individual and community livelihood strategies strengthened in relation to climate change impacts, including variability.	<b>6.1.2.</b> Type of income sources for households generated under climate change scenario	354,000

## G. Project Budget

138. The table below presents the detailed budget of the project per activity.

Table 13 Detailed project budget per activity.

Item/activity	Amount (USD)
Component 1: Climate-proofing pastoral ecosystem services (water management regeneration, and disaster risk reduction)	nt, pasture
Outcome 1.1. An enabling environment developed through training and capacity but	lding.
Output 1.1.1: Climate resilient and DRR solutions for pasture rehabilitation and productivity promoted.	increased
<b>Training support</b> and exchange visits for the development of Pasture Management Plans by the PUA's and smallholder and progressive farmers (GIS mapping, PMP format, threat analysis, adaptation strategy, adaptation activities, management plan, fees and revenue generation, business plan for PAF grant, herd and grazing management).	475,403
Development of Pasture Management Plans	140,119
Pasture adaptation demonstrations for PUA farmers (including the restoration of degraded pastures; water management measures; soil conservation; mudslide and flood mitigation measures; riverine vegetation promotion).	472,000
Pasture management demonstrations for private pasture farmers (including the production and dissemination of awareness raising and visual learning materials).	149,643
Silage production (fodder conservation) demonstrations (including the production and dissemination of awareness raising and visual learning materials).	358,856
Manure composting demonstrations (including the production and dissemination of awareness raising and visual learning materials).	34,464
On-demand demonstrations (including the production and dissemination of awareness raising and visual learning materials).	60,562
Sub-total	1,691,047
Outcome 1.2. Pasture Management Plans Implemented.	
Output 1.2.1: Implementation of climate resilient and ecosystem-based adaptive pas grants.	toral
Restoration of degraded pastures, reforestation and wind breaks.	
Water management measures to favour pasture resilience.	
Measures to prevent soil erosion, mudslides and floods.	885,000
Restoration of riverine vegetation for better water management as barriers against floods, to improve water quality and as a source of fodder.	

Silage production (fodder conservation).  Output 1.2.2: Consultancy services for GHG emission calculations.  Sub-total 1,143, Cost for Component 1 2,834, Component 2: Supporting the climate resilience of market vulnerable smallholders. Outcome 2.1 Climate smart technology demonstrations and livelihood diversification. Output 2.1.1 Climate-smart technologies promoted though on-farm demonstrations. Energy efficient milk pre-cooling heat exchangers and renewable energy. 774,0 Output 2.2.1: Alternative non-extractive livelihoods. Non-extractable livelihood support (Beekeeping, mushroom production, greenhouses and orchards). Cost for Component 2 1,128,1 Total Project Project Execution Costs Recruitment of a Climate Change Specialist 63,88 Facilitator Incentives 90,99 MTR and Final Evaluation 46,00 Total Project Execution Costs 364,7 Total Project Costs 4,326, Project Cycle Management Implementing Entity Fee Operational and Financial Management 100,0 Project Development and implementation support 117,8 Technical support and supervision 100,0 Total Project Cycle Management Implementing Entity Fee		Т
Output 1.2.2: Consultancy services for GHG emission calculations.  Sub-total 1,143, Cost for Component 1 2,834, Component 2: Supporting the climate resilience of market vulnerable smallholders. Outcome 2.1 Climate smart technology demonstrations and livelihood diversification. Output 2.1.1 Climate-smart technologies promoted though on-farm demonstrations.  Energy efficient milk pre-cooling heat exchangers and renewable energy. 774,0 Output 2.2.1: Alternative non-extractive livelihoods.  Non-extractable livelihood support (Beekeeping, mushroom production, greenhouses and orchards).  Cost for Component 2 1,128, Total Project Total Project Execution Costs  Recruitment of a Climate Change Specialist 63,88 Facilitator Salaries 163,9 Facilitator Incentives 90,99 MTR and Final Evaluation 46,00 Total Project Execution Costs 364,7 Total Project Costs 4,326, Project Cycle Management Implementing Entity Fee Operational and Financial Management 100,0 Project Development and implementation support 117,8 Technical support and supervision 100,0 Total Project Cycle Management Implementing Entity Fee 317,8	Fodder production (seed capital financing).	109,032
Sub-total 1,143, Cost for Component 1 2,834, Component 2: Supporting the climate resilience of market vulnerable smallholders. Outcome 2.1 Climate smart technology demonstrations and livelihood diversification. Output 2.1.1 Climate-smart technologies promoted though on-farm demonstrations. Energy efficient milk pre-cooling heat exchangers and renewable energy. 774,0 Output 2.2.1: Alternative non-extractive livelihoods. Non-extractable livelihood support (Beekeeping, mushroom production, greenhouses and orchards). Cost for Component 2 1,128, Total Project Texecution Costs Recruitment of a Climate Change Specialist 63,88 Facilitator Salaries 163,9 Facilitator Incentives 90,99 MTR and Final Evaluation 46,00 Total Project Execution Costs 364,7 Total Project Costs 4,326,9 Project Cycle Management Implementing Entity Fee Operational and Financial Management 100,00 Total Project Cycle Management and implementation support 117,8 Technical support and supervision 100,00 Total Project Cycle Management Implementing Entity Fee	Silage production (fodder conservation).	109,032
Cost for Component 2: Supporting the climate resilience of market vulnerable smallholders.  Outcome 2.1 Climate smart technology demonstrations and livelihood diversification.  Output 2.1.1 Climate-smart technologies promoted though on-farm demonstrations.  Energy efficient milk pre-cooling heat exchangers and renewable energy.  Output 2.2.1: Alternative non-extractive livelihoods.  Non-extractable livelihood support (Beekeeping, mushroom production, greenhouses and orchards).  Cost for Component 2  Total Project  Total Project Execution Costs  Recruitment of a Climate Change Specialist  Facilitator Salaries  Facilitator Incentives  90,90  MTR and Final Evaluation  46,00  Total Project Execution Costs  7 Total Project Execution Costs  Project Cycle Management Implementing Entity Fee  Operational and Financial Management  Project Development and implementation support  117,8  Technical support and supervision  100,0  Total Project Cycle Management Implementing Entity Fee	Output 1.2.2: Consultancy services for GHG emission calculations.	40,000
Component 2: Supporting the climate resilience of market vulnerable smallholders.  Outcome 2.1 Climate smart technology demonstrations and livelihood diversification.  Output 2.1.1 Climate-smart technologies promoted though on-farm demonstrations.  Energy efficient milk pre-cooling heat exchangers and renewable energy.  774,0  Output 2.2.1: Alternative non-extractive livelihoods.  Non-extractable livelihood support (Beekeeping, mushroom production, greenhouses and orchards).  Cost for Component 2  1,128,1  Total Project  Recruitment of a Climate Change Specialist  Facilitator Salaries  Facilitator Incentives  90,99  MTR and Final Evaluation  46,00  Total Project Execution Costs  7 Total Project Costs  Project Cycle Management Implementing Entity Fee  Operational and Financial Management  Project Development and implementation support  117,8  Total Project Cycle Management Implementing Entity Fee  100,0  Total Project Cycle Management Implementing Entity Fee	Sub-total Sub-total	1,143,064
Outcome 2.1 Climate smart technology demonstrations and livelihood diversification.  Output 2.1.1 Climate-smart technologies promoted though on-farm demonstrations.  Energy efficient milk pre-cooling heat exchangers and renewable energy.  774,0  Output 2.2.1: Alternative non-extractive livelihoods.  Non-extractable livelihood support (Beekeeping, mushroom production, greenhouses and orchards).  Cost for Component 2  1,128,  Total Project  Recruitment of a Climate Change Specialist  63,88  Facilitator Salaries  163,9  MTR and Final Evaluation  46,00  Total Project Execution Costs  70tal Project Execution Costs  Project Cycle Management Implementing Entity Fee  Operational and Financial Management  Project Development and supervision  100,0  Total Project Cycle Management Implementing Entity Fee  317,8	Cost for Component 1	2,834,111
Output 2.1.1 Climate-smart technologies promoted though on-farm demonstrations.  Energy efficient milk pre-cooling heat exchangers and renewable energy.  Output 2.2.1: Alternative non-extractive livelihoods.  Non-extractable livelihood support (Beekeeping, mushroom production, greenhouses and orchards).  Cost for Component 2  1,128,  Total Project  Project Execution Costs  Recruitment of a Climate Change Specialist  Facilitator Salaries  163,9  MTR and Final Evaluation  46,00  Total Project Execution Costs  70erational and Financial Management  Project Cycle Management Implementation support  117,8  Technical support and supervision  Total Project Cycle Management Implementing Entity Fee  317,8	Component 2: Supporting the climate resilience of market vulnerable smallholders.	
Energy efficient milk pre-cooling heat exchangers and renewable energy.  Output 2.2.1: Alternative non-extractive livelihoods.  Non-extractable livelihood support (Beekeeping, mushroom production, greenhouses and orchards).  Cost for Component 2 1,128, Total Project  Recruitment of a Climate Change Specialist 63,88 Facilitator Salaries 163,9 Facilitator Incentives 90,96 MTR and Final Evaluation 46,06 Total Project Execution Costs 364,7 Total Project Costs 4,326,6 Project Cycle Management Implementing Entity Fee Operational and Financial Management 100,0 Project Development and implementation support 117,8 Technical support and supervision 100,0 Total Project Cycle Management Implementing Entity Fee 317,8	Outcome 2.1 Climate smart technology demonstrations and livelihood diversification	١.
Output 2.2.1: Alternative non-extractive livelihoods.  Non-extractable livelihood support (Beekeeping, mushroom production, greenhouses and orchards).  Cost for Component 2 1,128,  Total Project 3,962,  Project Execution Costs  Recruitment of a Climate Change Specialist 63,85  Facilitator Salaries 163,9  Facilitator Incentives 90,90  MTR and Final Evaluation 46,00  Total Project Execution Costs 364,7  Total Project Costs 4,326,9  Project Cycle Management Implementing Entity Fee  Operational and Financial Management 100,0  Project Development and implementation support 117,8  Technical support and supervision 100,0  Total Project Cycle Management Implementing Entity Fee 317,8	Output 2.1.1 Climate-smart technologies promoted though on-farm demonstrations.	
Non-extractable livelihood support (Beekeeping, mushroom production, greenhouses and orchards).  Cost for Component 2 1,128,1  Total Project 3,962,  Project Execution Costs  Recruitment of a Climate Change Specialist 63,865  Facilitator Salaries 163,965  Facilitator Incentives 90,966  MTR and Final Evaluation 46,067  Total Project Execution Costs 364,77  Total Project Costs 4,326,67  Project Cycle Management Implementing Entity Fee  Operational and Financial Management 100,00  Project Development and implementation support 117,87  Technical support and supervision 100,00  Total Project Cycle Management Implementing Entity Fee 317,88	Energy efficient milk pre-cooling heat exchangers and renewable energy.	774,080
and orchards).  Cost for Component 2  1,128,1  Total Project  Recruitment of a Climate Change Specialist  Facilitator Salaries  Facilitator Incentives  MTR and Final Evaluation  Total Project Execution Costs  Project Cycle Management Implementing Entity Fee  Operational and Financial Management  Project Development and implementation support  Total Project Cycle Management Implementing Entity Fee  Operational Support and Supervision  Total Project Cycle Management Implementing Entity Fee  100,0  Total Project Cycle Management Implementation support  117,8  Technical Support and Supervision  100,0  Total Project Cycle Management Implementing Entity Fee  317,8	Output 2.2.1: Alternative non-extractive livelihoods.	
Total Project Execution Costs  Recruitment of a Climate Change Specialist 63,85 Facilitator Salaries 163,95 Facilitator Incentives 90,905 MTR and Final Evaluation 46,005 Total Project Execution Costs 364,77 Total Project Costs 4,326,97 Project Cycle Management Implementing Entity Fee Operational and Financial Management 100,00 Project Development and implementation support 117,87 Technical support and supervision 100,00 Total Project Cycle Management Implementing Entity Fee 317,88		354,000
Project Execution Costs  Recruitment of a Climate Change Specialist  Facilitator Salaries  Facilitator Incentives  MTR and Final Evaluation  Total Project Execution Costs  7 Total Project Costs  Project Cycle Management Implementing Entity Fee  Operational and Financial Management  Project Development and implementation support  Technical support and supervision  Total Project Cycle Management Implementing Entity Fee  317,8	Cost for Component 2	1,128,080
Recruitment of a Climate Change Specialist  Facilitator Salaries  Facilitator Incentives  MTR and Final Evaluation  Total Project Execution Costs  Total Project Costs  Project Cycle Management Implementing Entity Fee  Operational and Financial Management  Project Development and implementation support  Technical support and supervision  Total Project Cycle Management Implementing Entity Fee  317,8	Total Project	3,962,191
Facilitator Salaries  Facilitator Incentives  90,90  MTR and Final Evaluation  Total Project Execution Costs  7 Total Project Costs  Project Cycle Management Implementing Entity Fee  Operational and Financial Management  Project Development and implementation support  Technical support and supervision  Total Project Cycle Management Implementing Entity Fee  317,8	Project Execution Costs	
Facilitator Incentives 90,90 MTR and Final Evaluation 46,00 Total Project Execution Costs 364,7 Total Project Costs 4,326,0 Project Cycle Management Implementing Entity Fee Operational and Financial Management 100,0 Project Development and implementation support 117,8 Technical support and supervision 100,0 Total Project Cycle Management Implementing Entity Fee 317,8	Recruitment of a Climate Change Specialist	63,858
MTR and Final Evaluation 46,00  Total Project Execution Costs 364,7  Total Project Costs 4,326,9  Project Cycle Management Implementing Entity Fee  Operational and Financial Management 100,00  Project Development and implementation support 117,8  Technical support and supervision 100,00  Total Project Cycle Management Implementing Entity Fee 317,8	Facilitator Salaries	163,968
Total Project Execution Costs  7 Total Project Costs  4,326,9  Project Cycle Management Implementing Entity Fee  Operational and Financial Management  Project Development and implementation support  Technical support and supervision  Total Project Cycle Management Implementing Entity Fee  317,8	Facilitator Incentives	90,901
Total Project Costs  Project Cycle Management Implementing Entity Fee  Operational and Financial Management  Project Development and implementation support  Technical support and supervision  Total Project Cycle Management Implementing Entity Fee  317,8	MTR and Final Evaluation	46,000
Project Cycle Management Implementing Entity Fee  Operational and Financial Management 100,0  Project Development and implementation support 117,8  Technical support and supervision 100,0  Total Project Cycle Management Implementing Entity Fee 317,8	Total Project Execution Costs	364,727
Operational and Financial Management       100,0         Project Development and implementation support       117,8         Technical support and supervision       100,0         Total Project Cycle Management Implementing Entity Fee       317,8	Total Project Costs	4,326,918
Project Development and implementation support  117,8  Technical support and supervision  100,0  Total Project Cycle Management Implementing Entity Fee  317,8	Project Cycle Management Implementing Entity Fee	
Technical support and supervision 100,0  Total Project Cycle Management Implementing Entity Fee 317,8	Operational and Financial Management	100,000
Total Project Cycle Management Implementing Entity Fee 317,8	Project Development and implementation support	117,876
	Technical support and supervision	100,000
Amount of Financing Requested 4 644	Total Project Cycle Management Implementing Entity Fee	317,876
Amount of Financing Requested 7,044,	Amount of Financing Requested	4,644,794

## H. Disbursement Schedule

Table 14 Project disbursement in USD

		Year				
	2020	2021	2022	2023	2024	Total USD
Total Project Costs	910,162	1,429,343	1,225,301	490,317	271,795	4,326,918
IE fee	63,575	63,575	63,575	63,575	63,575	317,876
Total	973,737	1,492,918	1,288,876	553,892	335,370	4,644,794

## A. Record of endorsement on behalf of the government<sup>21</sup>

Ms. Nino Tandilashvili	Date: September 2018
Deputy Minister of Environmental	-
Protection and Agriculture of Georgia	

## **B.** Implementing Entity Certification

I certify that this proposal has been prepared in accordance with guidelines provided by the Adaptation Fund Board, and prevailing National Development and Adaptation Plans and subject to the approval by the Adaptation Fund Board, commit to implementing the project/programme in compliance with the Environmental and Social Policy of the Adaptation Fund and on the understanding that the Implementing Entity will be fully (legally and financially) responsible for the implementation of this project/programme.

Margarita Astrálaga, Director, Environment Climate Gender and Social Inclusion Division, IFAD Marganta A. astrologa

Implementing Entity Coordinator

Tel. and email: +39 06 54592151 Date: 08/02/2019

m.astralaga@ifad.org

Project Contact Person: Nicolas Tremblay, Lead Regional Environment and Climate Specialist - Near East, North Africa, Europe and Central Asia, IFAD

Tel. And Email: +39 06 5459 2704; n.tremblay@ifad.org

<sup>6.</sup> Each Party shall designate and communicate to the secretariat the authority that will endorse on behalf of the national government the projects and programmes proposed by the implementing entities.

#### **Annex 1 Letter of Endorsement by the Government**

#### 1 ነ 1 1 ነ 1 1 ነ 1 ነ 1 ነ 1 ነ 1 ነ 1 ነ 1 ነ 1 ነ 1 ነ 1 ነ 1 1 1 ነ 1 ነ 1 ነ 1 ነ 1 ነ 1 ነ 1 ነ 1 ነ 1 ነ 1 ነ



7845-01-2-201809071523

#### Letter of Endorsement - Government of Georgia

September 2018

To:

The Adaptation Fund Board c/o Adaptation Fund Board Secretariat Email: Secretariat@Adaptation-Fund.org Fax: 202 522 3240/5

Ref: Endorsement for the project Dairy Modernisation and Market Access Programme (DiMMA)

In my capacity as Designated Authority for the Adaptation Fund in Georgia, I confirm that the above project proposal is in accordance with the government's national priorities in implementing adaptation activities to reduce adverse impacts of, and risks, posed by climate change in Georgia.

Accordingly, I am pleased to endorse the above project proposal with support from the Adaptation Fund. If approved, the project/programme will be implemented by IFAD and executed by the Ministry of Environmental Protection and Agriculture.

Sincerely,

Ms. Nino Tandilashvili Deputy Minister of Environmental Protection and Agriculture of Georgia

ნინო თანდილაშვილი

მინისტრის მოადგილე

0159, საქართველო, თბილისი, მარშალ გელოვანის გამზ. №6. ტელ√ფაქსი: +(995 32) 2378013 www.moa.gov.ge

6, Marshal Gelovani ave., Tbilisi 0159, Georgia, Phone/Fax:+(995 32) 2378013

#### **Annex 2 List of Persons Met.**

ı	Name	Tel	Email	Position	Website
Tamar	Toria	+995577774034	ttoria@gfa.org.ge	Georgian Farmers' Association - Executive Director	www.gfa.org.ge
Mamuka	Meskhi	+995322359440	mamuka.meskhi@fao.org	FAO Representation in Georgia - Assistant Representative	www.fao.org/georgia
David	Tsiklauri	+995599589201	dtsiklauri@usaid.gov	USAID - Office Economic Growth - Project Manager	www.usaid.gov/georgia
Shorena	Dzotsenidze	+995322982207- 13	sdzotsenidze@georgiareap.org	USAID - REAP - Gender Focal Point	www.reap.ge
Tornike	Kapanadze	+995595036078	tornike.kapanadze@apma.ge	Agricultural Projects' Management Agency - Project Manager	www.apma.ge
Tamar	Sabedashvili	+995599501168	tamar.sabedashvili@unwomen.org	UN Women - National Programme Officer	georgia.unwomen.org
Erika	Kvapilova	+99532220870- 106	erika.kvapilova@unwomen.org	UN Women Country Representative in Georgia	georgia.unwomen.org
George	Nanobashvili	+995599936909	george.nanobashvili@undp.org	UNDP - Economic Development Team Leader	www.ge.undp.org
Nodar	Kereselidze	+995599224473	nodar.kereselidze@moa.gov.ge	Ministry of Agriculture of Georgia - First Deputy Minister	www.moa.gov.ge
Vakhtang	Mshvidobadze	+995577602525	vakhtang.mshvidobadze@ada.gv.at	Austrian Embassy Technical Cooperation - Programme Manager	www.entwicklung.at

	Name	Tel	Email	Position	Website
Gerhard	Schaumberger	+995322434400	gerhard.schaumberger@ada.gv.at	Austrian Embassy Technical Cooperation - Head of Office / Counsellor	www.entwicklung.at
Simona	Ruadze	+995599727485		Demo Plot - Kakheti - Gurjaani - Chumlaki - Drip Irrigation and Hail Protection Net	
Davit	Napireli	+995599937796		Grant Beneficiary - Drip Irrigation	
Teimuraz	Kiknadze	+995595968271		Grant Beneficiary - Tractor - Equipment	
Maia	Gutsadze	+995595901106	mguntsadze@geostat.ge	National Statistics Office of Georgia - Geostat - Deputy Executive Director	www.geostat.ge
Nino	Kizikurashvili	+995599270455	nino.kizikurashvili@moa.gov.ge	AMMAR GEF Coordinator	
Nino	Tkhilava	+995595119745	ntkhilava@gmail.com	Ministry of Environment and Natural Resources Protection of Georgia - Head of Environmental Policy and International Relations Department	www.moe.gov.ge
Maka	Manjavidze	+995599490222	m.manjavidze@moe.gov.ge	Ministry of Environment and Natural Resources Protection of Georgia - Land Resources Protection and Mineral Resources Service Chief Specialist	www.moe.gov.ge
Natia	Kobakhidze	+995577755339	natia.kobakhidze@giz.de	GIZ - Senior Advisor	www.giz.de
Giorgi	Dididze	+995577112145	giorgi@mrdi.gov.ge	Ministry of Regional Development and Infrastructure of Georgia - Deputy Head of Department of European Integration and Infrastructure of Georgia	www.mrd.gov.ge

ı	Name	Tel	Email	Position	Website
Tengiz	Lakerbaia	+995599258570	t.lakerbaia@ag.ge	LLC Georgian Amelioration - Deputy General Director	www.ag.ge
Giorgi	Misheladze	+995577080047	giorgi.misheladze@acda.gov.ge	Agricultural Cooperatives Development Agency (ACDA) - Chairman	www.acda.gov.ge
Eleonora	Lomineishvili	+995577052305	eleonora.lomineishvili@acda.gov.ge	Agricultural Cooperatives Development Agency (ACDA) - Advisor	www.acda.gov.ge
Mamuka	Kvaratskhelia	+995595036071	mamuka.kvaratskhelia@apma.ge	Agricultural Projects' Management Agency - Director	www.apma.ge
Lasha	Dolidze	+995599447977	lasha.dolidze@fao.org	FAO Representation in Georgia - National Project Manager	www.fao.org/georgia
Ekaterine	Grigalava	+995599130047	e.grigalava@moe.gov.ge	Ministry of Environment and Natural Resources Protection of Georgia - Deputy Minister	www.moe.gov.ge
George	Khanishvili	+99559555555	george.khanishvili@moa.gov.ge	Ministry of Agriculture of Georgia - Deputy Minister	www.moa.gov.ge

Name of Organization	Tel / contact details	Tel	Information	Website
NGO "Women Information Center"	Contact Person: Elene Rusetsakia Address:	+995 32 2 95 29 34	<ul> <li>Gender Equality and Women's Rights Issues Implementation;</li> <li>Raising Awareness of the Society on Gender Issues</li> <li>Provide Trainings in women's Socio-Economic development</li> </ul>	http://www.wicge.o rg
	0102, Tbilisi, Georgia, Tsinamdzgvrishvili str #40			
NGO "Taso Foundation"	Contact Person: Marina Tabukashvili	+995 32 292 05 95	<ul> <li>Making grants to support initiatives of women activists, women's groups and organizations;</li> </ul>	http://www.taso.org. ge/-about-us
	Address: Tabukashvili		<ul> <li>Implement operational programs; implement mixed (operational &amp; grant- giving) projects;</li> </ul>	
	street 15, 0108 Tbilisi, Georgia		<ul> <li>Act as women's memory research center (resource center with library and textual, photo and video archives);</li> </ul>	
			Participate in policy making and act as an advocate for ensuring gender equality and women's rights;	
NGO "Atinati"	Address: Rustaveli st 94. Zugdidi 2100, Georgia	+995 0415 25 00 56	Atinati's mission is to promote the establishment of an educated, tolerant and free society. To accomplish its mission, ATINATI raises information awareness of the citizens in Western Georgia and implements projects that aim to strengthen citizen rights and involvement. The organization pays special attention to the needs of most vulnerable groups among IDP's.	www.atinati.org
NGO "NEFA" (Community fund)	Contact Person: Nino Korshia		<ul><li>Working on Women's Economic Empowerment Issues;</li><li>Gender Budgeting;</li></ul>	https://nefaanaklia. wordpress.com
ranay	Address: Samegrelo, Village Anaklia, Georgia		<ul> <li>Women's Rights;</li> <li>Promote Gender equality issues with trainings;</li> <li>Working with migrant and IDP women.</li> </ul>	
Women's Room In Georgia	Address: 6, G. Gegechkori Street 0186, Tbilisi, Georgia	(+995) 32 225 2471	Women's Rooms are part of the SDC-funded and Mercy Corps-implemented Alliances Lesser Caucasus Programme (ALCP) support to rural inhabitants, most of whom are dependent on livestock.	www.ALCP.ge
Fund of Women	Address: #6, Mgaloblishvili st, Kutaisi	(+995 431) 27-29-02	Supporting women's active involvement in decision-making processes and strengthening their civil capacities.	www.fwe.ge
Entrepreneurs	4600, Georgia		Supporting women's sustainable development for economic independence and poverty reduction.	
	Email: womenfund37@mail.ru		Increasing integration opportunities for IDP women and national minorities in local communities.	
	meri_gelashvili@yahoo.co m		Supporting women's involvement in peacebuilding processes.	

Name of Organization	Tel / contact details	Tel	Information	Website
Cooperative – Shuro Vumu	Contact Person: Nona Kadaria  Address: Samegrelo Region, Village Teklati	+995 577 576655	Cooperative with 11 members (women)     Produce milk and Cheese;     Sell on local market;	
Cooperative "Edelvice"	Contact Person: Natalia Udesiani  Address: Samegrelo-Zemo Svaneti region, Tsalenjukha, Villige Pakhulani  Email  nataliaudesiani@gmail.co m	+995 592 190149	Cooperative with 24 members (12 women)     Livestock, Milk and Cheese production;	
Cooperative- "Mada"	Address: Samegrelo- Zemo Svaneti region, Zugdidi, Villige Koki Email: kooperativi.mada@gmail.com	+995 577 628951	<ul> <li>Cooperative with 24 members (12 women)</li> <li>Livestock, Milk and Cheese production;</li> </ul>	

#### **Annex 3 Environmental and Social Management Plan.**

#### Contents

- I. Summary Description of the Project
- II. Screening and Categorisation.
- III. Environmental and Social Impact Assessment
- IV. Environmental and Social Management Plan
- V. Monitoring and Evaluation Arrangements

#### I. Summary Description of the Project.

- 139. Georgia is classified as a lower middle-income country by the World Bank with GNI per capita of USD 3,810 (2017). There are around 550,000 rural households with an average of 3.3 people per household (GeoStat, 2014). Agriculture accounts for 45 percent of rural household income, a further 28 percent coming from social payments and pensions and only 27 percent from salaried work. Land privatization that followed the fall of the Soviet Union has resulted in fragmented holdings (75 percent households with less than 1 ha of land) and neglect of the agricultural sector until recently, has contributed to the dominance of subsistence farming.
- 140. Poverty was estimated at 32 percent in 2016, decreasing from a peak of 46.7 percent in 2010. Poverty is more spread in rural areas, where every second household can be considered poor along the USD2.50/day international poverty line. Although poverty level varies by regions, a more profound difference is within the regions themselves, between urban and rural, mountainous, remote and near towns, industrial and service oriented and more agrarian settlements. Years of economic crisis and large-scale forced migration of populations from the territories of Abkhazia and former Soviet Ossetia due to military conflicts caused the impoverishment of a large section of the Georgian population. Poverty reduction does not automatically follow economic growth as since 2010, greater social and political stability, along with the resumption of economic growth, have brought about a significant reduction in poverty, but not nearly enough. In the Georgia context, poverty is mostly linked to employment status, ownership of productive assets and labour markets. Inequality has slightly declined between 2010 and 2016, but those who are unable to work (the inactive, elderly or disabled) or do not have work (the unemployed) are much more likely to be chronically poor.
- 141. Agriculture. Since 2010 Georgian agriculture has been reversing its long-term decline, with output increasing by 19 percent from 2010 to 2016. The state budget for agriculture also increased from 1.3 percent to 3.8 percent from 2010 to 2018, suggesting a growing commitment by the GoG to the economic and social importance of the agricultural sector. Today, agriculture in Georgia accounts for 45 percent of rural household income, a further 28 percent coming from social payments and pensions and only 27 percent from salaried work. The structure of the rural economy and demographics suggest that farming is likely to remain the dominant source of employment and income for the majority of rural citizens in the medium term.
- 142. Climate Change. A recent study from the National Adaptation Plan for Agriculture (NAPA) in Georgia observed changes in climate and therefore in agro-climatic zones. The change of agro-climatic zones against the background of the temperature increases and changes in precipitation patterns is one of the highest risks caused by climate change for the agriculture sector. Following the report, the total overall temperatures have increased in most part of the country. According to the 1991-2015 data, precipitation in the vegetation period decreased only slightly. The analysis of the last decade's climatic patterns (1960-2016) completed by IFAD in 2017 confirms that the climate in Georgia has already changed and that the main trends foreseen by the IPCC and the NAPA are becoming evident. Trends in extremes in maximum and minimum temperatures for most of the regions in the country, have been increasing since 1960, resulting in warmer maximum temperatures in summer and colder minimum temperatures in winter.
- 143. The increase of temperature have resulted in decreases in water availability for animals in June-September. In ponds originated from rainwater (which is often a single source of watering) water is gradually decreasing or is generally dried out. The remaining ponds are often subject to pollution due to animal high pressure. Torrential rain has also intensified causing increased soil erosion from the slopes, which against the background of intense grazing, is accompanied by harsh reduction of

productivity of mowing and grazing lands. Heat waves, which are projected to increase in frequency and severity, could directly threaten livestock, reducing weight gain and sometimes causing fatal stress. Heat stress affects animals both directly and indirectly and it can increase an animal's vulnerability to disease, reduce fertility, and reduce milk production in dairy animals. Change in temperature also changes the natural boundaries at sensitive areas of eastern Georgia (forest ecosystems), the loss of resilience of flora and fauna to invasive species, the loss of natural ecosystems "corridors" for migration of rare and endemic species, the increased cases of forest fires (Summer 2017), the degradation of landscape diversity, and the loss of biodiversity in general. Those effects have a direct negative impact on livelihoods.

- 144. **Project Approach.** The project aims to support the design and development of climate resilient pastoral ecosystem services to reduce the negative impacts from climate change and climate variability on agricultural and rural livelihood development. To help the rural poor including women, youth and the landless poor to adapt to the trend of longer dry periods and more intense rainfall, formal Pasture User Associations will be developed through the DiMMA project. In component one of DiMMAdapt, the PUAs will receive demonstrations and be trained in pasture management techniques. The PUAs will subsequently develop the Pasture Management Plans (PMP) that will ensure the restoration of degraded pastures including forests; the introduction of water conservation measures; the introduction of measures to mitigate against the increased prevalence of torrential rain; the restoration of riverine vegetation; the production of fodder; and fodder conservation techniques for higher nutritional content, better nutrient preservation, greater palatability to livestock.
- 145. In component 2 the project applies a resilience model targeting women, youth-headed households and the landless poor to reduce pressures on the ecological services. It will promote pilots for complementary, non-competitive and non-extractive forms of livelihoods that are not directly dependent on the pasture eco-services. It will also promote energy-saving and climate-smart pilots that will build climate change adaptation into the DiMMA project through mechanisation hereby improving the quality of the dairy produce.

#### II. Screening and Categorisation.

#### i) ESP Screening and categorisation

- 146. DiMMAdapt project is an environmentally positive project with no potentially adverse impacts, it is a project that is the result of the Climate Change National Adaptation Plan sponsored by IFAD and the concerns raised in the IFAD SECAP assessment of the DiMMA project. Following the risk assessment detailed in section III below and the IFAD SECAP (see part II-ii hereunder) the project corresponds to a 'category B' due to some minor risks for which mitigation measures have been taken and integrated into the combined DiMMA and DiMMAdapt projects and described in the ESMP below. Overall, the potential environmental and social risks posed by the DiMMAdapt project are limited and the project will make a net-positive contribution to ENRM and climate change adaptation as it is estimated it will result in the sequestration of an estimated 521,685 tCO2eq and build natural resilience to the impacts of climate change.
- 147. The identified risks primarily relate to the possibility of cattle numbers and related GHGs to increase as result of the DiMMA project. These risks have been addressed under ESP 11 in section III, in the management plan in section IV below, as well as being integrated into output 1.2.2. Cattle numbers will be registered and verified through two government agencies APMA and FSA (Agriculture Projects Management Agency and the Food and Safety Agency) that are already in direct contact with beneficiaries in relation to the DiMMA Artificial Insemination (AI) programme. DiMMAdapt will also build on the experience of the IFAD/GEF Community-Based Integrated Natural Resources Management Project (CBINReMP) in Ethiopia and partner with an international institution specialised in measuring GHG emissions and offsetting. PUAs that are found to have increased cattle numbers will need to demonstrate that their PMPs are offsetting GHGs by an equivalent amount and the continuation of the grant cycle will be dependent on this evidence. Through these measures DiMMAdapt will result in a full registry of cattle that will be verified by the FSA, it will result in independently calculated GHG emissions, and have a management system in place that will offset any increases.
- 148. Beyond this, some further minor screening will need to take place for ESPs 9,10 and 14 as the project does not have defined project sites and it is therefore not possible to determine whether there are protected natural habitats, critical biodiversity or cultural heritage in the project areas.

Table 15 Adaptation Fund environmental and social checklist

Table 15 Adaptation Fund	d CriviroriiriCritar ari	
Checklist of environmental and social principles	No further assessment required for compliance	Potential impacts and risks – further assessment and management required for compliance
ESP 1 Compliance with the Law	X	No risk.
ESP 2 Access and Equity	X	No risk.
ESP 3 Marginalized and Vulnerable Groups	X	No risk.
ESP 4 Human Rights	X	No risk.
ESP 5 Gender Equity and Women's Empowerment	X	No risk.
ESP 6 Core Labour Rights	X	No Risk.
ESP 7 Indigenous Peoples	X	Not applicable as there are no indigenous peoples in Georgia.
ESP 8 Involuntary Resettlement	X	<b>Not applicable</b> The project does not involve any involuntary resettlement.
ESP 9 Protection of Natural Habitats		Low risk.  During the mapping of the project activities the PMU will identify and exclude protected natural habitats ensuring that they will not directly or indirectly impact protected areas or high value conservation areas.
ESP 10 Conservation of Biological Diversity		Low risk.  During the mapping of the project activities the PMU will conduct a full analysis on the potential impact on critical biodiversity in the project areas and take corrective measures to ensure their protection
ESP 11 Climate Change		Low risk.  DiMMAdapt will not introduce additional animals but, because of enhanced access to marketing facilities, the project could indirectly cause an increase in livestock numbers, which would cause additional GHG emissions.  Even with an increase of 1,000 heads of cattle, the DiMMAdapt project constitutes a net carbon sink, because of the reafforestation and pasture rehabilitation components built into the PMPs.  The ESMP and DiMMA M&E framework will ensure all herders taking part in the project will have their cattle registered and herd sizes will be monitored. Any potential increase in cattle numbers by DiMMA will be offset through the planting of trees as part of the PMPs in DiMMAdapt.
ESP 12 Pollution Prevention and Resource Efficiency	X	No risk.

Checklist of environmental and social principles	No further assessment required for compliance	Potential impacts and risks – further assessment and management required for compliance
ESP13 Human Health	X	No risk.
ESP 14 Physical and Cultural Heritage		Low risk  All cultural heritage sites in the project areas will be mapped, avoided and reported on in the PPR as part of the ESMP. The project will ensure whether there are any national cultural heritage sites in the project areas and propose measures to avoid any alteration, damage, or removal of physical cultural resources, cultural sites, and sites with unique natural values.
ESP 15 Lands and Soil Conservation	X	No risk.

#### ii) Alignment between ESP/AF and SECAP/IFAD

- 149. IFAD's Social, Environmental and Climate Assessment Procedures (SECAP) were approved by the Executive Board became effective in 2015 and were updated in 2017. These procedures defined an improved course of action for assessing social, environmental and climate risks to enhance the sustainability of results based country strategic opportunities programmes (RB-COSOPs), country strategy notes (CSNs), programmes and projects. SECAP along with the guidance statements (GS) sets out the mandatory requirements and other elements that must be integrated throughout the project life cycle. The 2017 updated version: (i) draws on lessons learned in SECAP's implementation from 2015 to the present; (ii) clarifies the mandatory and non-mandatory requirements applicable to IFAD-supported investments; (iii) further aligns IFAD's environmental and social standards and practices with those of other multilateral financial institutions; (iv) reflects IFAD's complementary policies<sup>22</sup> and climate mainstreaming agenda; (v) enables IFAD's continued access to international environment and climate financing; and (vi) better aligns IFAD's programming with the General Conditions for Agricultural Development Financing<sup>23</sup>. All IFAD projects entering the pipeline are subject to an environmental, social and climate risk screening, and are assigned a risk category for environment and social standards (A, B, C), and for climate vulnerability (high, moderate, low). These findings, along with subsequent analysis and assessments, must be reflected in the project's SECAP review note. Projects with environment and social category "C" and climate risk "low" do not require any further analysis.
- 150. All category "B" projects must have a SECAP review note including a matrix of the environment and social management plan (ESMP) at design stage. The identified social and environmental risks, and opportunities-management measures must be reflected in the project design and the project design report (PDR). The ESMP matrix must be integrated into the project's implementation manual or developed as a stand-alone guidance document for the project management unit late in the design stage or early in implementation. All category "A" projects must have an ESIA at the design stage (or relevant stage of implementation). The draft and final ESIA reports, and other relevant documents<sup>24</sup> must be disclosed in a timely and accessible manner at the quality assurance stage (or other stages during project implementation).
- 151. For all projects with a "moderate" climate risk classification, a basic climate risk analysis must be conducted during the project design stage and included in the SECAP review note. Adaptation and mitigation measures must be mainstreamed into the project design and PDR. For all projects with

<sup>22</sup> Including, but not restricted, to policies on targeting (2006), gender equality and women's empowerment (2012), indigenous peoples (2009). Available at: www.ifad.org/operations/policy/policy/docs.htm.

<sup>&</sup>lt;sup>23</sup> https://www.ifad.org/documents/10180/e72d1b36-58ed-4630-b683-7b22f4075e73 See section 7.01(a)(vi)

<sup>&</sup>lt;sup>24</sup> Including environment and social management frameworks (ESMFs), draft resettlement action plans and frameworks (RAFs), draft mitigation plans and documentation of free, prior and informed consent (FPIC) and indigenous plan (IP) consultation processes.

"high" climate risk classification, an in-depth climate risk analysis must be conducted during project design and adaptation and risk-mitigation measures must be mainstreamed into the project design and PDR.

152. IFAD SECAP includes 14 Guidance Statements (GS) with: (i) an introduction to each subject, (ii) how the subject has been addressed in IFAD projects, (iii) the environmental, climate change and social issues linked to the subject; (iv) Criteria for environmental screening and scoping of IFAD projects; (v) potential mitigation and adaptation plans and measures for controlling adverse impacts, (vi) the international legal context. The following table provides some information about the relation between AF ESP Principles and IFAD SECAP (for further information, please visit <a href="https://www.ifad.org/topic/gef/secap/overview">https://www.ifad.org/topic/gef/secap/overview</a>).

AF ESP Guidance Principles	IFAD SECAP GS, Guiding Values and Principles
ESP1 Compliance with the Law	- SECAP requires that activities in the framework of the IFAD financed projects or programmes meet IFAD's safeguard policy guidance, comply with applicable national laws and regulations (labour, health, safety, etc.) and international laws and treaties, and the prohibited investment activities list produced by the International Finance Corporation is adhered to.  - Project design should review: (i) current national policies, legislation and legislative instruments governing environmental management health, gender and social welfare, climate change (mitigation and adaptation) and governance with their implementation structures, identify challenges, and recommend appropriate changes for effective implementation; (ii) all relevant international treaties and conventions on the environment, climate change, health, gender, labour and human rights to which the country is a signatory.
Principle 2 Access and Equity	Access and Equity is a cross-cutting issue in all the 14 SECAP Guidance Statements. SECAP requires that projects and programmes ensure the participation of target groups and equitable distribution of benefits. When projects result in physical or economic displacement (affecting access and user rights to land and other resources), the borrower or grant recipient should obtain FPIC from the affected people, document stakeholder engagement and consultation process and prepare resettlement plans or frameworks. The documents must be disclosed in a timely and accessible manner at the QA or relevant implementation stage.  GS 7 - Waterseln the case of water-related projects like the water points in DiMMAdapt, project design should: (i) consult all local water users, and involve beneficiaries in all stages of infrastructure development, from design, through operation and management, to rehabilitation and reconstruction; (ii) ensure equitable, reliable and sustained access to, and use and control of, water; (iii) address the gender dimensions in all stages.
	GS 11: Development of value chains, micro- and small enterprises (MSEs) From a social perspective, additional good practices for IFAD's support to and promotion of value chain and MSE development might include among others: (vi) favourable working conditions within newly created green jobs throughout the value chain, including in local food systems; (vii) improving workplace safety and reducing community exposure to environmental hazards and public health risks; (viii) creation of specific employment and entrepreneurial opportunities for youth, for example in supply of information or support services to the value chain; (ix) harmonization with national and international labour standards; and (x) strengthened capacity for good practices, including employment opportunities for landless and other marginalized groups.  Other IFAD policies that support and complement this principle are: Rural Enterprise Policy, Rural Finance Policy, Private Sector Strategy, Improving Access to Land Tenure Security Policy, Gender Equality and Women's Empowerment Policy, Engagement with Indigenous Peoples Policy, Targeting Policy, Youth Policy Brief, Climate Change Strategy. Moreover, IFAD has been supporting the Principle

for Responsible Agricultural Investment (PRAI), the African Land Policy Framework and Guidelines, including the Guiding Principles on Large Scale Land-based Investments, along with other frameworks and guidelines aimed at the social and economic empowerment of poor rural women and men and social and economic equity more generally.

# ESP 3 Marginalised and Vulnerable Groups.

Marginalized and Vulnerable Groups is a cross-cutting issue in all the 14 SECAP Guidance Statements. A robust SECAP process requires attention to social dimensions such as land tenure, community health, safety, labour, vulnerable and disadvantaged groups, and historical factors, particularly in relation to natural resource management. It not only looks at compliance (e.g. managing potential negative impacts), but expected positive impacts and ways to maximize opportunities. To assure a good contribution to the quality of SECAP, project design should assess the socio-economic and cultural profile, including key issues relating to disadvantaged or vulnerable groups, conflict, migration, employment and livelihoods. Consultation with communities and stakeholders must be maintained throughout the project lifecycle, especially in high-risk projects. For investment projects with a projected high sensitivity to climate hazards, IFAD requires a climate vulnerability analysis which can help to improve the targeting of investment actions to include the most vulnerable and least resilient target groups.

GS 13 – Physical and economic resettlement. Specific attention should be given to maximizing opportunities, avoiding involuntary resettlement, enhancing gender equality and women's empowerment and reducing vulnerability to risks/effects of climate change and variability and other project impacts. In any case, emphasis should also be on involving key stakeholders especially vulnerable groups and marginalized poor communities – including female-headed households, the elderly, or persons with physical and mental disabilities – in project design and implementation, and addressing public health concerns (e.g. HIV/AIDS). Should resettlement or economic displacement be envisaged, the FPIC and the do-not-harm principles – which are two pillars of IFAD's Improving Access to Land Tenure Security Policy - – will be followed at all times and for all its beneficiaries for "any development intervention that might affect the land access and use rights of communities.

GS 11: Development of value chains, micro- and small enterprises (MSEs). From a social perspective, additional good practices for IFAD's support to and promotion of value chain and MSE development might include among others: (vi) favourable working conditions within newly created green jobs throughout the value chain, including in local food systems; (vii) improving workplace safety and reducing community exposure to environmental hazards and public health risks; (viii) creation of specific employment and entrepreneurial opportunities for youth, for example in supply of information or support services to the value chain; (ix) harmonization with national and international labour standards; and (x) strengthened capacity for good practices, including employment opportunities for landless and other marginalized groups. Other IFAD policies that support and complement this principle are: Improving Access to Land Tenure Security Policy, Gender Equality and Women's Empowerment Policy, Engagement with Indigenous Peoples Policy, Targeting Policy, Youth Policy Brief, Climate Change Strategy, Rural Enterprise Policy, Rural Finance Policy, Private Sector Strategy.

#### ESP 4 Human Rights

Human Rights is a cross-cutting issue in all the 14 SECAP Guidance Statements. Among the Guiding Values and Principles for SECAP, there is the principle to "support borrowers in achieving good international practices by supporting the realization of United Nations principles expressed in the Universal Declaration of Human Rights and the toolkits for mainstreaming employment and decent work".

#### ESP 5 Gender Equality and Woman's Empowerment.

Gender Equality and Women's Empowerment is a cross-cutting issue in all the 14 SECAP Guidance Statements. GS 11 – Development of value chains, micro- and small enterprises (MSEs) Well-designed value chain projects can drive improved natural resource management, climate resilience, gender equality, decent labor

and working conditions, community health and safety, and poverty alleviation.

Two key issues to manage in all value chain projects are (i) gender and (ii) food security (IFAD 2014). Different stages and functions of any value chain will be associated with gender-specific knowledge, assets, decision-making powers and responsibilities. Household food security and nutrition may be at risk in value chain designs that emphasize mono-cropping and commercial sales at the cost of local food access or labour demands. Additional good practices for IFAD's support to and promotion of value chain and MSE development might include: (i) gender-sensitive approaches to vocational training, business skills development, small-scale processing infrastructure, contract development and other value chain innovations; (ii) corporate social responsibility strategies that improve women's economic and decision-making position within value chains. Inclusion of youth is also a growing issue in value chains (UNIDO 2011), being carefully addressed in IFAD projects.

Other IFAD policies that support and complement this principle are: Gender Equality and Women's Empowerment Policy, Rural Enterprise Policy, Rural Finance Policy, Private Sector Strategy, Improving Access to Land Tenure Security Policy, Engagement with Indigenous Peoples Policy, Targeting Policy, Youth Policy Brief, Climate Change Strategy.

## Principle 6 Core Labour Rights.

Core Labour Rights is a cross-cutting issue in all the 14 SECAP Guidance Statements. A robust SECAP process requires attention to social dimensions such as land tenure, community health, safety, labour, vulnerable and disadvantaged groups, and historical factors, particularly in relation to natural resource management. One of the guiding values and principles for SECAP is to minimize adverse social impacts and incorporate externalities. Avoid and mitigate any potential adverse impacts on health and safety, labour and working conditions and well-being of workers and local communities.

GS 3 – Energy Gender-related differences and inequalities influence the outcomes of energy planning projects. Attention should be given to women's time and labour constraints; women should be provided with opportunities to participate in decision-making regarding the development and adaptation of fuel-efficient technologies, and with the necessary technical skills to compete with men in green job opportunities. Giving women and men access to project participation can change overall gender inequality. The harnessing of rural renewable energy sources to create a rural energy market offers many opportunities for improving gender balance: field experience shows that many activities— such as commercial distribution, rural credit, marketing, training and agricultural work for securing feedstock for bio-energies — would benefit from increased entrepreneurship and leadership of rural women in the energy value chain.

GS 11 – Development of value chains, micro- and small enterprises (MSEs) With large private agribusinesses, IFAD project design teams and project implementers can refer to IFAD's principles under Private Sector Strategy (IFAD 2011a). These principles include ensuring that large and international companies that partner with IFAD comply with social and environmental standards, and are regularly assessed through due diligence during project preparation and implementation.

Other IFAD policies that support and complement this principle are: Gender Equality and Women's Empowerment Policy, Rural Enterprise Policy, Rural Finance Policy, Private Sector Strategy, Engagement with Indigenous Peoples Policy, Targeting Policy, Youth Policy Brief, Climate Change Strategy.

#### ESP 7 Indigenous people

According to SECAP, when impacting indigenous peoples, the borrower or the grant recipient must seek FPIC from the concerned communities, document stakeholder engagement and consultation process and prepare an indigenous plan (IP). Whenever FPIC is not possible during project design, the FPIC implementation plan should specify how FPIC will be sought during early implementation. The FPIC plan and related documents must be disclosed in a timely and accessible manner at the QA or relevant stage during implementation. FAD SECAP promotes the Indigenous Peoples Plan as a tool to ensure that the design and implementation of projects foster full respect for

indigenous peoples' identity, dignity, human rights, livelihood systems and cultural uniqueness, as defined by the indigenous peoples themselves. It also ensures that the affected groups receive culturally appropriate social and economic benefits, are not harmed by the projects, and can participate actively in projects that affect them. Other IFAD policies that support and complement these principles: Indigenous People's Policy; Targeting Policy; Gender Policy; Climate Change Strategy

#### ESP 8 Involuntary Resettlement

Two Guidance Statements are related to Principle 8: GS 13 – Physical and economic resettlement; GS 8 – According to SECAP, when projects result in physical or economic displacement (affecting access and user rights to land and other resources), the borrower or grant recipient should obtain FPIC from the affected people, document stakeholder engagement and consultation process and prepare resettlement plans or frameworks. The documents must be disclosed in a timely and accessible manner at the QA or relevant implementation stage.

Throughout the process of identification, planning, implementation and evaluation of the various elements of resettlement or economic displacement and their impacts, adequate attention will be paid to gender concerns: specific measures addressing the needs of female headed households, gender- inclusive consultation, information disclosure, and grievance mechanisms will be put in place in order to ensure that women and men will receive adequate and appropriate compensation for their losses and to restore and possibly improve their living standards.

Other IFAD policies that support and complement this principle are: Gender Equality and Women's Empowerment Policy, Engagement with Indigenous Peoples Policy, Targeting Policy, Land Policy, ENRM Policy, Youth Policy Brief, Climate Change Strategy.

# ESP 9 Protection of Natural Habitats

Six Guidance Statements are related to Principle 9: GS 6 – Rangeland-based livestock production; GS 7 – Water; GS 1 – Biodiversity; GS 3 – Energy; GS 5 – Forest Resources GS 7 – Water:

According to SECAP, Water-related projects requires projects to: (i) assess watershed protection needs and measures to preserve surface and underground water hydrology, and ensure water quality and supply within and adjacent to the project area; (ii) avoid detrimental changes in downstream water flow; (iii) limit erosion in watershed areas, intakes, waterways and reservoirs, including by designing all infrastructure to minimise scouring, sedimentation and stagnant water and to facilitate cleaning; (iv) Explore options for rewarding communities for watershed or ecosystem services (financially and non- financially) or benefit-sharing mechanisms.

Other IFAD policies that support and complement these principles are: Environment and Natural Resources Management (ENRM) Policy; Land Policy; Climate Change Strategy.

#### ESP 10 Conservation of Biodiversity

GS 1 - Biodiversity FAD can protect biodiversity by designing its projects appropriately, ensuring that they are implemented sustainably with full community participation, and providing sound recommendations for improving borrowing countries' agricultural policies, many of which are currently top-down. The following are the issues to be considered in this identification process: (i) Adopt an ecosystem perspective and multi-sectoral approach to development cooperation programmes; (ii) Promote fair and equitable sharing of costs and benefits from biodiversity conservation and sustainable use at all levels: local, national, regional and international; (iii) Encourage full stakeholder participation, including partnerships between civil society, government and private sector; (iv) Ensure that IFAD projects and programmes are consistent with the wider policy framework, and/or changes are made for supportive policies and laws; (v) Ensure that institutional arrangements are effective, transparent, accountable, inclusive and responsive; (vi) Provide and use accurate, appropriate, multidisciplinary information, accessible to, and understood by, all stakeholders; (vii) IFAD's investments should be sensitive to, and complement, local and national structures, processes and capacities. Mitigation activities to eliminate or reduce the negative impacts of a project on biodiversity should follow the following order of preference: (1) Complete avoidance of adverse impact; (2) Reduction of impacts on biodiversity where unavoidable; (3) Restoration of habitats to their original state; (4) Relocation of affected species; (5) Compensation for any unavoidable damage.

Other IFAD policies that support and complement these principles are: Environment and Natural Resources Management (ENRM) Policy; Land Policy; Climate Change Strategy.

#### ESP 11 Climate Change

Climate change is a cross-cutting issue in all the 14 SECAP Guidance Statements. SECAP asks to incorporate climate change risk analysis into projects, which are subject to an environmental, social and climate risk screening, and are assigned a risk category for climate vulnerability (high, moderate, low).

GS 7 – Water In the case of water irrigation projects, the potential impacts of climate change on water availability should be thoroughly examined when designing any type of intervention – climate moisture index, local climate variability data and projections can be very useful in this regard. Projects in areas prone to floods, drought and other natural disasters often require explicit incorporation of climate change effects into economic analysis, including assessment of the cost of adaptation and measures for reducing vulnerability at the river basin or watershed level (World Bank, 2009). Multiple-benefit approaches or technologies that have positive impacts on climate resilience, yields and soil moisture, such as rainwater harvesting and conservation agriculture, should be promoted.

GS 11: Development of value chains, micro- and small enterprises (MSEs): From a climate perspective, additional good practices for IFAD's support to and promotion of value chain and MSE development might include: (i) development of early warning systems and contingency plans for climate shocks and extreme events across the full value chain including transport and storage; (ii) introduction of protective features and reinforcements into the design of critical infrastructure to handle higher maximum water run-off and higher temperatures; (iii) inclusion of climate criteria in corporate standards and protocols; (iv) financial channels to reduce risks associated with innovation (e.g. microfinance, small grants programs, index-based weather insurance); (v) renewable energy sources to cover changing requirements for grain processing, fish drying and other value-adding activities; (vi) use of hazard exposure and crop suitability maps to inform siting of processing facilities; (vii) harmonization with national climate change policies and international commitments; (viii) strengthened capacity for good practices, including building stronger knowledge systems and institutions for ongoing adaptation to progressive climate change; and (ix) incorporation of measurable climate change mitigation practices where relevant, that reduce greenhouse gas emissions, such as agroforestry, measures to increase soil carbon, and efficiency measures in the value chain that reduce output to input ratios for materials, energy and water (IFAD 2015). Reductions in greenhouse gas emissions should be measured where technically and financially feasible. The FAO EX-ACT tool is a good example already being used in some IFAD projects.

# ESP 12 Pollution Prevention and Resource Efficiency.

Five Guidance Statements are related to Principle 8: GS 6 – Rangeland- based livestock production; GS 7 – Water; GS 1 – Biodiversity; GS 3 – Energy; GS 5 – Forest Resources; GS 2 - Agrochemical.

GS 2 – Agrochemicals DIMMAdapt will minimise agrochemical use, but whenever an IFAD project includes the purchase, promotion or use of agrochemicals, environmental analysis should seek to address the following issues: (i) Identification of specific crops and their existing or potential pests requiring pest management; (ii) Identification of nationally approved and available pesticides, and management and application techniques for their judicial and effective use to protect human and environment health; (iii) Assessment of local and national capacity for the safe handling, use, storage, disposal and monitoring of agrochemicals; (iv) Development of an IPM programme for minimizing /optimizing pesticide application, including – if possible – provisions for monitoring residues on crops and in the environment; (v) Reduction of environmental impact.

	<b>GS 7</b> – Water (Agriculture and domestic use) ssues to be addressed in the design phase:
	(a) Watershed protection: Preserve surface water and underground water hydrology, and ensure water quality and supply within and adjacent to the project area. Avoid detrimental changes in downstream water flow. Limit erosion in watershed areas, intakes, waterways and reservoirs, including by designing all infrastructure to minimize scouring, sedimentation and stagnant water and to facilitate cleaning. Explore options for rewarding communities for watershed or ecosystem services (financially and non-financially) or benefit-sharing mechanisms.
	(b) Participation of target groups and equitable distribution of benefits: Consult all local water users, and involve beneficiaries in all stages of infrastructure development, from design through operation and management, to rehabilitation and reconstruction. Ensure equitable, reliable and sustained access to, and use and control of, water. Address the gender dimensions in all stages.
	(c) Climate change: Incorporate climate change risk analysis into projects; the potential impacts of climate change on water availability should be thoroughly examined when designing any type of intervention – climate moisture index, local climate variability data, and projections can be very useful in this regard. Projects in areas prone to floods, drought and other natural disasters often require explicit incorporation of climate change effects into economic analysis, including assessment of the cost of adaptation and measures for reducing vulnerability at the river basin or watershed level (World Bank, 2009). Promote multiple-benefit approaches or technologies that have positive impacts on climate resilience, yields and soil moisture, such as rainwater harvesting and conservation agriculture.
	Other IFAD policies that support and complement these principles are: Environment and Natural Resources Management (ENRM) Policy; Land Policy; Climate Change Strategy.
ESP 13 Human Health	GS 14: Human health When community health is significantly affected, a health-impact assessment must be conducted and mitigation measures included in the project design.
ESP 14 Physical and Cultural Heritage.	GS 9 – Physical cultural resources (PCR) According to SECAP, the borrower will address PCR in programmes/projects financed by IFAD in the context of the environmental and social assessment (ESA) process established by IFAD's SECAP. The SECAP prescribes general steps for programmes/ projects that apply in cases involving PCR: screening; collecting data; assessing impacts; and formulating mitigating measures.  Other IFAD policies that support and complement this principle are: Gender Equality and Women's Empowerment Policy, Engagement with Indigenous
ESP 15 Lands and Soil Conservation.	Peoples Policy, Targeting Policy, ENRM Policy, Climate Change Strategy.  Three Guidance Statements are related to Principle 15: GS 5 – Forest Resources; GS 6 – Rangeland-based livestock production; GS 7 – Water (Agriculture and domestic use);
20,000,100,00	IFAD has demonstrated a firm commitment towards land, soil and water conservation as detailed under ESP 15 in section III below.  Other IFAD policies that support and complement these principles: Land Policy; Targeting Policy; ENRM Policy; Climate Change Strategy.

#### III. Environmental and Social Impact Assessment

#### Principle 1: Compliance with the Law.

153. No further assessment of potential impacts and risks is required for compliance with the law, since require prior permissions are required and the project complies with all relevant national legislation and policies on agriculture, water management, climate change adaptation, employment, women's rights, among others. As detailed in section 'II-E':

- i. The project will be in full compliance with the law on water (No. 494) that protects water bodies and ensures the rational use of water resources. The project will be in compliance through the promotion of nature conservation that will result in the retention of water in soil; improve drainage; promote spring restoration; and shade through reforestation in water points. The project will not be in violation of this law.
- ii. The project has consulted with national stakeholders and determined it is also compliant with the Law on Environmental Impact Permits that regulates any organised activity or action which poses a threat to human health or life as well as cultural and material values; the planned activities will not trigger requirements for Environmental Impact Permits.
- iii. Gender Law (No.2394) will be fully complied with as the project will not discriminate against women in any way. The project will promote gender awareness raising and target 30 percent of women that is reflective of the 30 percent of woman-headed family holdings. The project will engage in gender sensitisation and gender promotion, as well as to empower women by increasing their incomes and promote them into decision making positions.
- iv. The project will at all times comply with the Code of Good Agricultural Practice. It will promote good agricultural practices that adhere to the legal obligations, recommendations and practical advice for farmers involved in agricultural production and preservation of the rural environment. The project will achieve this through the promotion of community-based pasture management plans that aim to rehabilitate degraded pastures.
- v. DiMMAdapt will through the PMPs promote the conservation and regeneration of natural landscapes including forests and in doing so will ensure adherence to the Forest Code. The Forest Code establishes legal grounds for conducting tending, protection, restoration, and use of the Georgian Forest Fund and its resources. It conserves and protects unique natural and cultural environment and its specific components flora and fauna inclusive, biodiversity, landscape, cultural and natural monuments located in forests, and the endangered plant species; regulating harmonized interrelations between these components.
- vi. The project will also ensure compliance with the Law on Environmental Protection, as this is the main objective of the DiMMAdapt. The project aims to achieve this through multiple approaches including through awareness raising demonstrations, training, the development of PMPs to ensure pasture and fodder conservation, increased productivity but also DRR with reduced flooding, mudslides and general land degradation.

#### **Principle 2: Access and Equity**

- 154. No Further assessment of potential impacts and risks is required for compliance with the access and equity since the project will not reduce or prevent communities in the targeted areas from accessing basic services. The project will take a number of transparent steps that will help ensure that the benefits of the project are being distributed fairly with no discrimination nor favouritism. Primarily, project targeting has been agreed with the government and comprises targeting criteria based on gender and age quotas. The project will advertise broadly through the mass media (radio, social media, town hall and village meetings, workshops etc.) for the implementation of an outreach/mobilisation strategy. Beneficiaries will be explained as they have been throughout the participatory and gender-balanced consultations during the design, that this is a project with a strong focus on women and youth, but that also adult men will also be eligible.
- 155. The DiMMAdapt targeting strategy is fully integrated into that of DiMMA and was developed after a review by the Independent Office of Evaluation (IOE) in the Country Strategy and Programme Evaluation (CSPE) of key concerns related to ensuring inclusiveness and women's roles. This has led to the targeting of the most vulnerable categories in society with quotas of at least 30 percent of women participation across all activities as well as 50 percent youth participation. The project will also directly target those regions that are identified as being inhabited only by rural poor smallholder farmers. The areas have also been recognised to be climate vulnerable as a result of the detailed climate change study conducted by IFAD. The project hereby ensures that that the targeted beneficiaries will be rural poor and climate vulnerable smallholders as well as the vulnerable categories of women and youth.

#### **Principle 3: Marginalised and Vulnerable Groups.**

- 156. The project has been shown not to pose any risks to the marginalised and vulnerable communities. The design team had a Gender and Targeting Specialist who conducted a poverty, targeting and gender-sensitive assessment in the targeted governorates. The project targeting strategies have been designed based on these assessments and presented in section I-A. The specialist collected information and undertook consultations with local officials and a number of marginalized and vulnerable members of the local communities.
- 157. **IDPs.** Georgia has a high number of vulnerable groups, such as Internally Displaced Persons (IDPs). These are people that have escaped conflicts or have had to leave their homes in two waves: first wave was in the early nineties from the Tskhinvali Region-South Ossetia and the Abkhazian Autonomous Republic, and second wave was again in August 2008. Families displaced from Abkhazia have mainly settled in the adjacent regions of Samegrelo and Imereti, and in major urban areas such as Tbilisi and Batumi. IDPs from the Tskhinvali Region South Ossetia are largely located in the adjacent region of Shida Kartli.
- 158. DiMMAdapt (and DiMMA) will ensure that it includes marginalised groups, such as IDPs and ethnic minorities addressing their specific needs and using appropriate outreach approaches, such as elaboration of programme materials in other languages, organizing information delivery to these groups. The policy and legislation development supported by DiMMA would ensure that all have fair and equitable access, as well as protected rights to these natural resources; that IDPs, ethnic minorities, women, youth and other vulnerable groups have representation or voice in decision making on allocation of pasture use rights. There will be specific efforts made in undertaking effective outreach efforts to increase awareness and disseminate information among these groups on Programme's benefits and opportunities.
- 159. **Poverty** in Georgia was estimated at 32 percent in 2016, decreasing from a peak of 46.7 percent in 2010. Poverty is more widespread in rural areas, where every second household can be considered poor along the USD2.50/day international poverty line. Also, the youth and women experience difficulties in Georgia due to patriarchal attitudes, with limited access to decision-making at the family-and community-level, limited resources and assets to increase and improve production. The project will address these challenges by directly targeting vulnerable households and creating linkages between the latter, Service Providers (SPs) and dairy aggregators along the dairy value chain to improve livelihoods.
- 160. Youth (men up to 35 years and women up to 40 years old) will be a target beneficiary in all DiMMA and DiMMAdapt activities. The upper age limit for women youth is to create a more level field given the greater obstacles women face in the labour market, through discrimination and also because of family responsibilities. Quotas for young people participation in the PUAs will be set at 50 percent for and they will have preferential treatment in selection of all beneficiaries; and participation in the FLSP will be set at 100 percent. It is often difficult for young people to access various programs and interventions due to the patriarchal traditions, shortage of knowledge and experience, lack of capital and collateral, as well credit history and they face even more challenges in rural areas of Georgia. This vulnerable group will be engaged in all programme activities and the details of their inclusion will be spelled out in the detailed design document and the Project Implementation Manual (PIM).
- 161. **Women** engaged in livestock and women led households/farms comprise another vulnerable group, which is cross cutting in all types of beneficiaries and which requires special support to be included in and benefit from the Programme. Targets for women will be 30 percent of beneficiaries since they play an important role in livestock rearing at the household or farm level, though mostly as labour, the DiMMAdapt project is a great opportunity to increase their knowledge, raise incomes and improve their livelihoods. As with youth, women experience difficulties due to patriarchal attitudes with limited access to decision making at the family and community level, have limited resources and assets to increase and improve production. Georgia's women are legally entitled to own and inherit land and property, 25 but customary practices usually give privileges to men in property inheritance, ownership, and administration. 26

68

<sup>&</sup>lt;sup>25</sup> Article 21 of the Constitution guarantees equal property rights: "Abrogation of the universal right to ownership, acquisition, alienation or inheritance of property shall be inadmissible" (Chapter One, Article 21.1, Constitutional Law of Georgia. www.parliament.ge/uploads/other/28/28803.pdf).

<sup>&</sup>lt;sup>26</sup> N. Dudwick. 2015. "Missing Women" in the South Caucasus: Local Perceptions and Proposed Solutions. *Report 94705*. Washington, DC: World Bank.

- 162. **Non-discrimination** of vulnerable people applies to all vulnerable categories as mentioned above but also extends to the elderly and persons with disabilities. IFAD will at all times in all consultations ensure that no vulnerable people will be discriminated in any. Should any of the beneficiaries fall into this category, efforts will be made to facilitate access to the project's services, events, and any other activities related to the project.
- 163. **Monitoring**. The DiMMAdapt M&E system will be fully integrated with that of the DiMMA that will have a dedicated M&E officer as well as a Gender Focal Point. This will ensure that the system will collect gender and age disaggregated data, produce gender knowledge and monitor investments in poor and climate vulnerable regions. The gender perspective will be systematically mainstreamed at individual and organisational levels into PMU management from the start via quantitative and qualitative participatory monitoring and evaluation, ad hoc studies, and workshops. As per AF gender policy, during implementation the gender focal point will ensure project compliance with the gender policy guidelines. The assessment will include but not be limited to the questions under Implementation, Performance Monitoring and Evaluation.

#### Principle 4: Human Rights.

- 164. No further assessment of potential impacts and risks is required for compliance with human rights since the project is designed to respect and adhere to the requirements of all relevant conventions on human rights in compliance with the ESP. Among the Guiding Values and Principles for IFAD's Social Environmental Climate Assessment Procedures (SECAP), is the principle to "support borrowers in achieving good international practices by supporting the realization of United Nations principles expressed in the Universal Declaration of Human Rights and the toolkits for mainstreaming employment and decent work".
- 165. Georgia has ratified eleven human rights Conventions and optional protocols including against torture; civil and political rights; the elimination of discrimination against women; racial discrimination; rights of the child; and persons with disabilities. Georgia also does not have any pending human rights issues with the Human Rights Council Special Procedures, and neither are there pending OHCHR assessment recommendations. DiMMA and DiMMAdapt will address basic human rights that aim to redress the disparities in standards of living and access to a healthy environment for women, children, youth and marginalised.
- 166. Any observed human rights violations will be reported on. The project will respect international human rights, it integrates overarching human rights principles in order to strengthen social and environmental sustainability by including measures to assist the republic of Georgia in these respects. Information on any human rights violations will be reported by AF staff to investigate incidents and undertake a variety of actions aimed at either preventing, stopping the violations or obtaining some remedy from the relevant duty bearer on behalf of those affected.

#### Principle 5: Gender Equality and Women's Empowerment.<sup>27</sup>

- 167. The project has taken proactive measures to integrate gender focused development strategies that will ensure it will not pose a risk to the principle of gender equality and women's empowerment.
- 168. Gender Equality Policy and Legal Framework. Women enjoy equal rights in Georgian legislation. It does not discriminate against women and the Constitution of Georgia guarantees equal rights to both men and women. A Gender Equality Law was adopted in 2010 and aimed to ensure women's security, equality in the labour market and the strengthening of women's political participation. The Law established the Advisory Council on Gender Equality which is tasked to monitor the implementation of national action plans on gender equality, check the gender component of legislative acts, make recommendations and provide annual reports to the Parliament. The Law also states that local self-government bodies along with central legislative bodies are obliged to ensure identification and elimination of discrimination based upon sex. The budget, socio-economic development priorities, municipal programmes and plans of local self-government bodies are to be implemented in such a way as to exclude any kind of gender-based discrimination.
- 169. The non-discrimination Law was adopted in 2014. This Law states the principles of equality and non-discrimination on the basis of gender identity and sexual orientation along with race, colour, language, national, ethnic or social belonging, sex, pregnancy or maternity, marital or health status, disability,

.

<sup>&</sup>lt;sup>27</sup> Project gender screening is available in annex 7

age, nationality, origin, place of birth, place of residence, internal displacement, material or social status, religion or belief, political or any other grounds. The Law includes the principle of equality established by the UN Convention on the Elimination of All Forms of Discrimination Against Women (CEDAW), according to which temporary special measures developed in order to achieve factual equality shall not be considered discrimination. Georgia ratified the CEDAW in 1994, and the Optional Protocol to CEDAW in 2002. The country is a member of the Council of Europe, and ratified the European Convention on Human Rights in 1999.

- 170. **Analysis**. There is a significant number of women headed households in Georgia. Nearly 30 percent of the family holdings were headed by women in 2014 (Agricultural Census, 2014). Women household heads are less likely than male heads of comparable households to be employed and 30 percent of such households fall under the 40-poverty percentile. Households headed by women are more likely to be poor than those headed by men. Interestingly however, having more women in the household is associated with a lower risk of poverty.
- 171. Women in Georgia are self-employed, engaged in agriculture but mostly as unpaid household labour. Although women's access to education is high, it is not yet reflected in their overall employment and economic participation. About half of economically active women are not in the labour force. It is evident that responsibility for child caring and household errands in Georgia falls disproportionally on women, with 17 percent of women in economically active age being housewives. Due to prevailing traditional gender stereotypes, women are rarely engaged in activities outside the household. This situation is nearly the same in all regions, with increased exclusion (due to language and cultural barriers) for women in areas populated by ethnic and religious minorities.
- 172. Women are concentrated in the informal sector and lower-paying part-time work (health care, education, and subsistence agriculture). On average, women engage in agricultural work 80 days more than men do, yet their involvement is mostly as unpaid labour. The 2010 USAID gender assessment reported that women and men had distinct and often unequal roles. The study revealed that farms were generally owned and managed by men, and that most female farm owners were over 60, suggesting that "women farmers are less likely to be running farms for commercial purposes."
- 173. Women household heads are less likely than men heads of comparable households to be employed and 30 percent of such households fall under the 40 poverty percentile (World Bank Poverty Assessment, 2016). For the women that are employed in Georgia, the gender pay gap is still pervasive. Although the average difference in monthly remuneration between men and women has decreased from 2012, it is still high, making female's remuneration about 44 percent lower than men's (Geostat, 2016). The difference is smaller in agriculture, where average female remuneration is about 20 percent lower than that of men. Women have little involvement in economic decision-making within the family and do not have the same rights and responsibilities as men do. The major challenges relate to high domestic workload, lack of childcare support services, especially in rural areas, unequal access to assets and resources, as well as traditional patriarchal and in some cases religious attitude to working women.
- 174. **Design.** The IFAD's poverty targeting and gender sensitive design and implementation guidelines were applied for the design of the project and a targeting and gender specialist was part of the design team, who did a poverty, targeting and gender assessment in the targeted areas. This resulted in the project developing a gender targeting strategy that set women quotas at 30 percent in recognition that nearly 30 percent of family holdings were headed by women in 2014 (Agricultural Census, 2014). Women requested for the consultations not to be held separately, and the time and locations of the meetings were determined by the farmers. The mission managed to meet with a number of women groups that are listed in annex 2.
- 175. Project interventions are designed to increase women's incomes, enhance their decision-making and empowerment by promoting them into decision-making positions in the PUAs and promoting their voice and representation in determining pasture user rights. Women's inclusion will involve at least 30% quota reserved for financing women headed households and women managed business out of the total number of: (i) seed capital investments directed to the adoption of improved dairy production systems by target households and adoption of alternative livelihood activities by youth; (ii) jobs created by the small enterprises in the programme area; and (iii) PUA members in PUAs selected for grant financing for improving pastures. The project aims to empower vulnerable women, youth through gender equality awareness raising and improved livelihoods.

-

<sup>&</sup>lt;sup>28</sup> World Bank - Poverty Assessment, 2016

176. Young women up to 40 years of age (men up to 35) will qualify for DiMMAdapt support. Women, for the purposes for the IFAD projects in Georgia qualify as youth up to the age of 40. The social inclusion strategy of DiMMAdapt aims to empower vulnerable women, youth and men smallholder farmers by expanding their economic opportunities, access to climate resilient technologies and technical knowledge in agriculture to better adapt to the challenges of climate change.

#### Principle 6: Core Labour rights.

- 177. The project will not negatively affect Core Labour Rights.
- 178. Georgia has been a member of the ILO since 1993 and it has ratified the eight Fundamental Conventions on: forced labour; freedom of association and protection of the right to organise; the right to organise and collective bargaining; equal remuneration; abolition of forced labour; discrimination (employment and occupation); minimum age; and worst forms of child labour. Georgia has also ratified the governance (priority) convention on employment policy; the tripartite consultation (international labour standards) should have entered into force in May 2019.
- 179. The 2019 Report of the Committee of Experts to the 180<sup>th</sup> International Labour Conference, on the Application of Convention and Recommendations reported on the Application of International Labour Standards in Moldova. It called upon the GoG to:
  - i. Ensure that national legislation, in particular the Labour Code (2006), the Law on Gender Equality (2010), the Law on Elimination of All Forms of Discrimination (2014) and/or the Law on the Public Service (2015), expressly commits to the principle of equal remuneration for men and women for work of equal value in consultation with the social partners;
  - ii. Implement effective enforcement and detection mechanisms to ensure that the principle of equal remuneration for men and women for work of equal value is applied in practice;
  - iii. Take steps to raise awareness among workers, employers and their organizations of the laws and procedures available in order to allow them to avail themselves of their rights;
  - iv. Continue to provide information on decisions handed down by the judiciary, and cases handled by the Office of the Public Defender;
  - v. Continue to provide gender-disaggregated data on labour market participation and remuneration;
  - vi. Provide the Committee of Experts with information related to the 2018–20 Georgian National Action Plan on Gender Equality adopted in May 2018 and its potential impact on the principle of equal remuneration for work of equal value in law and practice; and

#### 180. Of particular relevance to the project the Committee encourages the Government to:

- i. Provide information on the specific measures taken or envisaged in the framework of the State Concept on Gender Equality and the Gender Equality Council Action Plan 2018–20 directly aimed at reducing the gender pay gap. Such measures, may include, for example, undertaking sensitization programmes and awareness-raising activities to overcome traditional stereotypes regarding the role of women in society or adopting measures on shared parental leave, and affordable and available childcare services.
- ii. Continue its efforts in identifying and addressing the underlying causes of inequalities in remuneration, such as gender discrimination, gender stereotypes, and occupational segregation and to promote women's access to a wider range of job opportunities at all levels, including top management positions and higher paying jobs.
- 181. The project will contribute to the raising gender awareness for gender equality to overcome traditional stereotypes regarding the role of women in society. Positive discrimination in favour of women will be used to provide fair and equal opportunity to women who seek employment as labour and gain from wages earned.
- 182. **Child Labour.** IFAD has a longstanding partnership agreement with ILO dating back to 1979 and the project will not engage child labour in any of its activities. The prohibition of child labour will be part of the agreement with the beneficiaries and will be a non-negotiable provision of the agreement. Furthermore, IFAD as part of IFAD's Rural Youth Action Plan 2019-2021 (RYAP), is one of the founding members and has an ongoing partnership with the International Partnership for Cooperation

on Child Labour in Agriculture (IPCCLA). IFAD has been involved in collaboration with United Nations and non-United Nations entities to advocate against child labour in agriculture, and contributed to the preparation of a policy brief entitled "Breaking the rural poverty cycle: Getting girls and boys out of work and into school". IFAD is also an equal opportunities employer and as such it works to ensure that all its projects are free of discrimination in respect of employment and occupation. The project design ensures quotas for women and youth participation and transparent processes for recruitment as well as raising awareness raising about women and youth participation in decision making processes.

#### **Principle 7: Indigenous Peoples.**

183. As there are no indigenous groups in Georgia, the project will not involve any particular indigenous group. This aspect does not seem to be of relevance in terms of further assessment for ESP compliance.

#### Principle 8: Involuntary resettlement.

- 184. No involuntary resettlement is foreseen in any circumstance during project implementation, but at all times the project will work through the national authorities, namely MEPA, to ensure that the vulnerable and marginalised will not be adversely affected. The project will engage in participatory consultative processes that will ensure that everyone's voice can be heard and concerns addressed. IFAD will broadly advertise its grievance procedures.
- 185. Free, Prior and Informed Consent (FPIC) Principle<sup>29</sup>. Should a situation of resettlement or economic displacement arise during the implementation of the project that was not anticipated during design, the implementers and IFAD will ensure that a consultation and negotiation process is undertaken with the potentially affected people, according to the FPIC and do-no-harm principles. In case no agreement is reached, the project implementers will modify the specific interventions associated with the affected people, or halt them if changes are not possible. In the case where project implementers fail to undertake a consultation and negotiation process with the affected people, according to the FPIC and do-no-harm principles, the conditions and terms of the loan or grant agreement could be considered to be breached and the loan could be suspended, following IFAD's normal procedures for loan suspension.

#### **Principle 9: Protection of Natural Habitats.**

186. The project is not expected to have any negative impact on critical natural habitats damage. DiMMAdapt will be implemented in the three contiguous regions of Imereti, Samegrelo-Zemo Svaneti and Samtskhe-Javakheti. The regions in which the project will be implemented have been selected based on a geographical targeting approach explained under paragraphs 47 - 55 of the DiMMAdapt project document and are relatively large mountainous areas where the households are more prone to economic and environmental shocks. The exact project site locations however will be the result of a detailed analysis that will rank all communes in the target areas along identified key criteria. It is at point of design not possible to specify exactly where the project will take place, however every effort will be made to avoid the natural habitat areas that are considered critical. To this effect and as part of the ESMP, the PMU will identify the national critical habitat areas and monitor that the project implementation will not engage in their unjustified conversion or degradation, including those that are legally protected; officially proposed for protection; recognized by authoritative sources for their high conservation value, including as critical habitat; or recognized as protected by local communities. The project will screen the project areas against the list of national protected areas<sup>30</sup> to ensure there is no overlap this screening will be reported on in the PPR. In the event of overlap mitigation measures will be made and will be monitored and reported on by the PMU. The project will comply with the following laws on protecting protected areas.

- Law of Georgia No 2307 of 30 April 2014
- Law of Georgia No 2368 of 6 June 2003 LHG I, No 19, 1.7.2003, Art.128
- Law of Georgia No 4736 of 17 February 2016
- Law of Georgia No 5201 of 8 November 2011

<sup>&</sup>lt;sup>29</sup> Adapted from UN Permanent Forum on Indigenous Issues (UNPFII), 2005, Report on the International Workshop on Methodologies Regarding Free, Prior and Informed Consent and Indigenous People <sup>30</sup> https://apa.gov.ge/en/protected-areas

- Law of Georgia No 476 of 25 March 2013
- Law of Georgia No 5201 of 8 November 2011
- Law of Georgia No 476 of 25 March 2013

#### **Principle 10: Conservation of Biological Diversity.**

- 187. There are no identified risks to biological diversity. To mitigate any possible risks the project will screen the project areas for critical biodiversity to ensure there is no overlap, this screening will be reported on in the PPR. In the event of overlap mitigation measures will be made and will be monitored and reported on by the PMU.
- 188. The project will only utilise ingenious species, hereby mitigating any risk of species invasion. The project will otherwise be actively improving or otherwise protecting natural ecosystem services through outcomes 1.1 and 1.2 of the project. The project will not be exposed to any risks related to conservation and biodiversity and care will be taken to not endanger any flora and fauna habitats particularly endangered species listed in the table below.

Table 16 List of Endangered Flora and Fauna

Description	Name Name
Flora red List of endangered species of trees and plants	<ul> <li>Georgian nuts.</li> <li>High mountain oak.</li> <li>Dea-buckthorn (Hippophaerhamnoides).</li> <li>Caucasian astragalus.</li> <li>Yew.</li> <li>Elm.</li> </ul>
Fauna red list of endangered species of animals and birds.	<ul> <li>Brown bear (Ursusarctors).</li> <li>Caucasian squirrel (Sciurusanomalis).</li> <li>Caucasian heathcock (Tetraomlokosiewiczi).</li> <li>Imperial Eagle (Aquila heliacal).</li> </ul>

#### Principle 11: Climate Change.

- 189. The DiMMAdapt project is a result of a thorough national assessment of the climate change adaptation needs and recommended course of action, that have been presented in the Climate Change National Adaptation Plan (CCNAP). The CCNAP was in turn a product of the IFAD / GEF project Enhancing Resilience of Agriculture Sector in Georgia (ERASIG) that built climate change resilience into IFAD's preceding Agriculture Modernisation, Market Access and Resilience Project (AMMAR) project. The CCNAP has identified a number of climate change related impacts. These are: (i) Localised precipitation is more concentrated and heavier in summer, increasing the torrential regime and hereby increasing the risk of flooding, soil erosion, and reduced soil percolation; also (ii) Reduced precipitation in the summer months for 3 regions in the programme area and increased evaporation caused by higher temperatures will likely have negative impacts on water availability leading to longer drought events in the future.
- 190. The DiMMA programme aims at rural economic development and poverty reduction by contributing to the modernization and emergence of a competitive diversified resilient and sustainable dairy industry. One of the main pillars of the strategy relies on DIMMAdapt support for the climate-smart intensification and modernization of dairy production through a better management of the natural resources and of their livestock. One of the outputs of DiMMA will be to promote artificial insemination for the gradual interbreeding with local breeds to develop a herd that is more productive and better adapted to the changing climatic conditions. Emphasis needs to be made that this will be a slow and gradual improvement process as existing heads die or are slaughtered over time not one of additional cows. Georgian authorities have explicitly rejected the introduction of high-yielding foreign landraces. The aim is for a reduction of cattle numbers and GHG emissions through a combination of

retirement of old non-commercial farms; increased productivity through better breeds and improved nutrition leading to fewer cows for the same output and more work per cow.

- 191. **GHG risk.** The project is designed to be, on the whole, a net carbon sink, and many measures have been taken to further reduce the GHG emission of cattle. These include improved feeding throughout the year with minimal usage of herbicides and chemical fertilisers and the use of manure as compost. Research shows<sup>31,32,33,34</sup> that subsistence farming has a low productivity mainly due to low feed quality, with low protein and energy intakes particularly during drier periods that also leads to higher GHG emissions. Feed quality and production efficiency are major factors contributing to GHG emissions and climate-smart production systems reduce the GHG emissions (methane mainly, but also CO<sub>2</sub> and N<sub>2</sub>O) per kg of milk and meat. There is however a minor risk that as an indirect result of improved pastoral resources, and through DiMMA, access to Artificial Insemination and improved access to processing and market infrastructure, cattle numbers and associated GHG emissions may inadvertently increase. Management measures have been integrated both in DiMMAdapt as well as DiMMA to directly mitigate this risk and guarantee that the project will constitute a carbon sink and will not result in GHG increases.
- 192. Cattle registry. DiMMA and DiMMAdapt have integrated a project-level cattle registry system into the activities related to cattle replacement through Artificial Insemination (AI) and pasture improvements grants. The way it will work is that grants under DiMMA will be administered by the Agriculture Projects Management Agency (APMA). The APMA is an arm of the Ministry of Environmental Protection and Agriculture (MEPA) that supports investments in agricultural projects with cheap credit programmes for agricultural loans in partnership with 13 commercial banks. Under DiMMA agricultural sector projects approved by these banks at the nominal interest rate of 13-15% are eligible for 11% government subsidy through APMA, thus reducing the net interest rate for the borrower to 2-3%. The APMA will monitor cattle numbers through the pasture improvement grants; it will also manage the Dairy Value Chain Development Facility (DVCF) of the programme that will meet 60 to 80 percent of the investment costs for a number of dairy activities under DiMMA, including Al. Smallholders who want to apply for the Al programme will therefore benefit from 2-3 percent interest rates and in return they will need to declare the number of cows they own. The APMA will monitor pasture herd numbers and will record any eventual increases and report to the PMU on a quarterly basis. PUAs found to have increased cattle numbers will be required to demonstrate offsetting has taken place through the PMP equivalent to the level of GHG emitted. The continuation of the grant cycle will be dependent on this evidence.
- 193. DiMMA is further supported by the Food and Safety Agency (FSA) which is also under MEPA and is responsible for registering and labelling of livestock. It will be the role of the FSA to register as well as carry out verifications of the declared cattle numbers. The FSA will also report to the PMU on a quarterly basis. The PMU will be able to ensure both the numbers reported by the APMA as well as the FSA correlate. It will be the responsibility of the DiMMAdapt Climate Change Specialist to report any cattle increases both in the biannual progress reports as well as in the annual Project Performance and Reporting (PPR) to the Adaptation Fund together with the proposed management response.
- 194. **GHG offsetting.** The targeted mountainous regions have been identified in the nationwide climate change assessment led by IFAD under the AMMAR project as being the most vulnerable pastures in Georgia. One of the main objectives of DiMMAdapt is the sustainable rehabilitation of 9,500 ha of these vulnerable pastures through smallholder capacity building in developing community Pasture Management Plans (PMP) that will ensure sustainability through ownership. While providing for sustainable livelihoods in the form of feed for cattle, the rehabilitation of these pastures will also provide a significant sustainable carbon storage mechanism. DiMMAdapt will benefit from two successful projects both supported by GEF that will ensure the project will be based on best practices. The first is AMMAR that is implemented by the same PMU that will implement DiMMA and DiMMAdapt and, as can be seen in Annex 3, is successfully protecting vulnerable pastures with windbreaks and the planting of 40,000 indigenous trees.

<sup>32</sup> Gaitán L, Läderach P, Graefe S, Rao I, van der Hoek R (2016) Climate-Smart Livestock Systems: An Assessment of Carbon Stocks and GHG Emissions in Nicaragua. PLOS ONE 11(12)

<sup>&</sup>lt;sup>31</sup> FAO (2013) Tackling climate change through livestock.

<sup>&</sup>lt;sup>33</sup> Dr. Jan Dijkstra (2015) Large impact of grass quality on methane emission. Wageningen University.

<sup>&</sup>lt;sup>34</sup> T.V. Vellinga and I.E. Hoving. Maize silage for dairy cows: mitigation of methane emissions can be offset by land use change. April 2011, Volume 89, Issue 3, pp 413–426

- 195. The second project DiMMAdapt will benefit from is the IFAD/GEF Community-Based Integrated Natural Resources Management Project (CBINReMP) in Ethopia. The CBINReMP is similar to DiMMA and DiMMAdapt in as much as CBINReMP also developed community-based management plans but for the degraded Ethiopian rangelands. Carbon sequestration was also a key outcome of the GEF component and this was achieved through a partnership IFAD set up with the Colorado State University and their 'stock exchanges and GHG emissions measure, monitor and model software programme' to calculate GHG sequestration. The lessons that DiMMAdapt can learn from CBINReMP is that gathering baseline satellite imagery is very important. Therefore, DiMMAdapt will develop GIS pasture mapping as detailed under output 1.1.1 and this will be enhanced with the acquisition of satellite images of the project areas, once defined through community-based consultation processes.
- 196. DiMMAdapt will contract the Colorado State University, or a similarly experienced organisation. They will once a year report the level of GHG sequestration as a result of the pasture rehabilitation programme but also the net GHG emissions as a result of any cattle increases (if any). Until the PMPs have been developed, it is not yet known precisely how many ha of grasslands will be rehabilitated or how many trees planted as windbreaks or as measures against erosion in highly degraded pasture lands, neither will it be known how many other leguminous plants will be planted to stabilise erosion gullies etc. The proposal has however in annex 5, conducted an estimate of the expected GHG balance using the Ex-Ante Carbon-balance Tool (EX-ACT) developed by FAO (using IPCC default values (Tier 1) and/or region-specific coefficients (Tier 2)).35 This tool enables the inputting of inter alia livestock numbers as a result of project activity as well as rehabilitation of degraded lands. The proposal presents two scenarios: 1) the rehabilitation of 9030 ha of grasslands and 470 ha of forests from degraded lands; and 2) the same as scenario one but with an additional 1000 cattle fed with improved pasture feed. In scenario one the project hypothetically would offset 130,264 tCO2eq per year and - 521,685 tCO2eq overall. Under the second scenario a hypothetical increase of 1,000 cows fed with improved pasture feed would contribute 1,482 tCO2eq per year and 5,927 tCO2eq overall leaving a net negative 128,782 tCO2eq per year and -515,130 tCO2eq overall. In practical terms it would require the rehabilitation of degraded lands with 47 ha of trees or 100 ha of grasslands to offset an increase of 1,000 cattle. The project is demonstrably set on a clear carbon negative trajectory, nevertheless, measures have been integrated into both DiMMA and DiMMAdapt to ensure management and monitoring processes are in place to offset any unexpected increases in cattle numbers.
- 197. **Monitoring and reporting.** The climate change focal point will work in close collaboration with the DiMMA M&E officer to ensure that the M&E framework correctly records the data received both from the cattle numbers but also the net GHG emission calculations conducted by the specialist institution. The regular reporting both biannually for the progress reports, as well as annually in the PPR to the AF will report on the net GHG levels and in the unlikely event that cattle numbers and their respective net GHG emissions may increase, the planned course of action to be taken as part of the PMP designed by the PUA to offset them.

#### Principle 12: Pollution Prevention and Resource Efficiency.

- 198. It is not expected that the project will pose any significant pollution risks and no further assessments will be required. As stated under Principle 11, the project will not be a net emitter of GHG's additionally it will bring environmental benefits in sustainable resource management for example in addressing the overgrazing pressures by supporting the training of PUA's in pasture assessment and management. These will include vulnerability assessments, livestock inventories, pasture assessment maps, annual pasture use plans and maps, pasture improvement plans and infrastructure improvement plans.
- 199. The project will further promote initiatives to reduce the pressure stressors weighing on the pastures. It will achieve this through a dual approach of piloting economic incentives to encourage the market-vulnerable smallholders not to depend on the pasture eco-services. The pilots will include beekeeping, mushroom growing, greenhouses, and orchards, and by introducing fodder conservation and diversification pilots. Secondly the project will also improve the productivity of the pastures, thereby reducing the overgrazing pressures.
- 200. DiMMAdapt will also reduce soil erosion and the risk of flooding and mudslides. This will be achieved through cost-effective and no regret nature based measures. The PUAs will be equipped with the

<sup>35</sup> http://www.fao.org/tc/exact/carbon-balance-tool-ex-act/en/

tools to assess, monitor and implement PMPs that will include the planting of indigenous bushes and trees to protect against soil erosion and function as barriers against storms and high winds. River floodwaters will be managed through the restoration of riverine vegetation as barriers against floods, to reinforce river banks and function as sources of fodder. Energy efficient technologies will also be introduced through solar powered milk pre-cooling heat exchanger pilots to increase the quality of the milk produce while offsetting reductions in production. The project will further promote resource efficiency through the introduction of manure composting, this will promote the reuse of a resource that was observed during the design missions as going to waste and polluting soils and nearby water sources.

#### Principle 13: Public Health.

- 201. The project will not have negative impacts on public health.
- 202. The WHO<sup>36</sup> explains that many factors combine together to affect the health of individuals and communities. Whether people are healthy or not, is determined by their circumstances and environment. To a large extent, factors such as where people live, the state of their environment, genetics, income and education levels, and our relationships with friends and family all have considerable impacts on health, whereas the more commonly considered factors such as access and use of health care services often have less of an impact. The main overarching determinants of health are:
  - The social and economic environment,
  - The physical environment, and
  - The person's individual characteristics and behaviours
- 203. The project will improve all the determinants of health presented in the screening table below and as listed by the WHO. DiMMAdapt will have a positive contribution to public health as healthier, more resilient pasture ecosystems have positive impacts on health, by supporting livelihoods and local economies, improved diets, food security and reduced vulnerability to climate shocks.

Table 17 Public health screening

Determinants of health	Health Risks	Mitigation Measures	Impact on Health
Income and social status	Lower income and social status are linked to worse health.	The project will further target the landless rural poor and support 620 non-commercial rural households with 250 pilot complementary, non-competitive, non-extractive livelihood projects. It will prioritise women and youth to encourage and nurture new micro-enterprises to develop new additional sources of income and become producers of alternative commodities	Positive.
Education	Low education levels are linked with poor health, more stress and lower self-confidence.	The project will have a broad capacity building programme. PUAs will be trained in pasture assessment and mapping and management, forage production and conservation that will give them the knowledge to better manage their environment and their livelihoods.	Positive.
Physical environment	Employment and working conditions – people out of employment are less healthy.	Activities under project will create employment enabling marginalized and vulnerable groups including unemployed youth and women to raise their income	Positive.

<sup>36</sup> https://www.who.int/hia/evidence/doh/en/

		hereby improving their health.	
Social support networks	Greater support from families, friends and communities is linked to better health	The project will develop Pasture User Associations that will develop a sense of community as people work together to achieve a common objective that has mutual benefits for all participants. This will give a sense of improved community participation and support and lead to improved health as a result of an improved environment and livelihoods.	Positive.
Health services	Access and use of services that prevent and treat disease influences health	Through improved livelihoods and employment, the beneficiaries will have improved access to healthcare that will be beneficial for their health.	Positive.
Land use	Changes in land use, soil quality, choice of crop have impact on health	. Positive changes in land use and soil quality will be achieved through pasture assessment maps; vulnerability assessments; annual pasture use plans; and pasture improvement plans. This will directly result in the rehabilitation of 9,500ha of degraded pastures.	Positive.
Unsustainable farming	Unsustainable farming including chemical and energy use, biodiversity, organic production methods, and diversity of foods produced	The PMPs developed by the PUA will be sustainable agriculture and provide an alternative to the mass-industrialisation of the sector as a result of the EU Deep and Comprehensive Free Trade Area (DCFTA).  It will promote fencing, improved vegetative cover, improved fodder management and introduction of resilient plant species, including highly resilient and	Positive.
		diverse native plant species tolerant to drought; water management measures for both water conservation and restoration of water points, but also the DRR of flooding events through increased vegetative cover and better river management against flooding.	

Source: https://www.who.int/hia/evidence/doh/en/

#### Principle 14: Physical and Cultural Heritage.

- 206. Georgia ratified the convention Concerning the Protection of World Cultural and Natural Heritage on 4 November 1992. The national and regulatory framework for the recognition and protection of physical and cultural heritage include the Law on Preservation of Cultural Heritage (1999); Law on Export and Import of Cultural Property (2001); and the Law on Cultural Heritage (2007). On a national scale Georgia has three sites recognised on the World Heritage list these are: the Gelati Monastery, the Historical Monuments of Mkskheta, and the mountain landscapes of Upper Svaneti. Pasture rehabilitation will help ensure the protection of the natural mountain landscapes of the Svaneti region against erosion and environmental degradation.
- 207. The project will rehabilitate degraded pastures and will not have any adverse impacts on physical and cultural heritage of the people in the intervention areas identified. A public consultation was conducted in the project areas and the chances of damage to physical assets are determined to be extremely low. Furthermore, through the integration with the DiMMA project, DiMMAdapt will support the cultural

heritage of Sulguni and Imeruli cheese making by supporting the formulation and registration of collective brand, label or denomination of origin for local premium cottage cheese. This will enable small and medium scale processors, especially those in mountainous areas, to differentiate and protect their products.

#### Principle 15: Lands and Soil Conservation.

- 208. Georgia has a wide variety of soil types within a small area and soil erosion, desertification and salinization are growing problems. Water and wind erosion, environmentally degrading agricultural practices and other anthropogenic activities such as uncontrolled logging as well as natural processes has led to the degradation of around 35 percent of farmland. The mountain ranges for example with the predominant grasslands are very rich in species with many endemic to the region, but they are vulnerable to overgrazing that is the primary cause of degradation followed by Climate Change.
- 209. Some of the main objectives of the DiMMAdapt project include the promotion of soil conservation and the avoidance of degradation of pasture lands. The activities the project will undertake to directly reduce soil degradation and promote soil conservation include:
  - a) Carrying out demonstrations targeted at the Pasture User Associations (PUA's) on collective pasture management approaches and methodologies for improving grassland productivity.
  - b) Increasing awareness of climate change.
  - c) Training and providing technical backstopping to the PUAs in the designing of the Pasture Management Plans. Areas will include: the designing of community-based pasture assessment maps; vulnerability assessments; annual pasture use plans; pasture improvement plans; forage production and conservation; water management measures for pasture resilience; the restoration of degraded pastures; and restoration of riverine vegetation, generating threat analyses, designing an adaptation strategy with related adaptation activities, a management plan, fees and revenue generation.
  - d) Restoring of degraded pastures including forests through: rotation / fencing; improved vegetative cover and fodder yield through the interspersing of fodder with highly diverse native plant species such as grasses, leguminous plants and small bushes that are highly tolerant to extended summer droughts.
  - e) Introducing water management measures to improve water soil retention; drainage; water spring restoration; and protection and shade through reforestation in water points.
  - f) Measures to mitigate against the increased prevalence of torrential rain leading to soil erosion, mudslides and floods. These activities will include the plantation of bushes and trees, that will protect against soil erosion and function as barriers against storms and high winds, while also serving as a possible source of by-products such as fruit, berries, fodder and wood.

#### **IV. Environment and Social Management Plan**

- 210. DiMMAdapt is largely an environmentally and socially beneficial project with no negative impacts. The main challenge is ESP 11 due to activities associated with DiMMA (and not DiMMAdapt) which can be easily mitigated and has meant DiMMAdapt is rated as a category 'B'. As per AF reporting requirements, the PMU will submit the PPR tracker that also includes the 15 ESP principles and the risk mitigation measures that have been taken. These will include the identification and exclusion (if any) of protected natural habitats in the project area under ESP 9; of critical biodiversity under ESP 10; and of cultural heritage sites under ESP 14. In response to the AF review comment that the activities of components 1.2 and 2.1 have yet to be selected and that the ESMP does not have adequate provisions for risks identification for concrete activities of these components, the PMU will conduct an environment and social risk screening of the said components. It will report the risk analysis and proposed mitigated measures in the annual PPR, as detailed in the table below.
- 211. The project has also mainstreamed a series of management processes that will mitigate any risk of increases in cattle numbers. The ESMP of the project comprises the GHG monitoring and a response

mechanism that has been described in ESP 11 here above and summarised in the table below. This includes integrating a project-level cattle register that will be monitored and reported on by the Agriculture Projects Management Agency (APMA), the Food and Safety Agency (FSA) and the PMU. The project will partner with a qualified research centre such as the Colorado State University, or a similarly experienced organisation that is able to quantify if any GHG increases have occurred and how to offset them. PUAs found to have increased cattle numbers will be required to demonstrate offsetting has taken place through the PMP equivalent to the level of GHG emitted. The continuation of the grant cycle will be dependent on this evidence. The PMU will regularly monitor and report the cattle numbers and GHG balance to the Adaptation Fund on an annual basis through the PPR with any proposed management measures the PUAs will have to take as necessary. Below is a summary EMSP management plan and reporting requirements.

Table 18 Summary management and reporting plan

ESP	Management Plan and Reporting Requirements
	A) The project will identify:
	i. The presence in or near the project area of natural habitats, and
	ii. The potential of the project to impact directly, indirectly, or cumulatively upon natural habitats.
	B) If such habitats exist and there is a potential of the project to impact the habitat, the project will:
ESP 9 Protection of natural	iii. Describe the location of the critical habitat in relation to the project and why it cannot be avoided, as well as its characteristics and critical value.
habitats	iv. For each affected critical natural habitat, provide an analysis on the nature and the extent of the impact including direct, indirect, cumulative, or secondary impacts; the severity or significance of the impact; and a demonstration that the impact is consistent with management plans and affected area custodians.
	C) Reporting.
	The project will report annually in the PPR supervision report to the Adaptation Fund.
	A) The project will identify:
	<ol> <li>The official national list of threatened flora and fauna species.</li> </ol>
	ii. The presence in or near the project area of critical biodiversity
ESP 10 Conservation	The potential of the project to impact directly, indirectly, or cumulatively upon critical biodiversity.
of Biological Diversity	B) If critical biodiversity exists and there is a potential of the project to impact the habitat, the project will:
	i. Describe the elements of known biological diversity importance in the project area, using any relevant sources of information, such as protection status, status on the IUCN Red List of Threatened Species and other inventories, recognition as a UNESCO Man and the Biosphere Programme reserve <sup>37</sup> , Ramsar site <sup>38</sup> .

\_

<sup>&</sup>lt;sup>37</sup> United Nations Educational, Scientific and Cultural Organization, www.unesco.org/new/en/natural-sciences/environment/ecological-sciences/man-and-biosphere-programme

<sup>&</sup>lt;sup>38</sup> Convention on Wetlands of International Importance, called the Ramsar Convention, www.ramsar.org

ii. Describe why the biological diversity cannot be avoided and what measures will be taken to minimize impacts.

#### C) Reporting.

It is unlikely the project will have any negative impact on protected species. The project will therefore conduct the screening and reporting as soon as the project areas have been determined. In the unlikely event that the project is expected to have a negative impact on biodiversity conservation, the project will develop an ESMP in relation to ESP 10 and monitor and report in the biannual progress reports; annual supervision reports to IFAD as well as the annual PPR to the Adaptation Fund; MTR and final evaluation and impact assessment.

#### A) Cattle Registry

- The APMA will monitor cattle numbers through the pasture improvement grants
- ii. Smallholders who want to apply for the AI programme will therefore benefit from 2-3 percent interest rates will need to declare the number of cows they own.
- iii. Food and Safety Agency responsible for registering and labelling of livestock will register as well as carry out verifications of the declared cattle numbers.

#### **B) Data Collection**

- i. The APMA will monitor pasture herd numbers and will record any eventual increases and report to the PMU on a quarterly basis.
- ii. The FSA will verify and report to the PMU on a quarterly basis

#### ESP 11 Climate Change

iii. The climate change focal point will work in close collaboration with the DiMMA M&E officer to ensure that the M&E framework correctly records the data received both from the cattle numbers and liaises with GHG research institute.

#### C) GHG calculations.

- i. Based on the annual cattle registry data, a reputable international GHG research institute will calculate the GHG emissions and required offsetting needed.
- ii. Based on remote sensing data of project sites, the institute will also calculate the net carbon sink of the project after cattle numbers.

#### D) Reporting

- The project will report both biannually for the progress reports, as well as annually in the PPR to the AF. It will report on:
  - i. Overall cattle numbers and annual increase.
  - ii. The net GHG levels and in the unlikely event that cattle numbers and their respective net GHG emissions may increase,
  - iii. the planned course of action to be taken as part of the PMP designed by the PUA to offset GHG increases.

# ESP 14 Physical and cultural heritage

#### A) The project will identify:

i. The presence in or near the project area of areas of physical and cultural heritage

The potential of the project to impact directly, indirectly, or cumulatively upon areas of physical and cultural heritage.

- B) If such physical and cultural heritage exist and there is a potential of the project to impact upon it, the project will:
  - i. Provide an inventory of the physical and cultural heritage present in the wider project area that enjoys recognition at community, national, or international levels. Describe the cultural heritage, the location and the results of a risk assessment analysing the potential for impacting the cultural heritage; and

Describe the measures to be taken to ensure that cultural heritage is not impacted, and if it is being accessed by communities, how this access will continue.

#### C) Reporting.

It is unlikely the project will have any negative impact on physical and cultural heritage. The project will therefore conduct the screening and reporting as soon as the project areas have been determined. In the unlikely event that the project is expected to have a negative impact on biodiversity conservation, the project will develop an ESMP in relation to ESP 14 and monitor and report in the biannual progress reports; annual supervision reports to IFAD as well as the annual PPR to the Adaptation Fund; MTR and final evaluation and impact assessment.

#### Consultation

- 213. **Design Consultations.** The project design team had a gender specialist that implemented a gender and youth sensitive consultation strategy; the design team's schedule (including a gender specialist) was arranged around communities' needs at times of day they suggested. The project proposal was developed through a gender and youth sensitive participatory approach and the field survey focus groups assisted the development of interventions and the activities were designed based on local community concerns. The team also met and discussed with inter alia a broad selection of women groups (presented in annex 2), international donors and development partners.
- 214. **ESMP consultation.** Project consultations will at all times be gender-sensitive and inclusive of vulnerable and marginalised groups, including as part of any screening and mitigation measures that could be needed for ESP 9,10, 11 and 14. As part of the consultations, PUAs and farmers will be educated on the importance of not increasing cattle numbers and it will be explained to them that the APMA and FSA will be monitoring cattle numbers. In the unlikely event that cattle numbers are found to increase under DiMMA activities, the PMU will be made aware of their responsibility to offset the resulting tCO₂eq as part of their PMPs and will be required to demonstrate offsetting has taken place in said PMP as well as the consequences of not doing so. This will be monitored regularly and reported on, on an annual basis in the PPR.

#### **Grievance Mechanism**

- 215. The proposed project will utilize the existing IFAD's grievance mechanism to allow affected to raise concerns that the proposed project is not complying with its social and environmental policies or commitments. The consultative process with the community and beneficiaries aims to ensure prevention of grievances that might arise from the project activities. However, if at all, there are any grievances, the below redressal mechanism is proposed:
  - Grievance redressal mechanism would be shared with the community during the project inception workshop and subsequent meetings with the beneficiaries
  - As part of the grievance redressal mechanism, the contact details of the project partners Cluster Coordinator/ Project Manager would be made available to stakeholders including project beneficiaries and the community. Contact numbers would be displayed at common or predominant places along—with the project details. This is expected to promote social auditing

of project implementation. The grievance mechanism will be available to the entire project intervention areas. However, the functionality of the mechanism rests with the beneficiaries considering that the project including the grievance mechanism is envisaged to be a bottom up approach.

216. Grievances are aimed to be addressed at the field level by the project team which will be the first level of redressal mechanism. If the grievance is not resolved at the field level, it will be escalated to the PMU and then to IFAD who will be responsible for addressing grievances related to violation of any of the provisions of Environmental and Social Policy of the Adaptation Fund. All grievances received and action taken on them will be put up before the PMU and Steering Committee meetings and will also be included in the progress reports for reporting and monitoring purposes.

#### V. Monitoring and Reporting

- 217. As described in section III D of the proposal, the project will have a comprehensive monitoring and reporting programme that will include quarterly reports, technical reports, annual project reports, the AF PPR tracking, annual IFAD supervision mission reports, a Mid-term Review and a final evaluation and impact assessment.
- 218. The ESMP will involve the following Internal and External Monitoring process:
  - Internal Monitoring Process: The internal monitoring will be undertaken by the PMU. Each of the environment and social parameters deemed a risk (primarily cattle number increases, but also natural protected areas as the project locations are identified) will be monitored along with the implementation of their mitigation measures. They will submit a Compliance and Impact Monitoring Report to the IE every six months and the consolidated report will also be annexed in the Annual Report.
  - External Monitoring Process: An Environment Audit and Social Audit will be carried out in sample villages every year to verify the registration of cattle numbers. The Audit Reports will be shared with the IE and a consolidated statement of these audits will be annexed to the Annual Report of the project.

#### **Implementation Schedule**

219. The implementation schedule of ESMP will be as follows:

Activities			Time		
	PY1	PY2	PY3	PY4	PY5
ESMP of GHG	Q1-4	Q1-4	Q1-4	Q1-4	Q1-2
Monitoring and reporting of ESMP	<mark>Q1-4</mark>	<mark>Q1-4</mark>	<mark>Q1-4</mark>	<mark>Q1-4</mark>	Q1-2
MTR			Q1		
Environmental and social audit	Q4	Q4	Q4	Q4	
Final Impact assessment					Q2

#### **Cost for ESMP**

220. The preparation and implementation of the ESMP will have costs that have been built into the project budget. The cost implications and their source of funds will be as follows:

ESMP related activity	Source of funding to cover costs
Preparation of PPR reporting	Built-in the Project Execution Cost
GHG balance assessment	Built in the Project Execution Cost

ESMP related activity	Source of funding to cover costs
Mitigation measures	Built into the Project Cost
Monitoring and reporting	Built in the Project Execution Cost
Conduct of Environmental and Social audit	Built in the Project IE Fee.

## 221. The institutional arrangements include the distribution of roles and responsibilities of key players, their responsibilities will be as follows:

Organisation / Designation	Responsibility
(IFAD/PMU) Adaptation Fund Climate Specialist - under the supervision of the PMU Director.	Preparation of PPR and overseeing implementation of ESMP that will record and monitor i) natural habitats and ii) cattle numbers as well as regularly assess the GHG levels.
	Regularly report on cattle numbers, GHG balance and propose mitigation measures.
	Supply the GHG monitoring institution with satellite images and any other information required.
	Conducts the PPR reporting, screening and designing of potential mitigation measures for ESPs 9,10 and 14.
Agriculture Projects Management Agency (APMA)	Will use the grant mechanism to record cattle numbers as well as monitor and report any increases on a quarterly basis.
Food and Safety Agency (FSA)	The FSA is responsible for registering and labelling of livestock. It will register as well as carry out verifications of the declared cattle numbers. The FSA will also report to the PMU on a quarterly basis.
GHG modelling institution	The institution will use specialised carbon modelling software to report once a year on the project's carbon status and make recommendations on corrective action if necessary.

#### Annex 4 IFAD/GEF AMMAR Windbreak Summary

Figure 9 IFAD/GEF AMMAR project results leaflet



### 514 BENEFICIARIES



120 FEMALE **FARMERS** 

**COST SHARE** FROM LOCAL


CIARIES

PLANTED MORE THAN 40 000 TREE-SPECIES SEEDLINGS, OF WHICH 20 000 ARE PROTECTED WITHPHOTODEGRADABLE PLASTIC TUBES

48% - EXPECTED FARMERS/BENEFI-

1,327.80 HA UNDER PROTECTION FROM WIND EROSION

OF PLANTED WINDBREAKS LENGTH OF PLANTED WINDBREAKS AREA



APPLE	RASPBERRIES	EGGPLANT	BARLEY	WALNUTS
PEACH	STRAWBERRY	PEPPER	WHEAT	ALMONT
WILDPLUM		WATERMELON	CORN	
PLUM		MELON	BEAN	
PEAR		TOMATO		
CHERRY		ONION		
CORNELIAN CHERRY		GARLIC		
RED CHERRY		CARROT		





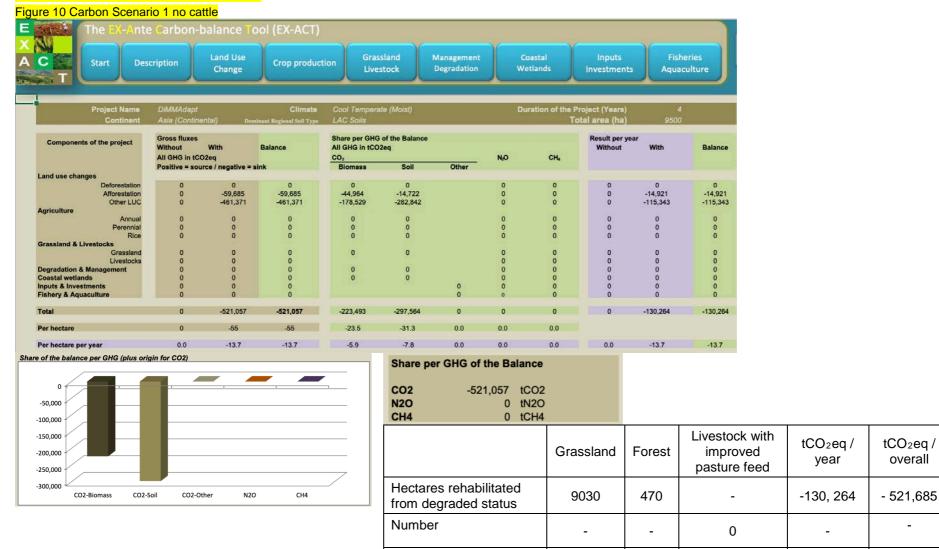




The Agriculture Modernization, Market Access and Resilience Project (AMMAR)

The Regional Environmental Centre for the Caucasus

#### **Annex 5 EX-ACT Carbon Models**

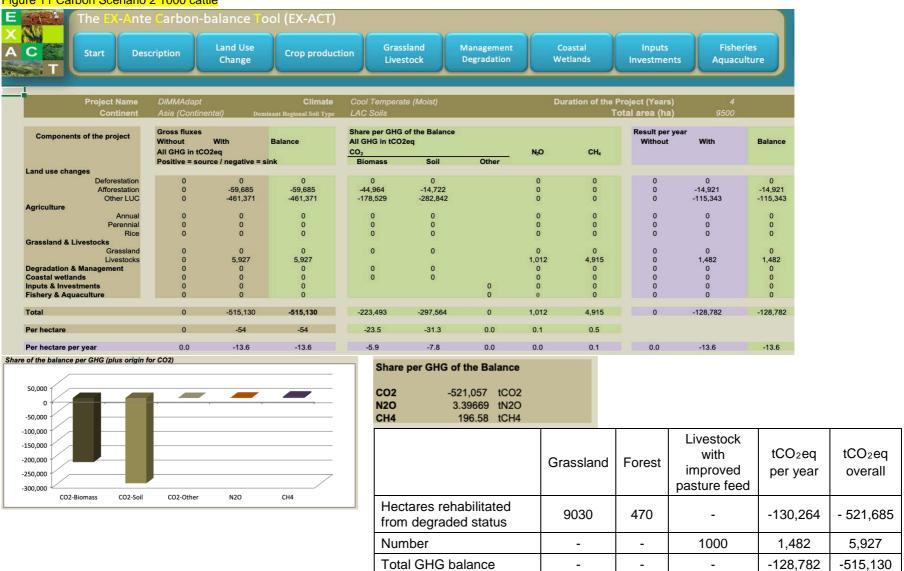


- 521,685

-130, 264

Total GHG balance

Figure 11 Carbon Scenario 2 1000 cattle



#### Annex 6 List of Climate Change Risk Management Options<sup>39</sup>

Figure 12 Table showing value chain climate risk management options for project staff.

Value chain	Climate risk issues	Climate risk management opportunities		
interventions/ outcomes	Cilitate risk issues	Climate risk management opportunities		
Input supplies				
Seeds	High-yield varieties may perform poorly under higher temperatures, humidity, salinity; certain hybrid seed varieties degrade soils over the long term	Provide access to specific climate- adapted varieties where available (e.g. heat-tolerant, submergence- tolerant); maintain diversity through seed banks, including wild relatives (CGIAR, 2013); test different seeds under different conditions		
Fertilizers	Generally positive in low-input systems, but may increase inter- annual variability in yields; trade- offs with emissions	Integrate fertilizer advice and supply with wider soil management (FAO, 2013, Module 4); precision farming		
Animal feed and breeds	Feed quality helps emissions reductions, but larger better-fed animals may be more exposed to climate-related water stress	Evaluate heat tolerance, housing and feed requirements of proposed livestock (FAO, 2013, Module 8)		
Pest management	Possible increases in pests and diseases for crops (e.g. maize stem borer, tomato flies, cassava mealy bug) and livestock (e.g. cattle ticks)	Promote integrated pest management (e.g. push-pull methods [Minja 2006]); develop monitoring, knowledge and applied research systems for pests and diseases of crops, livestock and fisheries		
Information services	Advance climate information enables better decisions about the timing of planting, input application and harvesting, and the choice of varieties, labour inputs and planting or grazing locations	Enable provision of seasonal and near- term forecasts in formats usable and accessible by farmers (Tall, 2013); strengthen early warning systems; invest in country-level capacity in scaled down climate impact modelling (WCRP, 2013; CCAFS, 2013) and scenario planning		
Financial services	Lack of upfront capital may be a major drawback for farmers to adopt climate-resilient practices	Investigate financial channels to reduce risks associated with innovation (e.g. microfinance, small grants programmes, index-based weather insurance (WFP and IFAD, 2011)		
Tools and Equipment	Possible damage of tools and equipment (e.g. water tanks, irrigation canals, pumps, generators, vehicles, seed storage) from extreme weather events	Substitute low-cost high-efficiency systems wherever possible (e.g. rainwater harvesting plus surface water irrigation); provide access to early warning systems; introduce protective features to the siting and storage of seeds, tools, vehicles, fuels and energy infrastructure		
Agricultural Production				

\_

 $<sup>^{\</sup>rm 39}$  IFAD (2015) How to note: Climate chance risk assessments in value chain projects.

Value chain interventions/ outcomes	Climate risk issues	Climate risk management opportunities
Soil management	Rising temperatures, greater soil moisture evaporation and more destructive interplay between dry spells and intensive rainfall events increase soil erosion and reduce soil organic content	Introduce measures to counter soil erosion (e.g. terracing, contour bunds, drainage, agroforestry, perennial crops); increase soil carbon and improve the management of soil organic matter; rehabilitate degraded lands (FAO, 2013, Module 4)
Water management	Greater crop evapotranspiration; loss of soil water; changes in amount and timing of rainfall; more variable river run-off; reduced groundwater recharge; changes in sea level; salinity intrusions into soil and groundwater	Adopt water conservation and efficiency measures such as water harvesting, efficient irrigation infrastructure, check dams, flood management and drainage; support riparian habitat restoration; undertake hydrological and salinity monitoring; introduce water allocation systems (FAO, 2013, Module 3)
On-farm energy	Mechanization using fossil fuels causes emissions increases; use of fuelwood can cause deforestation and erosion	Undertake trade-offs analysis (FAO, 2011; FAO, 2013, Module 5); introduce renewable energy sources (e.g. solar energy for heating, cooling, drying and pumping, small wind turbines, biogas digesters)
Diversification	Monoculture crops are more prone to catastrophic losses from climate extremes than diversified systems	Investigate potential for sustainable intensification and diversified cropping systems through crop rotations (e.g. staple/horticulture), intercropping, agroforestry, mixed crop/livestock systems (FAO, 2013, Module 6)
Livestock	Declining pasture productivity; increasing livestock mortality from heat stress; loss of productive pasture from erosion; damage to livestock infrastructure; declining fodder quality	Introduce mixed crop/livestock farming systems; support pasture restoration; diversify livestock breeds; improve rangeland management; make livestock infrastructure more climate resilient; increase production efficiency (FAO, 2013, Module 8)
Production infrastructure	Value chain-related production facilities in certain locations (including fields, greenhouses, livestock facilities) face greater exposure to floods, wildfires, high wind speeds	Include physical risk management structures at farm- level (e.g. windbreaks, flood control dykes, firebreaks); retrofit or relocate sensitive infrastructure; create buffer zones (e.g. wetlands, greenbelts, flood recession schemes)
Landscape-level management	Positive value chain outcomes (e.g. higher incomes) may incentivize greater land clearance and unsustainable water use, affecting local microclimate and hydrology and compounding climate hazards	Undertake participatory mapping and land-use planning; remote sensing-based landscape monitoring; exploit all available incentives (financial, regulatory, etc.) for sustainable environmental management in the project area (FAO, 2013, Module 9)
Skills base of farmers and local institutions	Local knowledge and capacity is central to managing production under conditions of rapid change	Invest in local capacity for planning, monitoring, decision-making and financial management; transfer control to local institutions; provide training on climate issues and support to farmer-based research and knowledge systems; include smallholders in policy dialogue and scenario-building exercises

#### Annex 7 Gender Sensitive Design Checklist.

Table 19 Gender-sensitive design and implementation checklist

Table 19 Gender-sensitive design and implementation checklist			
		DiMMAdapt Design	
1.	The project proposal contains – and project implementation is based on - gender-disaggregated poverty data and an analysis of gender differences in the activities or sectors concerned, as well as an analysis of each project activity from the gender perspective to address any unintentional barriers to women's participation.	The design is based on an analysis of gender issues in the sectors concerned, and on gender- disaggregated poverty data available at the time (from government, development agencies, and research institutions).  The project design team had a gender specialist that implemented a gender and youth sensitive participatory approach and the field survey focus groups assisted the development of interventions and the activities were designed based on local community concerns.	
2.	The project proposal articulates  or the project implements of actions with aim to expand women's economic empowerment through access to and control over productive and household assets.	The project aims to increase women's incomes, enhance their decision-making and empowerment. Women's inclusion will involve at least 30% quota. This will include women managed businesses out of the total number of: (i) seed capital investments directed to the adoption of improved dairy production systems by target households and adoption of alternative livelihood activities by youth; (ii) jobs created by the small enterprises in the programme area; and (iii) PUA members in PUAs selected for grant financing for improving pastures. The project aims to empower vulnerable women, youth through gender equality awareness raising and improved livelihoods.	
3	The project proposal includes one paragraph in the targeting section that explains what the project will deliver from a gender perspective.	Such a paragraph is included under the targeting strategy section detailing that there is a 30 % quota. Also that the project aims to increase women's incomes and enhance their decision-making and empowerment; that the quota will be mainstreamed throughout the activities for: (i) the adoption of alternative livelihood activities by youth; and (ii) PUA members in PUAs selected for grant financing for improving pastures.	
4	The project proposal describes the key elements for operationalizing the gender strategy, with respect to the relevant project components.	Component 1 details how youth and women will be granted representation or voice in decision making on allocation of pasture use rights. The quota for women participation and strengthening of their voice and awareness has been mainstreamed throughout. Capacity building will also focus on raising gender awareness among male and female counterparts.	
5	The design document describes - and the project implements - operational measures to ensure gender- equitable participation in, and benefit from, project activities. These will generally include:		
	5.1 Allocating adequate human and financial resources to implement the gender strategy	The IFAD project DiMMA will have a dedicated Gender Focal Point that will ensure the gender strategy for both DiMMA and DiMMAdapt are correctly executed. The responsibilities for gender mainstreaming are cross-cutting and the Gender Focal Point will have the support of the M&E officer in ensuring that all the Gender-disaggregated data is being correctly collected, as well as the project director who will provide oversight and direction in relation to the implementation of the gender strategy.	

	5.2 Ensuring and supporting women's active participation in project-related activities, decision- making bodies and committees, including setting specific targets for participation  5.3 Ensuring that project/programme management arrangements (composition of the project management unit/programme coordination unit, project terms of reference for staff and implementing partners, etc.)	The project will ensure that a minimum target of 30% of beneficiaries will be women throughout all activities. Women will also be supported in decision making positions as well as having a representation or voice in decision making on allocation of pasture use rights.  A gender focus will be integrated into all Terms of References related to this project. This will be extended beyond the recruitment of the PMU staff to include all people being contracted by the project as well as the Pasture User Associations, where equality awareness will be promoted and women will be supported into decision-making positions.
	reflect attention to gender equality and women's empowerment concerns  5.4 Ensuring direct project/programme outreach to	The project outreach will comprise of 30 percent of women to better ensure female representation and participation. The
	women (for example through appropriate numbers and qualification of field staff), especially where women's mobility is limited	facilitators will also meet the project gender quota as this will ensure that the women's perspective is adequately upheld and promoted and that women beneficiaries do not feel excluded.
	5.5 Identifying opportunities to support strategic partnerships with government and others development organizations for networking and policy dialogue	The results, lessons learned, best practices generated from DiMMAdapt and the importance of gender equality and mainstreaming, will have an enhanced impact as they will contribute directly to the DiMMA national dairy policy dialogue forum through the Ministry of Agriculture (MoA). This will bring together representatives of Government, producers, Georgian Farmers' Association; national level service providers; processors, research institutions; NGOs and donors - and the costs of which will be supported by DiMMA. The forum will promote an innovative nationwide dialogue for better regulation of pastures and rangeland ecosystems but also crucially, for the development of a Climate Change Adaptation strategy for the livestock sector — if accepted by the government, policy topics will include climate change adaptation/mitigation, gender awareness raising, disaster risk reduction and environmental sustainability.
6	The project's logical framework, M&E, MIS and learning systems specify in design – and project M&E unit collects, analyses and interprets sex- and agedisaggregated performance and impact data, including specific indicators on gender equality and women's empowerment.	The logical framework has gender disaggregated targets. The project Management Information System (MIS) and M&E framework will collect sex- and age-disaggregated performance data. This will be analysed and interpreted and reviewed during the Mid-Term review.